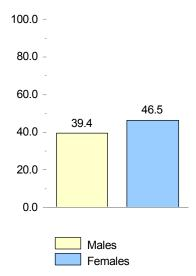
Breakout by Sex [Weighted]

	Males	Females		
Benchmark	Score	Score	Difference	
Active and Collaborative Learning	39.4	46.5	-7.1	
Student Effort	40.2	45.2	-5.0	
Academic Challenge	45.5	49.8	-4.3	
Student-Faculty Interaction	44.7	47.0	-2.3	
Support for Learners	51.9	51.2	0.7	

Breakout by Sex [Weighted] Active and Collaborative Learning (ACTCOLL)



Breakout by Sex [Weighted]

Active and Collaborative Learning (ACTCOLL)

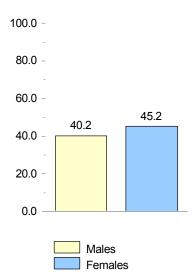
				ales					
ltem	Variable	Mean	Mean	Effect Size**					
Item 4: In your experiences at this college during the current school year, about how often have you done each of the following?									
1 = Never, 2 = Sometimes, 3 = Often, 4 = Very often			_						
4a. Asked questions in class or contributed to class discussions [ACTCOLL]	CLQUEST	3.00	3.06						
4b. Made a class presentation [ACTCOLL]	CLPRESEN	1.84	2.14	-0.30**					
4f. Worked with other students on projects during class [ACTCOLL]	CLASSGRP	2.13	2.30						
4g. Worked with classmates outside of class to prepare class assignments [ACTCOLL]	OCCGRP	1.53	1.72						
4h. Tutored or taught other students (paid or voluntary) [ACTCOLL]	TUTOR	1.25	1.28						
4i. Participated in a community-based project as a part of a regular course [ACTCOLL]	COMMPROJ	1.34	1.24						
4r. Discussed ideas from your readings or classes with others outside of class (students, family members, co-workers, etc.) [ACTCOLL]	OOCIDEAS	2.27	2.58	-0.31**					

Breakout by Sex [Weighted]

Active and Collaborative Learning (ACTCOLL)

	Item		Ма	lles Femal		ales
Item	Variable	Responses	Count	Percent	Count	Percent
Item 4: In your experiences at this college d	uring the current	school year, about how often have you done ea	ach of the fo	llowing?		
4a. Asked questions in class or contributed to class discussions [ACTCOLL]	CLQUEST	Never	9	2.7	9	2.7
		Sometimes	87	26.7	87	26.0
		Often	124	38.3	112	33.6
		Very often	105	32.3	126	37.7
		Total	324	100.0	334	100.0
4b. Made a class presentation [ACTCOLL]	CLPRESEN	Never	157	48.5	98	29.4
		Sometimes	93	28.7	118	35.4
		Often	41	12.6	89	26.8
		Very often	33	10.2	28	8.4
		Total	324	100.0	332	100.0
4f. Worked with other students on projects during class [ACTCOLL]	CLASSGRP	Never	104	32.0	46	13.9
		Sometimes	113	34.9	169	51.5
		Often	68	21.1	83	25.1
		Very often	39	12.0	31	9.5
		Total	324	100.0	329	100.0
4g. Worked with classmates outside of class to prepare class assignments [ACTCOLL]	OCCGRP	Never	198	61.3	161	49.4
		Sometimes	84	26.1	111	34.1
		Often	33	10.3	39	12.1
		Very often	7	2.2	15	4.5
		Total	323	100.0	325	100.0
4h. Tutored or taught other students (paid or voluntary) [ACTCOLL]	TUTOR	Never	253	78.4	258	79.1
		Sometimes	62	19.3	2.7 9 26.7 87 38.3 112 32.3 126 32.3 126 100.0 334 48.5 98 28.7 118 12.6 898 12.7 28.7 10.2 28.7 10.2 28.8 10.2 28.8 10.2 28.8 10.2 28.8 32.0 46.9 34.9 169.9 21.1 83.1 12.0 31.161 10.1 3.29 61.3 161.1 10.3 3.99 2.2 15.1 100.0 325.1 10.3 3.91 11.5 13.3 19.3 51 10.2 326.1 11.5 3.266 15.1 50 15.1 50 10.2 328 25.1 <t< td=""><td>15.5</td></t<>	15.5
		Often	5	1.5		4.0
		Very often	3	0.8		1.4
		Total	323	100.0	326	100.0
4i. Participated in a community-based project as a part of a regular course		Never	247	76.3	266	81.0
[ACTCOLL]		Sometimes	49	15.1	50	15.2
		Often	22	6.9	10	3.1
		Very often	6	1.7	2	0.7
		Total	324	100.0	328	100.0
4r. Discussed ideas from your readings or classes with others outside of class	OOCIDEAS	Never	81	25.1	48	14.7
(students, family members, co-workers, etc.) [ACTCOLL]		Sometimes	125	38.6	112	33.9
		Often	66	20.5	100	30.4
		Very often	51	15.8	69	21.0
		Total	324	100.0	329	100.0

> Breakout by Sex [Weighted] Student Effort (STUEFF)



Breakout by Sex [Weighted]

Student Effort (STUEFF)

		Males	nales							
Item	Variable	Mean	Mean	Effect Size**						
Item 4: In your experiences at this college during the current school year, about how often have you done each of the following?										
1 = Never, 2 = Sometimes, 3 = Often, 4 = Very often										
4c. Prepared two or more drafts of a paper or assignment before turning it in [STUEFF]	REWROPAP	2.14	2.44	-0.29**						
4d. Worked on a paper or project that required integrating ideas or information from various sources [STUEFF]	INTEGRAT	2.46	2.64							
4e. Came to class without completing readings or assignments [STUEFF]	CLUNPREP	1.67	1.66							
Item 6: During the current school year, about how much reading and writing have you done	e at this college?									
1 = None, 2 = Between 1 and 4, 3 = Between 5 and 10, 4 = Between 11 and 20, 5 = More	than 20									
6b. Number of books read on your own (not assigned) for personal enjoyment or academic enrichment [STUEFF]	READOWN	1.74	2.00							
Item 10: About how many hours do you spend in a typical 7-day week doing each of the fol	lowing?									
0 = None, 1 = 1-5 hours, 2 = 6-10 hours, 3 = 11-20 hours, 4 = 21-30 hours, 5 = More than	30 hours									
10a. Preparing for class (studying, reading, writing, rehearsing, doing homework, or other activites related to your program) [STUEFF]	ACADPR01	1.77	1.97							
Item 13.1: How often do you use the following services at this college?										
1 = Rarely/Never, 2 = Sometimes, 3 = Often (Don't know/N.A. category not included in me	ans calculations)									
13.1d. Peer or other tutoring [STUEFF]	USETUTOR	1.43	1.41							
13.1e. Skill labs (writing, math, etc.) [STUEFF]	USELAB	1.71	1.72							
13.1h. Computer lab [STUEFF]	USECOMLB	1.81	1.80							

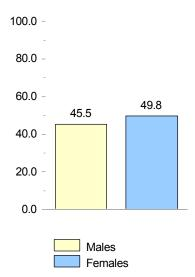
Breakout by Sex [Weighted] Student Effort (STUEFF)

Males Item Females Variable Count Percent Count Percent Item Responses Item 4: In your experiences at this college during the current school year, about how often have you done each of the following? 4c. Prepared two or more drafts of a paper REWROPA 109 33.7 75 22.6 Never or assignment before turning it in [STUEFF] F Sometimes 94 29.0 94 28.4 31.8 Often 87 26.9 106 Very often 34 10.4 57 17.2 Total 322 100.0 332 100.0 4d. Worked on a paper or project that INTEGRAT Never 65 20.2 48 14.4 required integrating ideas or information from various sources [STUEFF] Sometimes 101 31.3 94 28.2 Often 99 30.6 122 36.4 Very often 58 18.0 70 21.0 Total 324 100.0 334 100.0 4e. Came to class without completing readings or assignments [STUEFF] CLUNPREP Never 132 41.4 150 45.6 Sometimes 45.1 163 50.9 148 Often 22 6.9 23 7.0 Very often 2 07 8 23 Total 319 100.0 328 100.0 Item 6: During the current school year, about how much reading and writing have you done at this college? READOWN 6b. Number of books read on your own (not 41.0 None 158 49.3 135 assigned) for personal enjoyment or academic enrichment [STUEFF] 115 35.3 1 to 4 36.0 116 5 to 10 26 8.3 41 12.6 11 to 20 17 14 44 53 More than 20 6 19 2.0 5.8 Total 320 100.0 329 100.0 Item 10: About how many hours do you spend in a typical 7-day week doing each of the following? 10a. Preparing for class (studying, reading, ACADPR01 None 10 3.0 1 0.2 writing, rehearsing, doing homework, or other activites related to your program) 1-5 hours 150 47.2 128 38.9 **ISTUEFF1** 6-10 hours 89 28.0 112 34.0 11-20 hours 53 16.7 62 18.8 21-30 hours 7 2.3 20 6.2 More than 30 hours 9 2.9 6 1.8 Total 319 100.0 329 100.0 Item 13.1: How often do you use the following services at this college? 13.1d. Peer or other tutoring [STUEFF] USETUTOR Don't know/N.A. 111 35.0 59 18.2 Rarely/Never 143 45.0 179 55.5 Sometimes 120 60 18 7 38 25 7.5 Often 8.0 24 Total 317 100.0 323 100.0

Breakout by Sex [Weighted] Student Effort (STUEFF)

	Item		Males		Fem	ales
ltem	Variable	Responses	Count	Percent	Count	Percent
Item 13.1: How often do you use the followin	g services at this	s college?	·			
13.1e. Skill labs (writing, math, etc.)	USELAB	Don't know/N.A.	91	28.4	73	22.8
[STUEFF]		Rarely/Never	110	34.4	131	40.6
		Sometimes	76	23.5	56	17.5
		Often	44	13.7	62	19.1
		Total	321	100.0	322	100.0
13.1h. Computer lab [STUEFF]	USECOMLB	Don't know/N.A.	83	27.2	65	20.2
		Rarely/Never	96	31.3	121	37.5
		Sometimes	74	24.1	67	20.9
		Often	53	17.4	69	21.5
		Total	307	100.0	322	100.0

> Breakout by Sex [Weighted] Academic Challenge (ACCHALL)



Breakout by Sex [Weighted]

Academic Challenge (ACCHALL)

		Males	Fe	males
ltem	Variable	Mean	Mean	Effect Size**
Item 4: In your experiences at this college during the current school year, about how ofter	n have you done eac	h of the following?		
1 = Never, 2 = Sometimes, 3 = Often, 4 = Very often				
4p. Worked harder than you thought you could to meet an instructor's standards or expectations [ACCHALL]	WORKHARD	2.51	2.67	
Item 5: During the current school year, how much has your coursework at this college er	nphasized the follow	ing mental activities?		
1 = Very little, 2 = Some, 3 = Quite a bit, 4 = Very much				
5b. Analyzing the basic elements of an idea, experience, or theory [ACCHALL]	ANALYZE	2.96	2.87	
5c. Synthesizing and organizing ideas, information, or experiences in new ways [ACCHALL]	SYNTHESZ	2.68	2.83	
5d. Making judgments about the value or soundness of information, arguments, or methods [ACCHALL]	EVALUATE	2.75	2.54	
5e. Applying theories or concepts to practical problems or in new situations [ACCHALL]	APPLYING	2.77	2.68	
5f. Using information you have read or heard to perform a new skill [ACCHALL]	PERFORM	2.91	2.92	
Item 6: During the current school year, about how much reading and writing have you do	ne at this college?			
1 = None, 2 = Between 1 and 4, 3 = Between 5 and 10, 4 = Between 11 and 20, 5 = More	e than 20			
6a. Number of assigned textbooks, manuals, books, or book-length packs of course readings [ACCHALL]	READASGN	2.56	2.91	-0.34**
6c. Number of written papers or reports of any length [ACCHALL]	WRITEANY	2.53	2.79	
Item 7				
1 = Extremely easy 7 = Extremely challenging				
7. Mark the response that best represents the extent to which your examinations during the current school year have challenged you to do your best work at this college [ACCHALL]	EXAMS	4.65	5.03	-0.31**
Item 9: How much does this college emphasize each of the following?				
1 = Very little, 2 = Some, 3 = Quite a bit, 4 = Very much				
9a. Encouraging you to spend significant amounts of time studying [ACCHALL]	ENVSCHOL	2.74	2.95	

Breakout by Sex [Weighted]

Academic Challenge (ACCHALL)

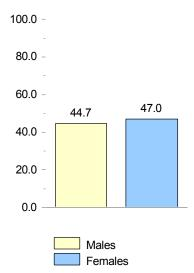
	Item		Males Fema		ales	
Item	Variable	Responses	Count Percent		Count	Percent
Item 4: In your experiences at this college d	uring the current	school year, about how often have you done ea	ach of the fo	llowing?		
4p. Worked harder than you thought you	WORKHAR	Never	39	11.9	33	9.9
could to meet an instructor's standards or expectations [ACCHALL]	D	Sometimes	122	37.6	118	35.5
		Often	124	38.3	107	32.2
		Very often	39	12.2	75	22.4
		Total	324	100.0	333	100.0
Item 5: During the current school year, how	much has your	coursework at this college emphasized the follo	wing menta	I activities?		
D. Analyzing the basic elements of an idea, generating of the transmission of transmission of the transmission of transmissin of transmission of transmission of transmission of transmission			16	4.9		
experience, or meory [ACCHALL]		Some	73	22.7	96	29.2
		Quite a bit	137	42.3	131	39.7
		Very much	96	29.6	86	26.2
		Total	323	100.0	330	100.0
5c. Synthesizing and organizing ideas, information, or experiences in new ways	SYNTHESZ	Very little	27	8.5	19	5.8
[ACCHALL]		Some	127	39.8	101	30.7
		Quite a bit	86	27.0	126	38.4
		Very much	79	24.7	82	25.0
		Total	319	100.0	329	100.0
5d. Making judgments about the value or soundness of information, arguments, or	EVALUATE	Very little	19	5.9	42	12.8
methods [ACCHALL]		Some	111	34.9	117	36.0
		Quite a bit	118	37.1	115	35.4
		Very much	70	22.1	51	15.8
		Total	319	100.0	326	100.0
5e. Applying theories or concepts to practical problems or in new situations	APPLYING	Very little	25	7.8	33	10.0
[ACCHALL]		Some	91	28.3	107	32.3
		Quite a bit	137	42.4	122	37.0
		Very much	69	21.4	68	20.7
		Total	323	100.0	330	100.0
5f. Using information you have read or heard to perform a new skill [ACCHALL]	PERFORM	Very little	9	2.8	18	5.3
		Some	104	32.3	92	27.8
		Quite a bit	118	36.5	119	36.1
		Very much	92	28.5	101	30.7
		Total	323	100.0	330	100.0

Breakout by Sex [Weighted]

Academic Challenge (ACCHALL)

	ltem		Ма	les	Females	
Item	Variable	Responses	Count Percent		Count	Percent
Item 6: During the current school year, about	it how much read	ling and writing have you done at this college?				
6a. Number of assigned textbooks, manuals, books, or book-length packs of course	READASGN	None	17	5.4	6	1.9
readings [ACCHALL]		1 to 4	175	54.7	142	43.2
		5 to 10	77	24.1	91	27.7
		11 to 20	31	9.5	53	16.3
		More than 20	20	6.2	36	10.9
		Total	320	100.0	328	100.0
6c. Number of written papers or reports of any length [ACCHALL]	WRITEANY	None	76	23.7	33	10.1
		1 to 4	83	26.1	108	32.9
		5 to 10	96	29.9	107	32.6
		11 to 20	46	14.3	55	16.8
		More than 20	19	6.0	25	7.6
		Total	320	100.0	328	100.0
Item 7						
7. Mark the response that best represents	EXAMS	(1) Extremely easy	5	1.5	0	0.1
the current school year have challenged		(2)	14	4.4	6	1.8
7. Mark the response that best represents he extent to which your examinations during		(3)	28	9.1	14	4.4
		(4)	101	32.3	76	24.0
		(5)	89	28.4	119	37.4
		(6)	41	13.2	72	22.8
		(7) Extremely challenging	34	11.0	30	9.6
		Total	312	100.0	318	100.0
Item 9: How much does this college empha	size each of the	following?				
9a. Encouraging you to spend significant amounts of time studying [ACCHALL]	ENVSCHOL	Very little	31	9.6	11	3.4
amounts of time studying [ACCHALL]		Some	98	30.7	92	28.1
		Quite a bit	114	35.8	127	38.8
		Very much	77	24.0	98	29.7
		Total	320	100.0	329	100.0

> Breakout by Sex [Weighted] Student-Faculty Interaction (STUFAC)



Breakout by Sex [Weighted]

Student-Faculty Interaction (STUFAC)

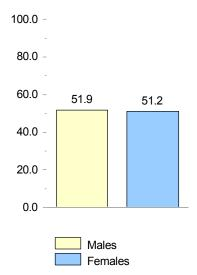
				ales					
Item	Variable	Mean	Mean	Effect Size**					
Item 4: In your experiences at this college during the current school year, about how often have you done each of the following?									
1 = Never, 2 = Sometimes, 3 = Often, 4 = Very often									
4k. Used e-mail to communicate with an instructor [STUFAC]	EMAIL	2.55	2.92	-0.38**					
4l. Discussed grades or assignments with an instructor [STUFAC]	FACGRADE	2.52	2.55						
4m. Talked about career plans with an instructor or advisor [STUFAC]	FACPLANS	2.04	2.05						
4n. Discussed ideas from your readings or classes with instructors outside of class [STUFAC]	FACIDEAS	1.79	1.72						
4o. Received prompt feedback (written or oral) from instructors on your performance [STUFAC]	FACFEED	2.60	2.58						
4q. Worked with instructors on activities other than coursework [STUFAC]	FACOTH	1.45	1.40						

Breakout by Sex [Weighted]

Student-Faculty Interaction (STUFAC)

	Item		Ма	les	Fem	ales
Item	Variable	Responses	Count	Percent	Count	Percent
Item 4: In your experiences at this college du	iring the current	school year, about how often have you done ea	ach of the fo	llowing?		
4k. Used e-mail to communicate with an instructor [STUFAC]	EMAIL	Never	51	16.0	16	4.9
		Sometimes	111	34.6	102	30.9
		Often	88	27.6	103	31.3
		Very often	70	21.8	108	32.9
		Total	320	100.0	328	100.0
4I. Discussed grades or assignments with an instructor [STUFAC]	FACGRADE	Never	39	12.0	27	8.2
		Sometimes	137	42.2	148	44.3
		Often	91	28.0	105	31.6
		Very often	58	17.9	53	16.0
		Total	324	100.0	334	100.0
4m. Talked about career plans with an instructor or advisor [STUFAC]	FACPLANS	Never	105	32.8	87	26.3
		Sometimes	124	38.6	167	50.7
		Often	66	20.6	47	14.3
		Very often	26	8.0	29	8.7
		Total	320	100.0	329	100.0
4n. Discussed ideas from your readings or classes with instructors outside of class	FACIDEAS	Never	148	45.7	140	43.1
[STUFAC]		Sometimes	112	34.7	142	43.6
		Often	48	14.8	38	11.7
		Very often	16	4.8	5	1.7
		Total	324	100.0	325	100.0
4o. Received prompt feedback (written or oral) from instructors on your performance	FACFEED	Never	40	12.6	32	9.5
[STUFAC]		Sometimes	101	31.6	135	40.5
		Often	125	38.9	109	32.9
		Very often	54	16.8	57	17.1
		Total	320	100.0	333	100.0
4q. Worked with instructors on activities other than coursework [STUFAC]	FACOTH	Never	219	67.7	237	72.1
		Sometimes	71	22.0	60	18.2
		Often	26	8.1	23	7.1
		Very often	7	2.2	8	2.5
		Total	324	100.0	328	100.0

> Breakout by Sex [Weighted] Support for Learners (SUPPORT)



Breakout by Sex [Weighted]

Support for Learners (SUPPORT)

				ales
Item	Variable	Mean	Mean	Effect Size**
Item 9: How much does this college emphasize each of the following?				
1 = Very little, 2 = Some, 3 = Quite a bit, 4 = Very much			_	
9b. Providing the support you need to help you succeed at this college [SUPPORT]	ENVSUPRT	2.97	3.12	
9c. Encouraging contact among students from different economic, social, and racial or ethnic backgrounds [SUPPORT]	ENVDIVRS	2.60	2.57	
9d. Helping you cope with your non-academic responsibilities (work, family, etc.) [SUPPORT]	ENVNACAD	2.13	1.96	
9e. Providing the support you need to thrive socially [SUPPORT]	ENVSOCAL	2.35	2.27	
9f. Providing the financial support you need to afford your education [SUPPORT]	FINSUPP	2.55	2.77	
Item 13.1: How often do you use the following services at this college?		·		
1 = Rarely/Never, 2 = Sometimes, 3 = Often (Don't know/N.A. category not included in me	ans calculations)			
13.1a. Academic advising/planning [SUPPORT]	USEACAD	1.85	1.84	
13.1b. Career counseling [SUPPORT]	USECACOU	1.60	1.38	0.34**

Breakout by Sex [Weighted] Support for Learners (SUPPORT)

	Item		Ма	les	Fem	ales
ltem	Variable	Responses	Count	Percent	Count	Percent
Item 9: How much does this college empha	size each of the	following?				
9b. Providing the support you need to help	ENVSUPRT	Very little	15	4.6	13	4.0
you succeed at this college [SUPPORT]		Some	77	24.0	59	17.9
		Quite a bit	133	41.4	131	39.9
		Very much	96	29.9	125	38.1
		Total	320	100.0	329	100.0
9c. Encouraging contact among students	ENVDIVRS	Very little	55	17.5	51	15.7
from different economic, social, and racial or ethnic backgrounds [SUPPORT]		Some	85	26.9	108	33.3
		Quite a bit	108	34.0	95	29.2
		Very much	68	21.5	71	21.8
		Total	316	100.0	324	100.0
9d. Helping you cope with your non-academic responsibilities (work, family,	ENVNACAD	Very little	109	34.0	137	41.8
etc.) [SUPPORT]		Some	113	35.4	105	31.9
		Quite a bit	46	14.5	48	14.7
		Very much	52	16.1	38	11.7
		Total	320	100.0	328	100.0
9e. Providing the support you need to thrive socially [SUPPORT]	ENVSOCAL	Very little	73	22.7	79	24.4
		Some	119	37.1	125	38.6
		Quite a bit	74	23.1	75	23.2
		Very much	55	17.1	45	13.9
		Total	320	100.0	324	100.0
9f. Providing the financial support you need to afford your education [SUPPORT]	FINSUPP	Very little	54	17.0	63	19.5
		Some	101	55 17.5 51 85 26.9 108 08 34.0 95 68 21.5 71 16 100.0 324 09 34.0 137 13 35.4 105 46 14.5 48 52 16.1 38 20 100.0 328 73 22.7 79 19 37.1 125 74 23.1 75 55 17.1 45 20 100.0 324 54 17.0 63 01 31.6 67 99 31.0 77 65 20.4 118 20 100.0 325 61 19.1 31 62 25.8 95 30 41.0 149 45 14.1 48 18 100.0 324	67	20.5
		Quite a bit	99	31.0	77	23.7
		Very much	65	20.4	118	36.3
		Total	320	100.0	325	100.0
Item 13.1: How often do you use the followi	ng services at this	s college?				
13.1a. Academic advising/planning	USEACAD	Don't know/N.A.	61	19.1	31	9.6
[SUPPORT]		Rarely/Never	82	25.8	95	29.4
		Sometimes	130	41.0	149	46.1
		Often	45	14.1	48	14.9
		Total	318	100.0	324	100.0
13.1b. Career counseling [SUPPORT]	USECACOU	Don't know/N.A.	91	28.7	62	19.0
		Rarely/Never	119	37.5	178	54.9
		Sometimes	78	24.7	69	21.3
		Often	29	9.2	16	4.8
		Total	318	100.0	324	100.0