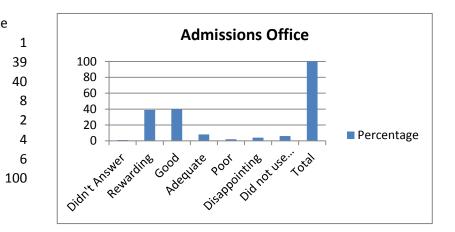
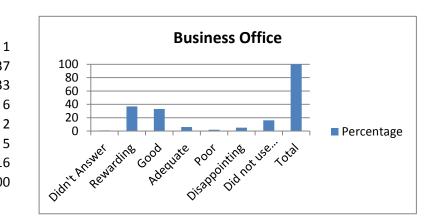
Spring 2013 Graduation Services Student Services

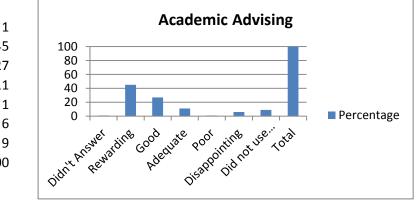
1. Admissions Office	Percentage	
Didn't Answer		
Rewarding		
Good		4
Adequate		
Poor		
Disappointing		
Did not use this service		
Total	1	(



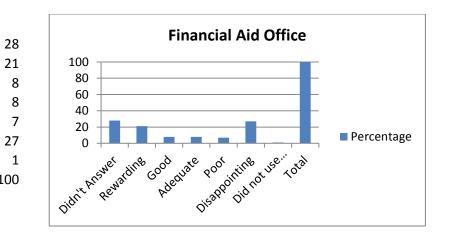
2.Business Office	Percentage
Didn't Answer	1
Rewarding	37
Good	33
Adequate	6
Poor	2
Disappointing	5
Did not use this service	16
Total	100



3. Academic Advising	Percentage
Didn't Answer	1
Rewarding	45
Good	27
Adequate	11
Poor	1
Disappointing	6
Did not use this service	9
Total	100

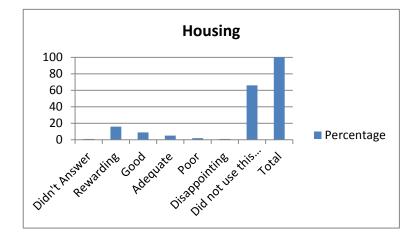


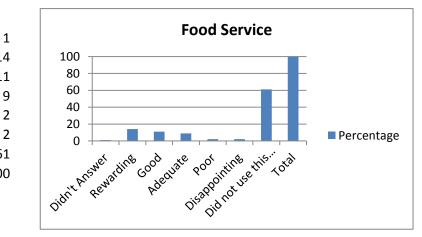
4. Financi	al Aid Office	Percentage	
Didn't Ans	swer		2
Rewarding	g		2
Good			
Adequate			
Poor			
Disappoin	ting		2
Did not us	se this service		
Total		1	С



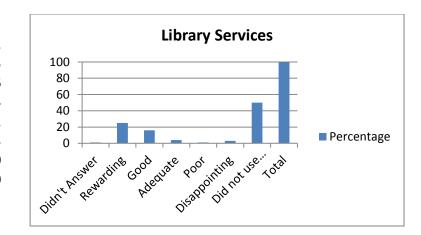
5. Housing	Percentage
Didn't Answer	1
Rewarding	16
Good	9
Adequate	5
Poor	2
Disappointing	1
Did not use this service	66
Total	100

6. Food Service	Percentage
Didn't Answer	1
Rewarding	14
Good	11
Adequate	ç
Poor	2
Disappointing	2
Did not use this service	61
Total	100

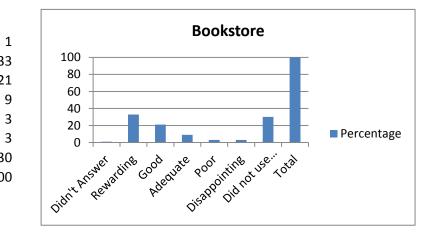




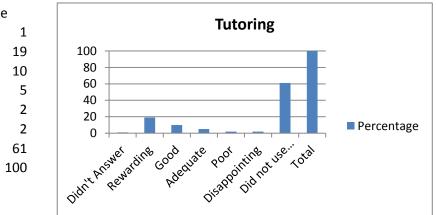
7. Library Services	Percentage
Didn't Answer	1
Rewarding	25
Good	16
Adequate	4
Poor	1
Disappointing	3
Did not use this service	50
Total	100



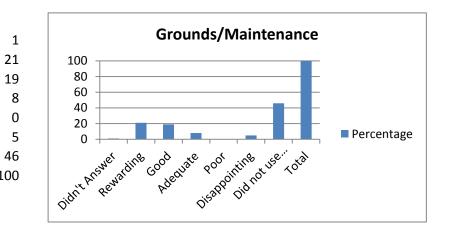
8. Bookstore	Percentage
Didn't Answer	1
Rewarding	33
Good	21
Adequate	9
Poor	3
Disappointing	3
Did not use this service	30
Total	100



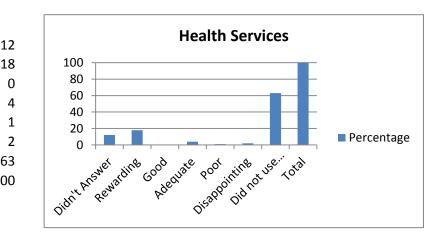
9. Tutoring	Percentage
Didn't Answer	
Rewarding	
Good	
Adequate	
Poor	
Disappointing	
Did not use this service	
Total	-



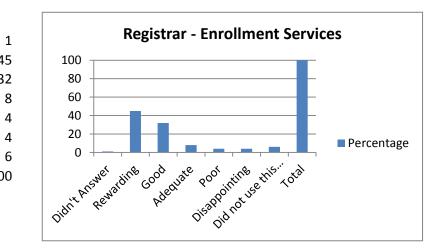
10. Grounds/Maintenance	Percentage
Didn't Answer	
Rewarding	2
Good	:
Adequate	
Poor	
Disappointing	
Did not use this service	
Total	10



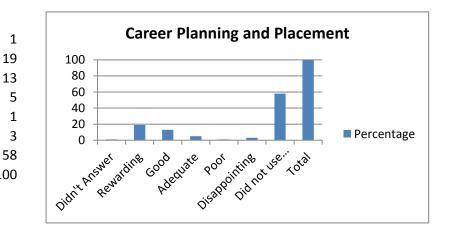
11. Health Services	Percentage
Didn't Answer	1
Rewarding	1
Good	
Adequate	
Poor	
Disappointing	
Did not use this service	6
Total	10



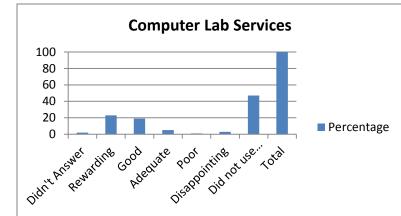
12. Registrar - Enrollment Services	Percentage
Didn't Answer	1
Rewarding	45
Good	32
Adequate	8
Poor	4
Disappointing	4
Did not use this service	6
Total	100



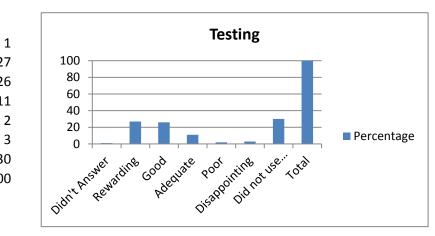
13. Career Planning and Placement	Percentage
Didn't Answer	
Rewarding	1
Good	1
Adequate	
Poor	
Disappointing	
Did not use this service	5
Total	10



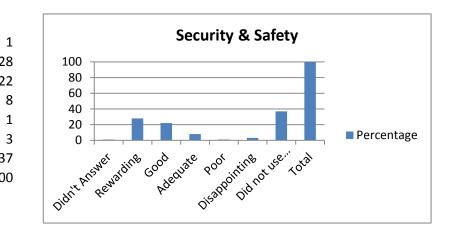
14. Computer Lab Services	Percentage	
Didn't Answer	2	
Rewarding	23	1
Good	19	
Adequate	5	
Poor	1	
Disappointing	3	
Did not use this service	47	
Total	100	



15. Testing	Percentage
Didn't Answer	1
Rewarding	27
Good	26
Adequate	11
Poor	2
Disappointing	
Did not use this service	30
Total	100



16. Security and Safety	Percentage
Didn't Answer	1
Rewarding	28
Good	22
Adequate	8
Poor	1
Disappointing	3
Did not use this service	37
Total	100



17. Student Activities Didn't Answer	Percentage 1	Student Activities
Rewarding	22	100
Good	15	80
Adequate	5	
Poor	1	20
Disappointing	1	0 Percentage
Did not use this service	55	iet into at at at into ise the
Total	100	Didn't Answer of the Good Disappointine Disappointine Disappointine Total