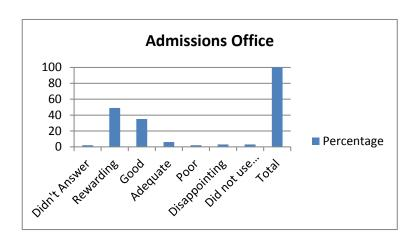
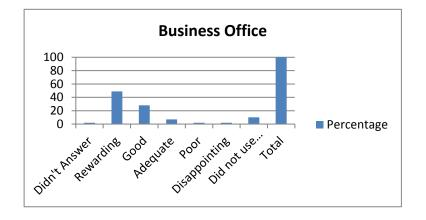
Spring 2015 Graduation Services Student Services

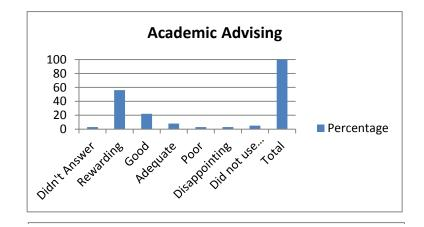
1. Admissions Office	Percentage
Didn't Answer	2
Rewarding	49
Good	35
Adequate	6
Poor	2
Disappointing	3
Did not use this service	3
Total	100



2.Business Office	Percentage
Didn't Answer	2
Rewarding	49
Good	28
Adequate	7
Poor	2
Disappointing	2
Did not use this service	10
Total	100



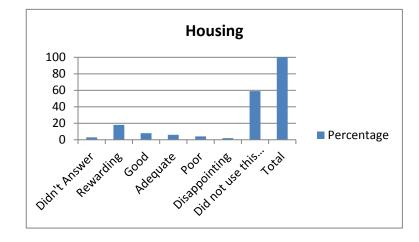
3. Academic Advising	Percentage
Didn't Answer	3
Rewarding	56
Good	22
Adequate	8
Poor	3
Disappointing	3
Did not use this service	5
Total	100

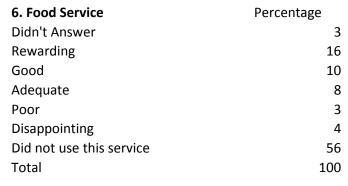


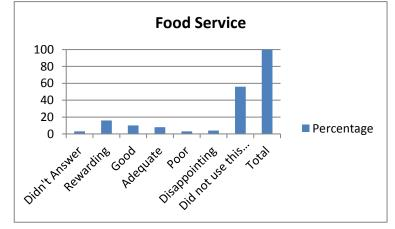
4. Financial Aid Office	Percentage
Didn't Answer	2
Rewarding	43
Good	15
Adequate	10
Poor	4
Disappointing	3
Did not use this service	23
Total	100

	Financial Aid Office	
100 -		
80 -		
60 -		
40 -		
20 -		■ Percentage
0 -	 	Fercentage
"K An	Renading Cood Open Disaboliting Tree Lotal	
Oidr	k , Oisas O.	

3
18
8
6
4
2
59
00
1 5



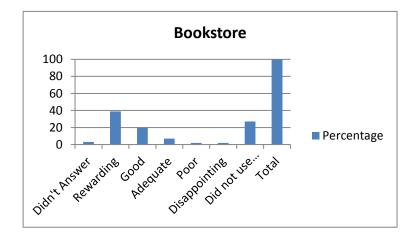




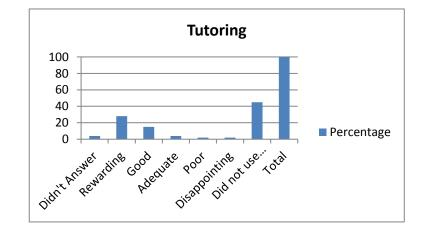
7. Library Services	Percentage
Didn't Answer	2
Rewarding	31
Good	17
Adequate	4
Poor	2
Disappointing	3
Did not use this service	41
Total	100

	Library Services	
100		
80	_	
60	_	
40		
20		■ Percentage
Didn't Art	Renarding Good Disappointing Disappointing Did not use Total	

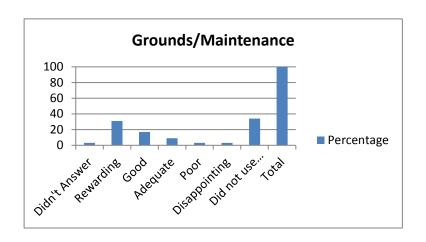
8. Bookstore	Percentage
Didn't Answer	3
Rewarding	39
Good	20
Adequate	7
Poor	2
Disappointing	2
Did not use this service	27
Total	100



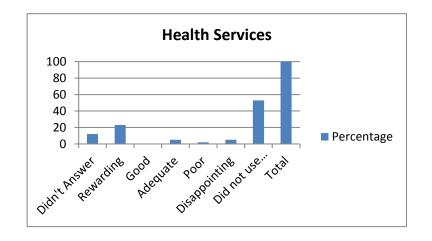
9. Tutoring	Percentage
Didn't Answer	4
Rewarding	28
Good	15
Adequate	4
Poor	2
Disappointing	2
Did not use this service	45
Total	100



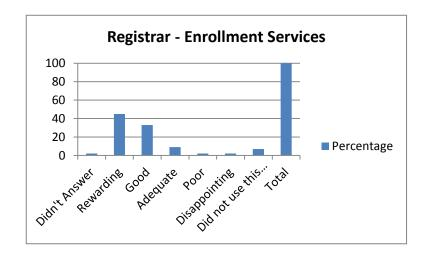
10. Grounds/Maintenance	Percentage
Didn't Answer	3
Rewarding	31
Good	17
Adequate	9
Poor	3
Disappointing	3
Did not use this service	34
Total	100



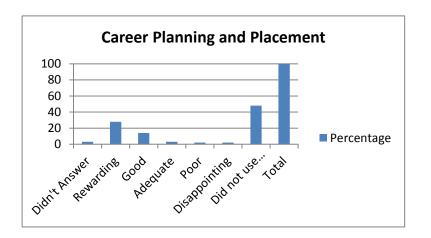
11. Health Services	Percentage
Didn't Answer	12
Rewarding	23
Good	0
Adequate	5
Poor	2
Disappointing	5
Did not use this service	53
Total	100



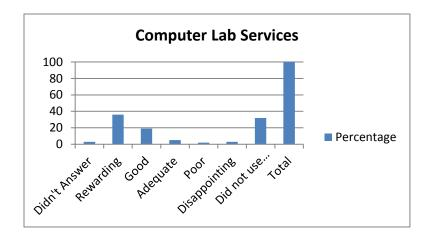
12. Registrar - Enrollment Services	Percentage
Didn't Answer	2
Rewarding	45
Good	33
Adequate	9
Poor	2
Disappointing	2
Did not use this service	7
Total	100



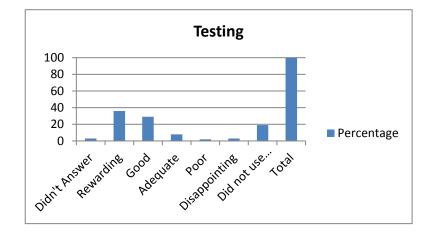
13. Career Planning and Placement	Percentage
Didn't Answer	3
Rewarding	28
Good	14
Adequate	3
Poor	2
Disappointing	2
Did not use this service	48
Total	100



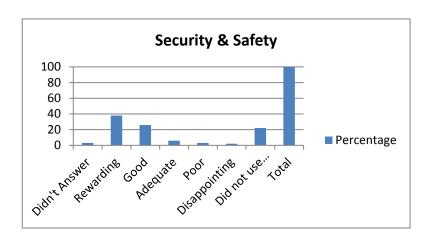
14. Computer Lab Services	Percentage
Didn't Answer	3
Rewarding	36
Good	19
Adequate	5
Poor	2
Disappointing	3
Did not use this service	32
Total	100



15. Testing	Percentage
Didn't Answer	3
Rewarding	36
Good	29
Adequate	8
Poor	2
Disappointing	3
Did not use this service	19
Total	100



Percentage
3
38
26
6
3
2
22
100



17. Student Activities	Percentage
Didn't Answer	3
Rewarding	29
Good	17
Adequate	7
Poor	2
Disappointing	4
Did not use this service	38
Total	100

