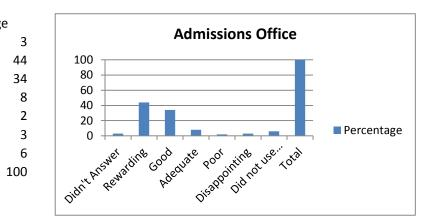
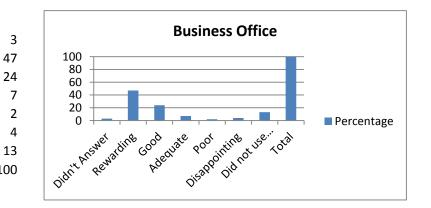
Spring 2016 Graduation Services Student Services

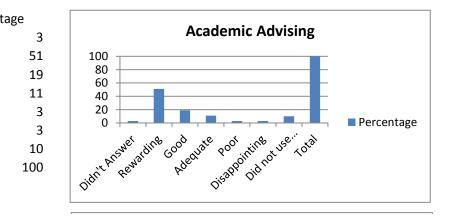
1. Admissions Office	Percentage
Didn't Answer	
Rewarding	
Good	
Adequate	
Poor	
Disappointing	
Did not use this service	
Total	



2.Business Office	Percentage
Didn't Answer	
Rewarding	4
Good	2
Adequate	
Poor	
Disappointing	
Did not use this service	1
Total	10



3. Academic Advising	Percenta
Didn't Answer	
Rewarding	
Good	
Adequate	
Poor	
Disappointing	
Did not use this service	
Total	



4. Financial Aid Office	Percentage
Didn't Answer	
Rewarding	
Good	
Adequate	
Poor	
Disappointing	
Did not use this service	
Total	1

Percentage

5. Housing

Rewarding

Adequate

Good

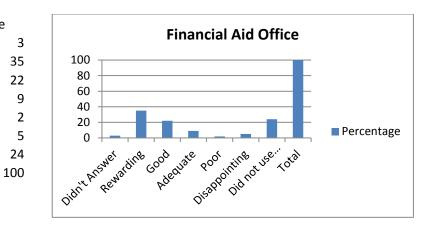
Poor

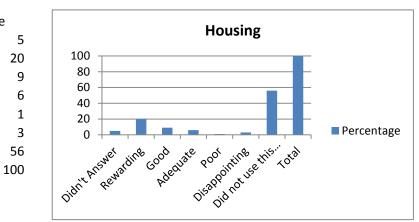
Total

Didn't Answer

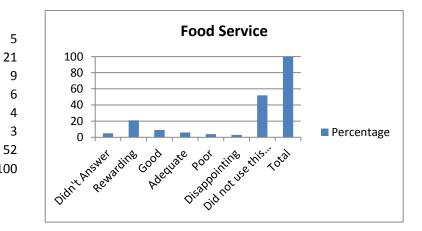
Disappointing

Did not use this service

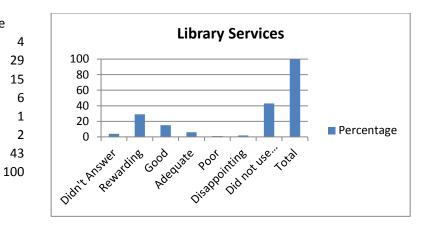




6. Food Service	Percentage
Didn't Answer	
Rewarding	2
Good	
Adequate	
Poor	
Disappointing	
Did not use this service	5
Total	10



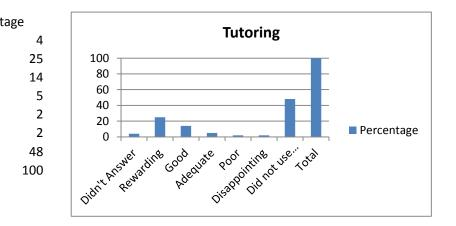
7. Library Services	Percentage
Didn't Answer	
Rewarding	
Good	
Adequate	
Poor	
Disappointing	
Did not use this service	
Total	1



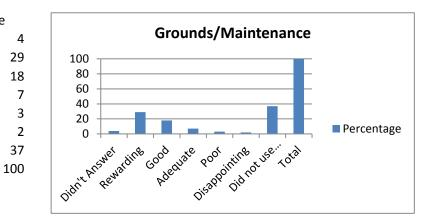
ge 4	Bookstore	
36	100	
23	80	
6	60	
1	40	
	20	Percentage
2		
28	Didn't Answel dine Good Liste Pool intine List Total	
100	hist with 60 ears 20 onthe ot 40	
	AIT' REM PO SAPO DIDI	
	Dr. Dr.	

8. Bookstore	Percentage
Didn't Answer	
Rewarding	
Good	
Adequate	
Poor	
Disappointing	
Did not use this service	
Total	1

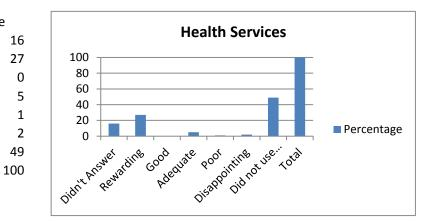
9. Tutoring	Percenta
Didn't Answer	
Rewarding	
Good	
Adequate	
Poor	
Disappointing	
Did not use this service	
Total	



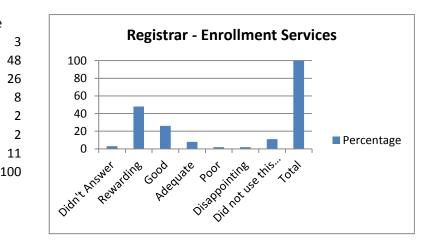
10. Grounds/Maintenance	Percentage
Didn't Answer	
Rewarding	
Good	
Adequate	
Poor	
Disappointing	
Did not use this service	
Total	1



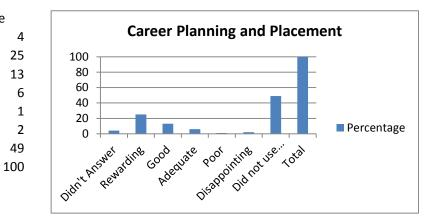
11. Health Services	Percentage
Didn't Answer	
Rewarding	
Good	
Adequate	
Poor	
Disappointing	
Did not use this service	
Total	



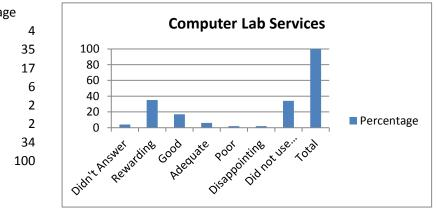
12. Registrar - Enrollment Services	Percentage
Didn't Answer	
Rewarding	
Good	
Adequate	
Poor	
Disappointing	
Did not use this service	
Total	1



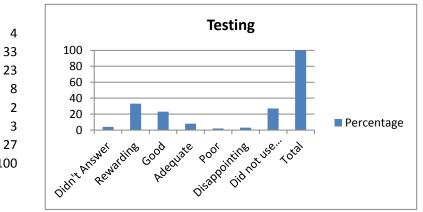
13. Career Planning and Placement	Percentage
Didn't Answer	
Rewarding	
Good	
Adequate	
Poor	
Disappointing	
Did not use this service	
Total	1



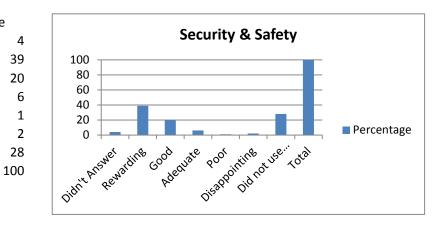
14. Computer Lab Services	Percentag
Didn't Answer	
Rewarding	
Good	
Adequate	
Poor	
Disappointing	
Did not use this service	
Total	



15. Testi	ng	Percentage
Didn't An	swer	
Rewardir	Ig	3
Good		2
Adequate	5	
Poor		
Disappoii	nting	
Did not u	se this service	2
Total		10



16. Security and Safety	Percentage
Didn't Answer	
Rewarding	
Good	
Adequate	
Poor	
Disappointing	
Did not use this service	
Total	1



17. Student Activities	Percentage
Didn't Answer	4
Rewarding	29
Good	15
Adequate	4
Poor	2
Disappointing	2
Did not use this service	44
Total	100

