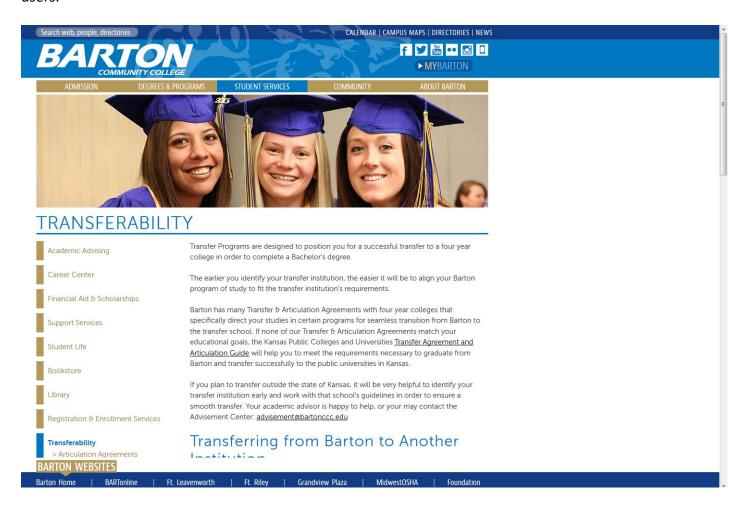
Academic Advancement - END 3

Students desiring academic advancement will be prepared for successful transfer to other colleges and universities.

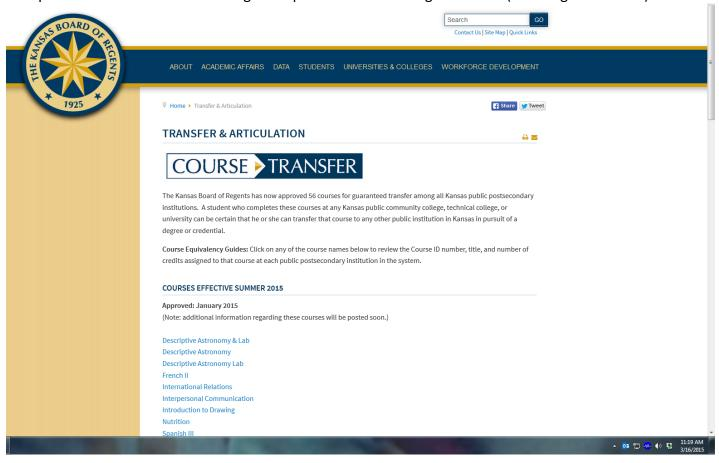
- Students will have the academic prerequisites sufficient for successful transfer.
- Students will have appropriate knowledge of transfer requirements.
- Students will have adequate preparation to be successful after transfer to other colleges or universities.
- Students will be able to obtain Bachelor's and advanced degrees through studies sponsored by Barton County Community College.

Barton's Transfer and Articulation Web Pages

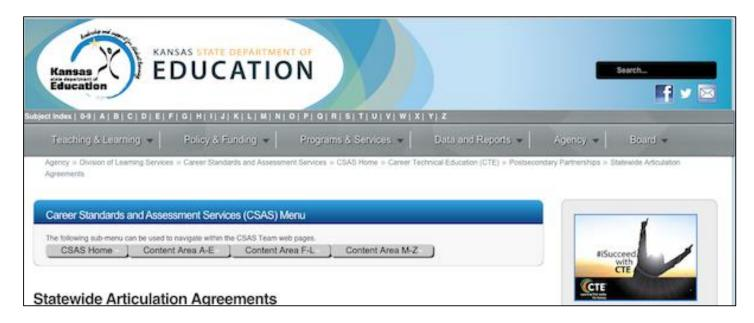
The <u>Barton transfer and articulation page</u> was recently re-worked by the PR team to align with KBOR (request for consistency in basic verbiage, icons etc.) to make transfer information more easily recognizable by student users.



We link to KBOR's Transfer & Articulation webpage <u>Transfer Agreement and Articulation Guide</u> (below). When you click on one of the articulated courses, a pdf opens with a grid identifying the state public schools offering an equivalent course as well as the agreed upon Student Learning Outcomes (resulting from KCOG).



At the bottom of the general page we link the Kansas State Department of Education <u>Statewide Agreements</u> for high school students pursuing occupational programs. We also provide a direct link to LaVonne Garretson, as resource person for these CTE program linkages.



Barton Advisors (Spring 2015)

- Barton has 60 advisors that have received training and have been assigned advising duties
- 39 (over 60%) of these are faculty advisors
- Advisors serve 3,500± students
- Of the 2500± additional students who have self-identified as non-degree seeking, at least 50% also require or request advisor assistance

Note: This is a point in time snapshot, with the number of advisors and the number of advisees is constantly changing. Change is necessary due to fluctuations in enrollment and expanding federal financial aid requirements increase the advising burden.

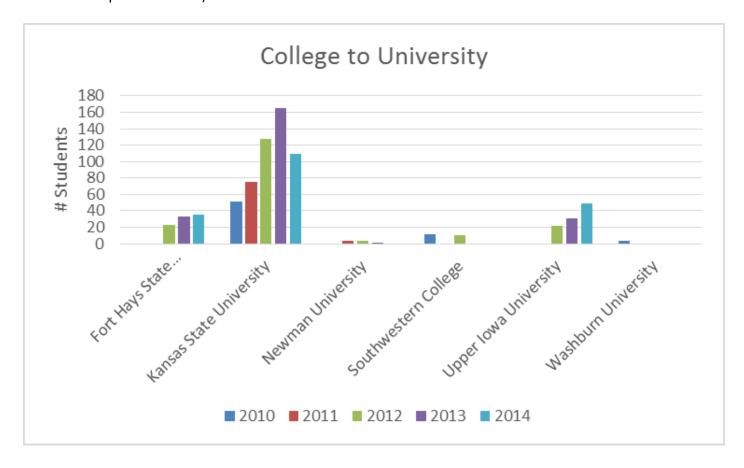
Student Satisfaction ('13-'14 AY)

- Of the 861 students that graduated, approximately 40% (338) completed the survey
- The majority of responses are in the high 80 to low 90 percentages
- The 37% low response (highlighted) refers to only 43% of the completers (see subsequent "Didn't use service" at 57%) this is likely due to limitations surrounding placement
- Slightly more than half of the completers did not plan to transfer

	2011	2012	2013	2014
Graduation Survey Responses (Spring)	342	202	219	271
(Always or Most of the Time)	2011	2012	2013	2014
Degree provided a variety of useful education experience.	87%	88%	86%	92%
Degree will allow me to fulfill my educational goals.	90%	90%	89%	92%
I enjoyed the courses I took.	91%	90%	88%	90%
Professors were always prepared.	89%	86%	86%	89%
Professors were always enthusiastic and helpful.	85%	84%	85%	89%
Courses were academically challenging.	86%	87%	85%	86%
(Good or Rewarding)	2011	2012	2013	2014
Student Services - Academic Advising	75%	75%	71%	85%
Student Services - Career Planning & Placemen	38%	40%	32%	37%
Didn't Use Service	53%	55%	67%	57%
	2011	2012	2013	2014
Plan to Attend University after Barton	47%	49%	43%	49%

Student Transfer (Data '13-'14 AY)

 Approximately 193 students pursued transfer, utilizing Barton's 2+2 partnerships (as per University report to Barton)



Barton Student Success following Transfer (as per KBOR Transfer Feedback Report)

• For our three largest from this report (FHSU, KSU, & WSU), Barton student GPA is higher after transfer than other KS Community Colleges students transfers

New Students Fall 2013			Other Kansas Community Colleges		
Barton Students Attending	#	Avg Term GPA	#	AVG Term GPA	% Students from Barton
Emporia State	5	3.14	248	2.94	2.02%
Fort Hays	55	2.74	436	2.69	12.61%
Kansas State	97	2.73	772	2.67	12.56%
Pittsburg State	5	2.54	359	2.74	1.39%
University of Kansas	12	2.42	742	2.73	1.62%
Washburn University	12	2.97	215	2.83	5.58%
Wichita State	33	2.8	967	2.39	3.41%