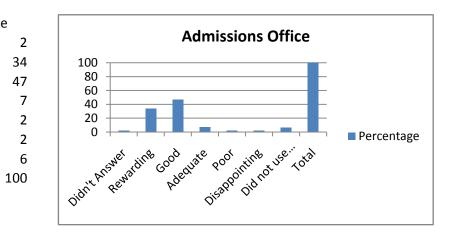
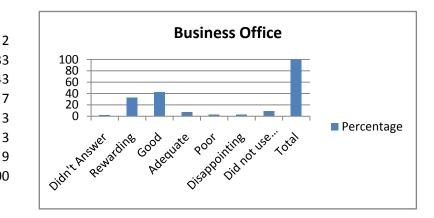
## **Spring 2009 Graduation Services Student Services**

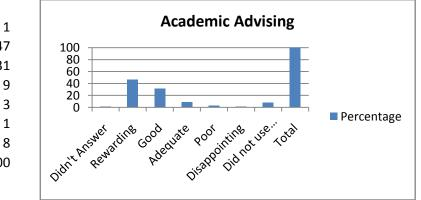
1. Admissio	ns Office	Percentage
Didn't Answ	er	
Rewarding		
Good		
Adequate		
Poor		
Disappointir	ng	
Did not use	this service	
Total		1



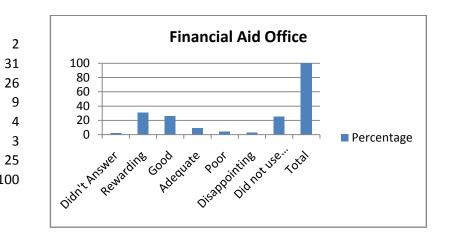
2.Business Office	Percentage
Didn't Answer	2
Rewarding	33
Good	43
Adequate	7
Poor	3
Disappointing	3
Did not use this service	ç
Total	100



3. Academic Advising	Percentage
Didn't Answer	1
Rewarding	47
Good	31
Adequate	ç
Poor	3
Disappointing	1
Did not use this service	8
Total	100

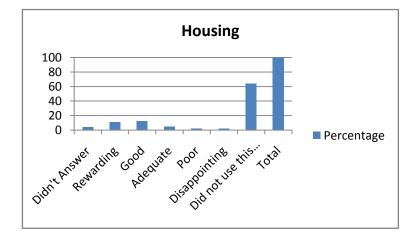


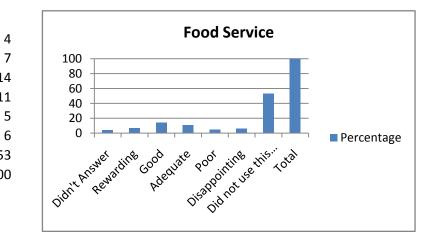
4. Financial Aid Office	Percentage
Didn't Answer	
Rewarding	:
Good	:
Adequate	
Poor	
Disappointing	
Did not use this service	:
Total	10



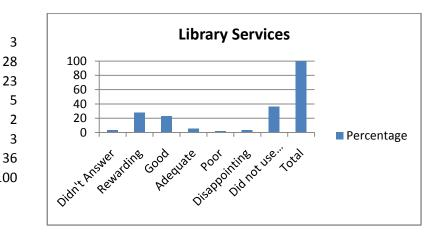
5. Housing	Percentage
Didn't Answer	4
Rewarding	11
Good	12
Adequate	5
Poor	2
Disappointing	2
Did not use this service	64
Total	100

6. Food Service	Percentage
Didn't Answer	4
Rewarding	-
Good	14
Adequate	11
Poor	I.
Disappointing	(
Did not use this service	53
Total	100

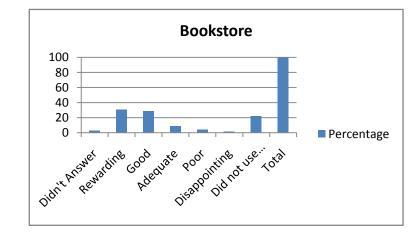




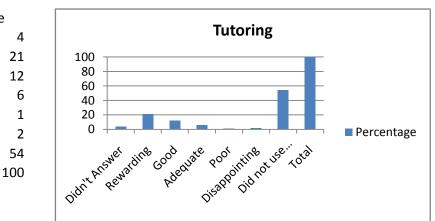
7. Library Services	Percentage
Didn't Answer	
Rewarding	2
Good	2
Adequate	
Poor	
Disappointing	
Did not use this service	3
Total	10



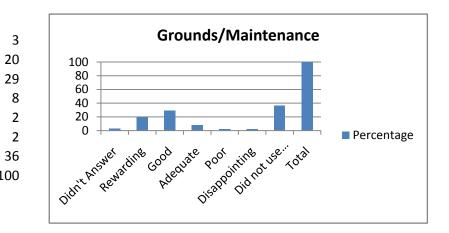
8. Bookstore	Percentage
Didn't Answer	3
Rewarding	31
Good	29
Adequate	9
Poor	4
Disappointing	2
Did not use this service	22
Total	100



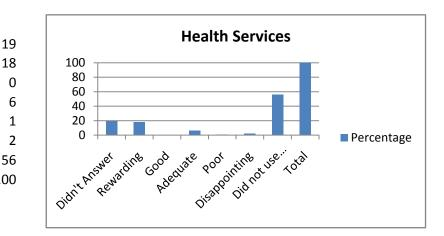
9. Tutoring	Percentage
Didn't Answer	
Rewarding	
Good	
Adequate	
Poor	
Disappointing	
Did not use this service	
Total	1



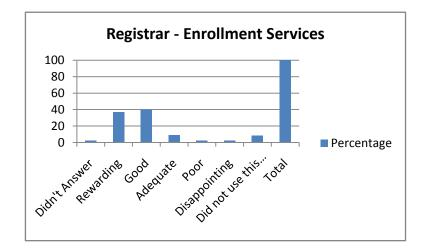
10. Grounds/Maintenance	Percentage
Didn't Answer	
Rewarding	
Good	
Adequate	
Poor	
Disappointing	
Did not use this service	
Total	1



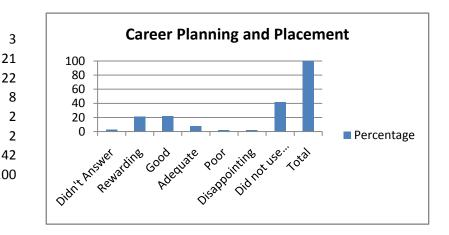
11. Health Services	Percentage	
Didn't Answer		1
Rewarding		1
Good		
Adequate		
Poor		
Disappointing		
Did not use this service		5
Total	1	.0



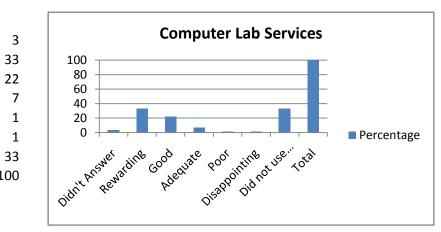
12. Registrar - Enrollment Services	Percentage
Didn't Answer	2
Rewarding	37
Good	40
Adequate	9
Poor	2
Disappointing	2
Did not use this service	8
Total	100



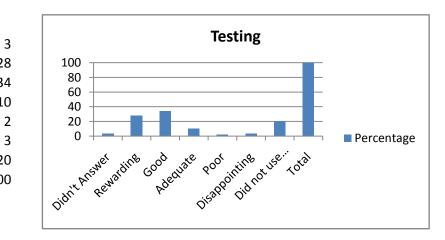
13. Career Planning and Placement	Percentage
Didn't Answer	
Rewarding	2
Good	2
Adequate	
Poor	
Disappointing	
Did not use this service	4
Total	10



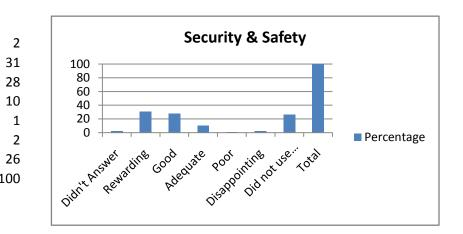
14. Computer Lab Services	Percentage
Didn't Answer	
Rewarding	
Good	
Adequate	
Poor	
Disappointing	
Did not use this service	
Total	1



15. Testing	Percentage
Didn't Answer	:
Rewarding	28
Good	34
Adequate	10
Poor	
Disappointing	
Did not use this service	20
Total	100



16. Security and Safety	Percentage
Didn't Answer	
Rewarding	3
Good	2
Adequate	1
Poor	
Disappointing	
Did not use this service	2
Total	10



17. Student Activities	Percentage	Student Activities
Didn't Answer	3	Student Activities
Rewarding	26	100
Good	22	
Adequate	5	40
Poor	2	20
Disappointing	1	0 +
Did not use this service	41	we sink ood ste ood sink use da
Total	100	Didn't Answer addres Good Adequate Poor intine Disappointine Total
		Dight the t Disat On