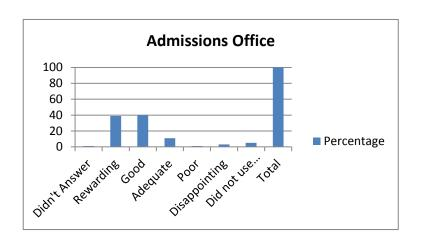
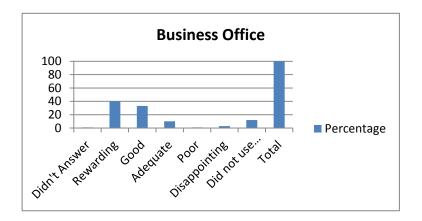
Spring 2011 Graduation Services Student Services

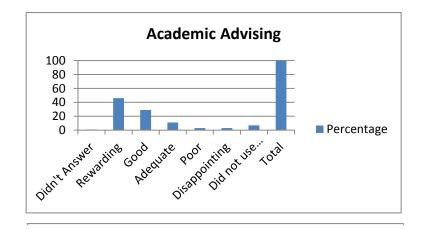
1. Admissions Office	Percentage
Didn't Answer	1
Rewarding	39
Good	40
Adequate	11
Poor	1
Disappointing	3
Did not use this service	5
Total	100



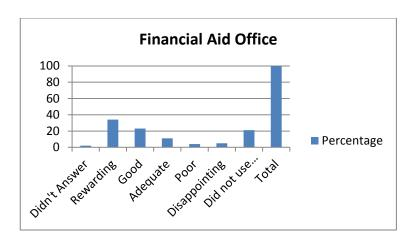
2.Business Office	Percentage
Didn't Answer	1
Rewarding	40
Good	33
Adequate	10
Poor	1
Disappointing	3
Did not use this service	12
Total	100



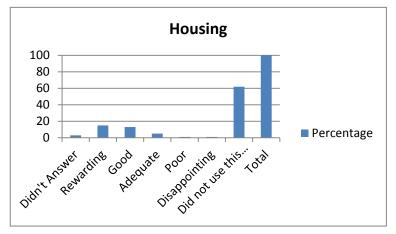
3. Academic Advising	Percentage
Didn't Answer	1
Rewarding	46
Good	29
Adequate	11
Poor	3
Disappointing	3
Did not use this service	7
Total	100

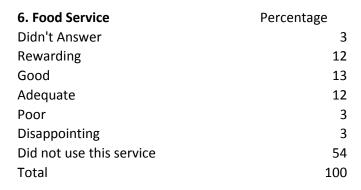


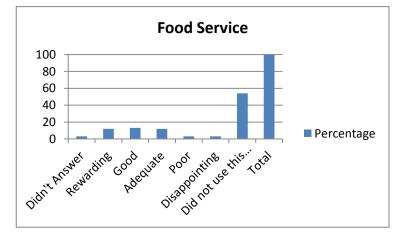
4. Financial Aid Office	Percentage
Didn't Answer	2
Rewarding	34
Good	23
Adequate	11
Poor	4
Disappointing	5
Did not use this service	21
Total	100



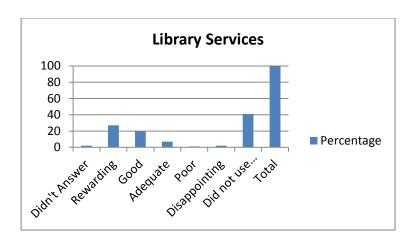
5. Housing	Percentage
Didn't Answer	3
Rewarding	15
Good	13
Adequate	5
Poor	1
Disappointing	1
Did not use this service	62
Total	100



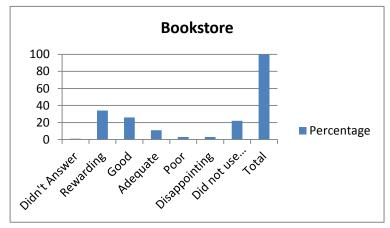




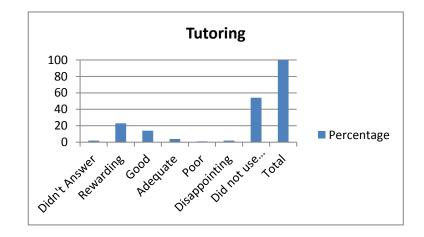
7. Library Services	Percentage
Didn't Answer	2
Rewarding	27
Good	20
Adequate	7
Poor	1
Disappointing	2
Did not use this service	41
Total	100



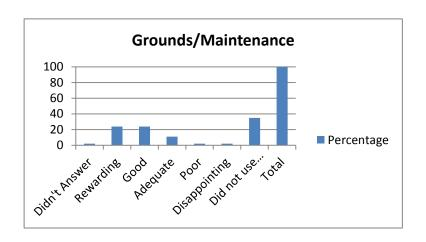
8. Bookstore	Percentage
Didn't Answer	1
Rewarding	34
Good	26
Adequate	11
Poor	3
Disappointing	3
Did not use this service	22
Total	100



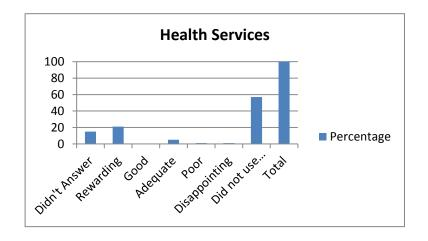
9. Tutoring	Percentage
Didn't Answer	2
Rewarding	23
Good	14
Adequate	4
Poor	1
Disappointing	2
Did not use this service	54
Total	100



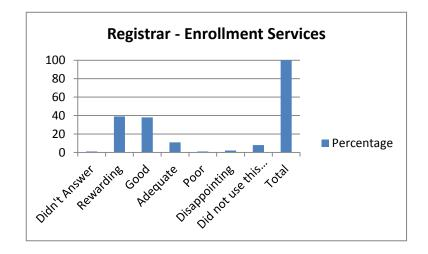
10. Grounds/Maintenance	Percentage
Didn't Answer	2
Rewarding	24
Good	24
Adequate	11
Poor	2
Disappointing	2
Did not use this service	35
Total	100



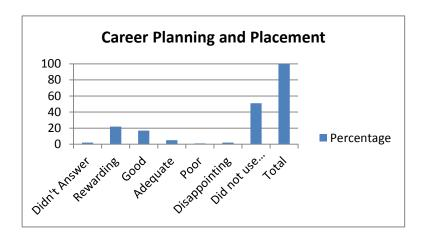
Percentage
15
21
0
5
1
1
57
100



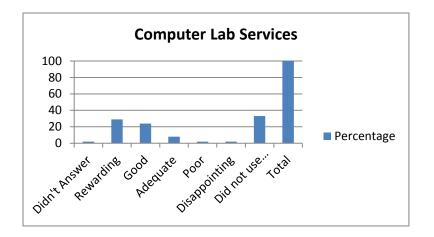
12. Registrar - Enrollment Services	Percentage
Didn't Answer	1
Rewarding	39
Good	38
Adequate	11
Poor	1
Disappointing	2
Did not use this service	8
Total	100



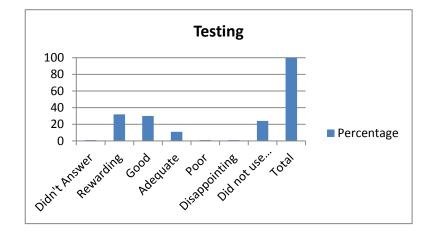
13. Career Planning and Placement	Percentage
Didn't Answer	2
Rewarding	22
Good	17
Adequate	5
Poor	1
Disappointing	2
Did not use this service	51
Total	100



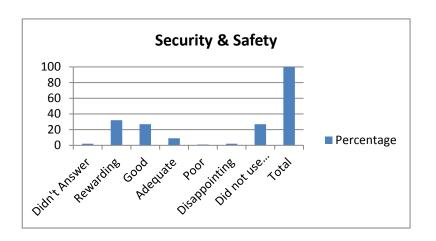
14. Computer Lab Services	Percentage
Didn't Answer	2
Rewarding	29
Good	24
Adequate	8
Poor	2
Disappointing	2
Did not use this service	33
Total	100



15. Testing	Percentage
Didn't Answer	1
Rewarding	32
Good	30
Adequate	11
Poor	1
Disappointing	1
Did not use this service	24
Total	100



16. Security and Safety	Percentage
Didn't Answer	2
Rewarding	32
Good	27
Adequate	9
Poor	1
Disappointing	2
Did not use this service	27
Total	100



17. Student Activities	Percentage
Didn't Answer	2
Rewarding	26
Good	19
Adequate	6
Poor	1
Disappointing	2
Did not use this service	44
Total	100

