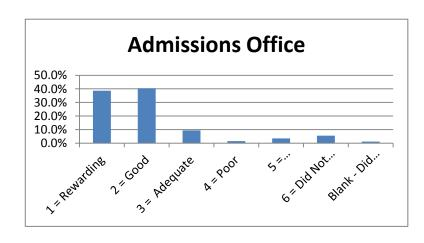
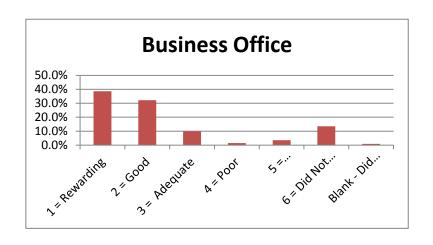
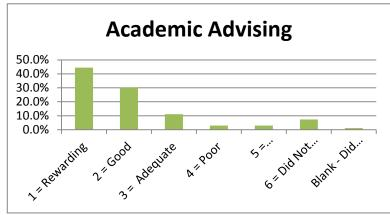
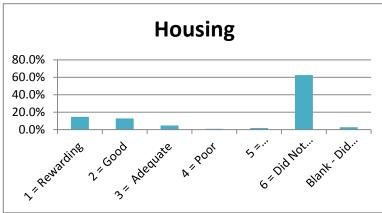
## **SPRING 2011**

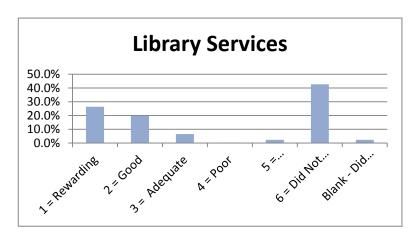
						6 = Did Not	Blank - Did Not	
	1 = Rewarding	2 = Good	3 = Adequate	4 = Poor	5 = Disappo	Use Service	Answer	
Admissions Office	38.6%	40.4%	9.4%	1.5%	3.5%	5.6%	1.2%	100.0%
Business Office	38.6%	32.2%	9.9%	1.5%	3.5%	13.5%	0.9%	100.0%
Academic Advising	44.4%	30.1%	11.1%	2.9%	2.9%	7.3%	1.2%	100.0%
Financial Aid Office	33.3%	22.8%	11.7%	4.1%	4.7%	21.3%	2.0%	100.0%
Housing	14.6%	12.9%	4.7%	0.9%	1.8%	62.6%	2.6%	100.0%
Food Service	11.7%	12.9%	11.4%	2.6%	2.9%	55.6%	2.9%	100.0%
Library Services	26.3%	19.6%	6.4%	0.3%	2.3%	42.7%	2.3%	100.0%
Bookstore	32.7%	25.7%	11.4%	2.9%	3.2%	22.8%	1.2%	100.0%
Tutoring	22.2%	13.5%	4.7%	0.9%	2.3%	54.4%	2.0%	100.0%
Grounds/Maintenance	22.5%	24.0%	11.4%	2.0%	2.3%	35.4%	2.3%	100.0%
Health Services	19.3%	0.0%	5.0%	1.2%	1.8%	58.2%	14.6%	100.0%
Registrar - Enrollment Services	38.9%	38.3%	10.5%	1.5%	2.6%	6.7%	1.5%	100.0%
Career Planning & Placement	21.6%	16.4%	5.3%	0.9%	2.6%	51.5%	1.8%	100.0%
Computer Lab Services	28.7%	22.8%	8.2%	2.6%	2.0%	33.3%	2.3%	100.0%
Testing	31.3%	30.4%	10.5%	1.8%	1.5%	23.1%	1.5%	100.0%
Security & Safety	30.7%	27.5%	8.8%	0.9%	2.3%	27.5%	2.3%	100.0%
Student Activities	24.9%	18.1%	5.6%	1.5%	2.6%	45.3%	2.0%	100.0%

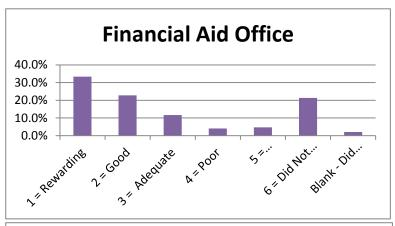


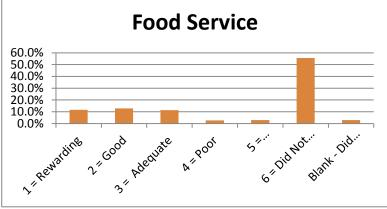


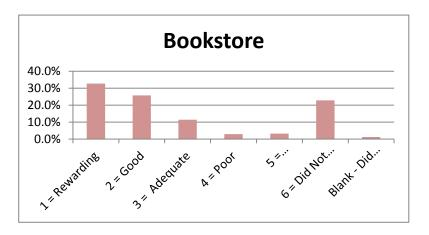


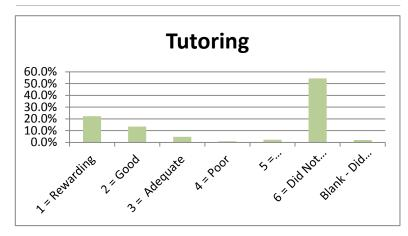


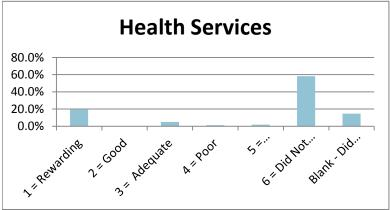


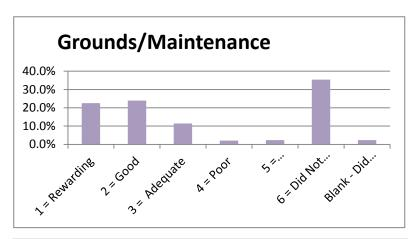


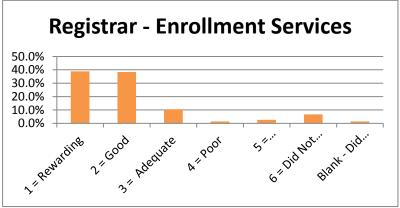




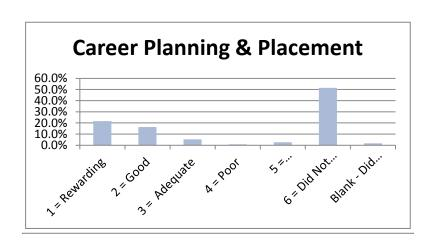


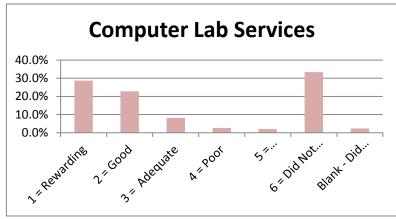


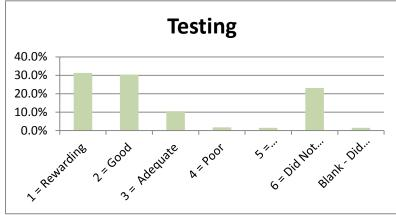




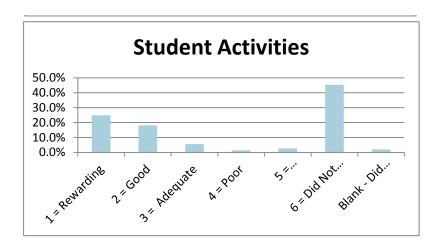
	342 1 = Rewarding	2 = Good	3 = Adequate	4 = Poor	5 = Disappointing	6 = Did Not Use Service
Admissions Office	132	138	32	5	12	19
Business Office	132	110	34	5	12	46
Academic Advising	152	103	38	10	10	25
Financial Aid Office	114	78	40	14	16	73
Housing	50	44	16	3	6	214
Food Service	40	44	39	9	10	190
Library Services	90	67	22	1	8	146
Bookstore	112	88	39	10	11	78
Tutoring	76	46	16	3	8	186
Grounds/Maintenance	77	82	39	7	8	121
Health Services	66	0	17	4	6	199
Registrar - Enrollment Service	es 133	131	36	5	9	23
Career Planning & Placement	74	56	18	3	9	176
Computer Lab Services	98	78	28	9	7	114
Testing	107	104	36	6	5	79
Security & Safety	105	94	30	3	8	94
Student Activities	85	62	19	5	9	155











## Blank - Did Not Answer