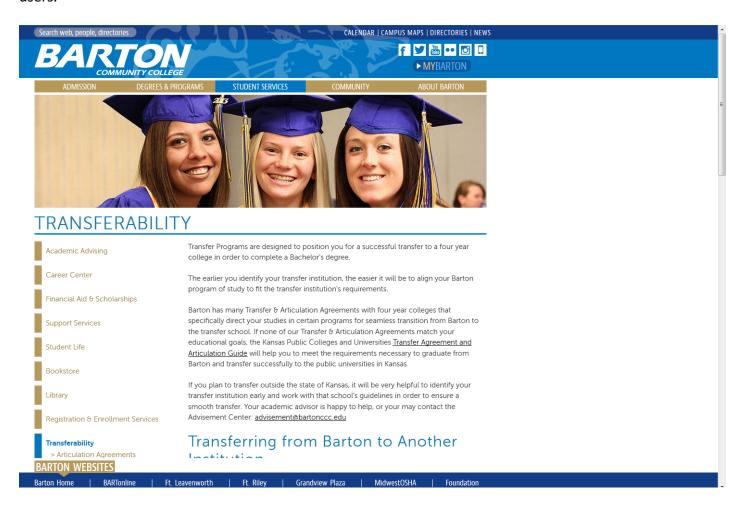
#### Academic Advancement – END 3

Students desiring academic advancement will be prepared for successful transfer to other colleges and universities.

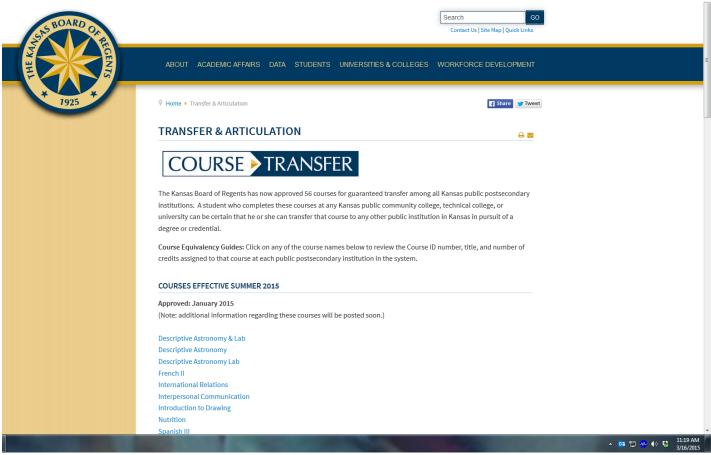
- Students will have the academic prerequisites sufficient for successful transfer.
- Students will have appropriate knowledge of transfer requirements.
- Students will have adequate preparation to be successful after transfer to other colleges or universities.
- Students will be able to obtain Bachelor's and advanced degrees through studies sponsored by Barton County Community College.

### **Barton's Transfer and Articulation Web Pages**

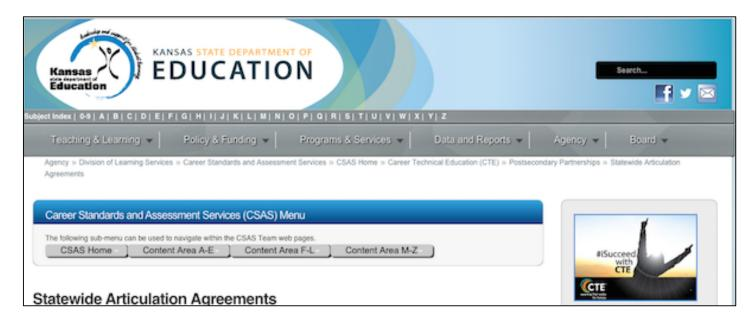
The <u>Barton transfer and articulation page</u> was recently re-worked by the PR team to align with KBOR (request for consistency in basic verbiage, icons etc.) to make transfer information more easily recognizable by student users.



We link to KBOR's Transfer & Articulation webpage <u>Transfer Agreement and Articulation Guide</u> (below). When you click on one of the articulated courses, a pdf opens with a grid identifying the state public schools offering an equivalent course as well as the agreed upon Student Learning Outcomes.



At the bottom of the general page we link the Kansas State Department of Education <u>Statewide Agreements</u> for high school students pursuing occupational programs. We also provide a direct link to LaVonne Gerritzen, as resource person for these CTE program linkages.



## **Barton Advisors (Spring 2016)**

- Barton has 56 advisors that have received training and have been assigned advising duties
- Currently Barton has 5 advisors in training
- Advisors currently assigned to serve 2,756 +/- enrolled Degree/Certificate seeking students as well as intermittent or point in time advisement to Non Degree Seeking students and incoming
- Academic Advisors = 13
- WTCE advisors = 27
- Advisement center/staff advisors = 16
- Fort Riley advisors = 5
- Advisors are transitioning to utilize Degree Works audit as part of graduation application process/replacing manual degree audit process.
- Process in place to assign advisors from application significantly decreased the time it takes for a new/incoming student to be assigned an advisor.
- We have begun working on a dual advising project with K-State. Jennifer Pfortmiller (K-State employee) is leading this project.

Note: This is a point in time snapshot, the number of advisees is constantly changing due to fluctuations in enrollment. The number of advisors is affected by the following factors: loss or absence of advisor due to illness, etc.; increased advising responsibilities with expanding federal financial aid requirements and increased number of advisees.

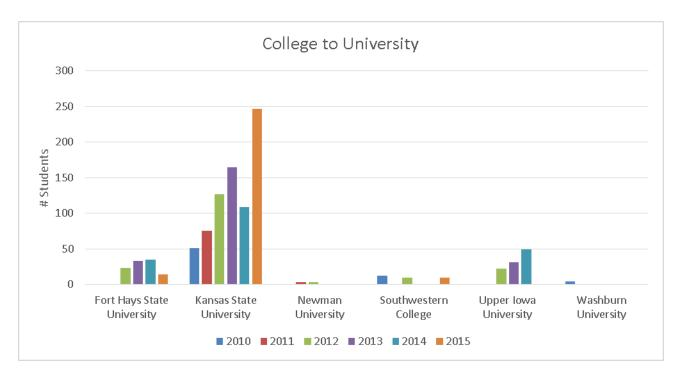
### **Student Satisfaction ('14-'15 AY)**

- Of the 830 students that graduated, approximately 41% (347) completed the survey
- The majority of responses are in the high 70 to high 80 percentages.
- The 41% low response (highlighted) refers to only 47% of the completers (see subsequent "Didn't use service" at 53%) this is likely due to limitations surrounding placement
- Slightly more than half of the completers did not plan to transfer

| Graduation Survey Responses (Spring)                      | <b>2011</b><br>342 | <b>2012</b><br>202 | <b>2013</b><br>219 | <b>2014</b><br>271 | <b>2015</b><br>258 |
|---|--------------------|--------------------|--------------------|--------------------|--------------------|
| (   |                    |                    |                    |                    |                    |
| (Always or Most of the Time)                              | 2011               | 2012               | 2013               | 2014               | 2015               |
| Degree provided a variety of useful education experience. | 87%                | 88%                | 86%                | 92%                | 88%                |
| Degree will allow me to fulfill my educational goals.     | 90%                | 90%                | 89%                | 92%                | 89%                |
| I enjoyed the courses I took.                             | 91%                | 90%                | 88%                | 90%                | 87%                |
| Professors were always prepared.                          | 89%                | 86%                | 86%                | 89%                | 86%                |
| Professors were always enthusiastic and helpful.          | 85%                | 84%                | 85%                | 89%                | 84%                |
| Courses were academically challenging.                    | 86%                | 87%                | 85%                | 86%                | 82%                |
| (Good or Rewarding)                                       | 2011               | 2012               | 2013               | 2014               | 2015               |
| Student Services - Academic Advising                      | 75%                | 75%                | 71%                | 85%                | 78%                |
| Student Services - Career Planning & Placement            | 38%                | 40%                | 32%                | 37%                | 41%                |
| Didn't Use Service  | 53%                | 55%                | 67%                | 57%                | 53%                |
|   | 2011               | 2012               | 2013               | 2014               | 2015               |
| Plan to Attend University after Barton                    | 47%                | 49%                | 43%                | 49%                | 49%                |

# Student Transfer (Data '14-'15 AY)

 Approximately 271 students pursued transfer, utilizing Barton's 2+2 partnerships (as per University report to Barton)



This data is provided by the Regents Colleges, not all Colleges will provide data.

### Barton Student Success following Transfer (as per KBOR Transfer Feedback Report)

 At Pittsburg State and Washburn Barton student GPA is higher than other KS Community Colleges student transfers

| New Students Fall 2014    |     |              | Other KS Com Colleges |              | % Students from Barton |  |
|---------------------------|-----|--------------|-----------------------|--------------|------------------------|--|
| Barton Students Attending | #   | Avg Term GPA | #                     | AVG Term GPA | % Students from Barton |  |
| Emporia State             | 12  | 2.63         | 235                   | 2.89         | 5.11%                  |  |
| Fort Hays                 | 82  | 2.54         | 490                   | 2.61         | 16.73%                 |  |
| Kansas State              | 117 | 2.64         | 687                   | 2.71         | 17.03%                 |  |
| Pittsburg State           | 7   | 3.11         | 310                   | 2.77         | 2.26%                  |  |
| University of Kansas      | 13  | 2.63         | 683                   | 2.8          | 1.90%                  |  |
| Washburn University       | 13  | 2.99         | 245                   | 2.76         | 5.31%                  |  |
| Wichita State             | 41  | 2.43         | 978                   | 2.48         | 4.19%                  |  |

This data is provided by the Regents Colleges, not all Colleges will provide data.