
Academic Advancement - END 3

Students desiring academic advancement will be prepared for successful transfer to other colleges and universities.

- Students will have the academic prerequisites sufficient for successful transfer.
- Students will have appropriate knowledge of transfer requirements.
- Students will have adequate preparation to be successful after transfer to other colleges or universities.
- Students will be able to obtain Bachelor's and advanced degrees through studies sponsored by Barton County Community College.

Barton's Transfer and Articulation Web Pages

Barton transfer and articulation page



Transfer

Transfer Programs are designed to position you for a successful transfer to a four year college in order to complete a Bachelor's degree.

The earlier you identify your transfer institution, the easier it will be to align your Barton program of study to fit the transfer institution's

We link to KBOR's Transfer & Articulation webpage Transfer Agreement and Articulation Guide (below). When you click on one of the articulated courses, a pdf opens with a grid identifying the state public schools offering an equivalent course as well as the agreed upon Student Learning Outcomes.

ABOUT ACADEMIC AFFAIRS DATA STUDENTS UNIVERSITIES & COLLEGES WORKFORCE DEVELOPMENT




TRANSFER & ARTICULATION



The Kansas Board of Regents has approved and faculty representatives from Kansas public postsecondary institutions have agreed upon the learning outcomes for the systemwide transfer courses listed below. A student who completes any of these courses at a Kansas public university, community college, or technical college will be able to transfer the course to any Kansas public postsecondary institution offering an equivalent course.



List of Systemwide Transfer Courses (January 2018) (pdf) A one-page listing of all systemwide transfer courses.



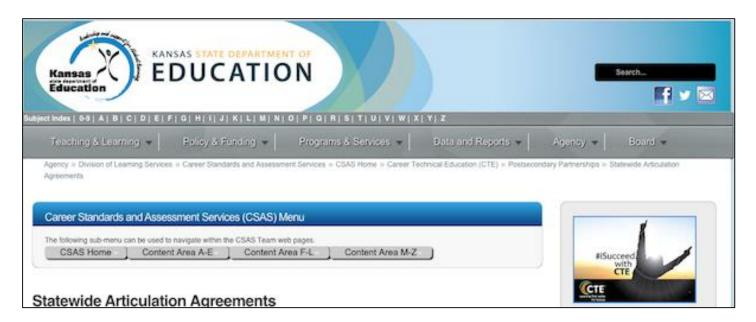
KRSN Systemwide Transfer Course Matrix (pdf)

A complete chart listing the Course ID for each equivalent systemwide transfer course by institution.



Course Equivalency Guides: Click on any of the course names below to review the Course ID number, title, and number of credits assigned to that course at each public postsecondary institution in the system. Information to add a course can be found here.

At the bottom of the general page we link the Kansas State Department of Education <u>Statewide Agreements</u> for high school students pursuing occupational programs. Krystall Barnes, Coordinator of Workforce Programs and Events, is the resource person for these CTE programs.



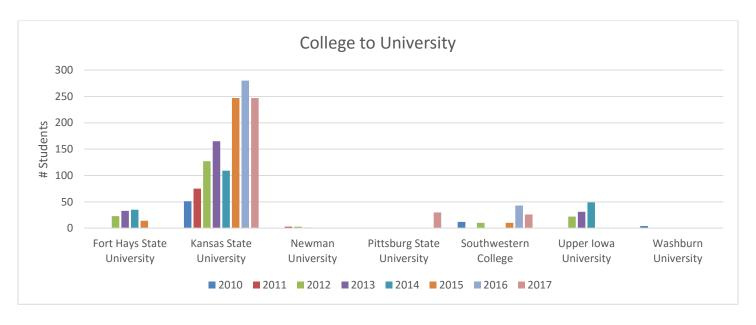
Advisor Assignment

Barton Advisors	Fall 16	Fall 17
Academic Advisors	11	8
WTCE Advisors	25	27
Advisement Center Advisors	3	3
Staff Advisors	13	13
Fort Riley Advisors	4	4
Total students assigned to an advisor	3,023	2,803
Total fully online students assigned to advisor	1,059	1,035
Students assigned to advisor at Fort Riley	1,258	974
381 of the 974 are fully online		
	4 765	1 020
Students assigned to advisor at all other locations (GB, JC, distance)	1,765	1,829
660 of the 1,829 are fully online		
960 are assigned to WTCE advisors		
140 are assigned to Academic advisors		
291 are assigned to Advisement Center advisors at GB campus		
438 are assigned to Staff advisors at GB campus		

^{**} Approximately 3,804 students self-identified as non-degree seeking and were assigned to the 'Advisement Center' as a point of contact for advising needs.

Student Transfer (Data '16-'17 AY)

 Approximately 303 students pursued transfer, utilizing Barton's 2+2 partnerships (as per University report to Barton)



Barton Student Success following Transfer (as per KBOR Transfer Feedback Report)

 At Fort Hays, Kansas State, University of Kansas, and Wichita State, Barton student GPA is higher than other KS Community Colleges student transfers

			Other KS Com		
New Students Fall 2016		Colleges		% Students	
Barton Students		Avg Term		AVG Term	from Barton
Attending	#	GPA	#	GPA	
Emporia State	4	*	241	2.96	1.60%
Fort Hays	73	2.82	479	2.71	13.20%
Kansas State	83	2.92	710	2.64	10.50%
Pittsburg State	3	*	315	2.99	0.94%
University of					
Kansas	21	2.89	658	2.82	3.10%
Washburn					
University	7	2.23	256	2.68	2.70%
Wichita State	51	2.6	861	2.56	5.60%

This data is provided by the Regents Colleges, not all Colleges provide data.

^{*}Data representing cells of fewer than 5 students are masked to protect individual privacy.