

### HLC Accreditation Evidence

- Student Success KPI: 1.1
- URL: https://bartonccc.edu/planning/kpimetrics-dashboard/student-success

## Office of Origin:


Institutional Effectiveness

# Contact(s):

Director of Institutional Effectiveness



# BARTON COMMUNITY COLLEGE



# **Student Success**

#### Goal 1: Advance student entry, reentry, retention, and completion strategies.

- KPI 1.1: Fall to Fall Retention Full and Part Time
- KPI 1.2: Fall to Spring Retention Full and Part Time

Retention and program completion are industry standards for evaluating the success of students as is evidenced by the requirement to report these metrics to The Integrated Postsecondary Education Data System (IPEDS: <a href="https://nces.ed.gov/collegenavigator/?q=Barton&s=all&id=154697">https://nces.ed.gov/collegenavigator/?q=Barton&s=all&id=154697</a>)

#### Retention

This is the percentage of first-time degree/certificate-seeking students from the previous fall who either re-enrolled or successfully completed their program by the current fall.AAlso as part of the Student Success Academy work, the Barton Academy Team is working with Barton's Office of Institutional Effectiveness to develop a robust data map that will track a variety of student success metrics for various Barton student populations annually.

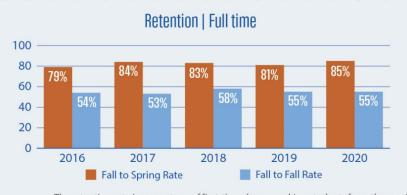
#### **Success Rate**

The Student Success Academy also measured "Success Rate" by course completers who earn A, B or C grades. Unsuccessful rate is course completers who earned D or F grades. Click on the image below to view the full size info graphic!

# Student Success Student Success Survey – Fall 2020

# **Student Success**

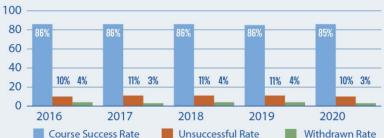
Student Services Survey | Fall 2020





The retention rate is percentage of first-time degree seeking students from the previous fall who either re-enrolled or successfully completed their program by the current fall.

# Course Success Rate



Course Success Rate: course completers who earned A, B or C grades Unsuccessful Rate: course completers who earned D or F grades

#### **Program Completion**



The program completion rate is the percentage of IPEDS first-time, full-time degree-seeking cohort students who completed their program in 100%, 150%, or 200% of "normal time."



245 NE 30 RD | Great Bend, KS, 67530 bartonccc.edu

Non-discrimination Notice: Barton Community College is an equal opportunity provider and employer. Visit equal.bartonccc.edu for more information.