ESF / ESF Reporting / HEER - 073306714 - Year Two - Page 19 - Review

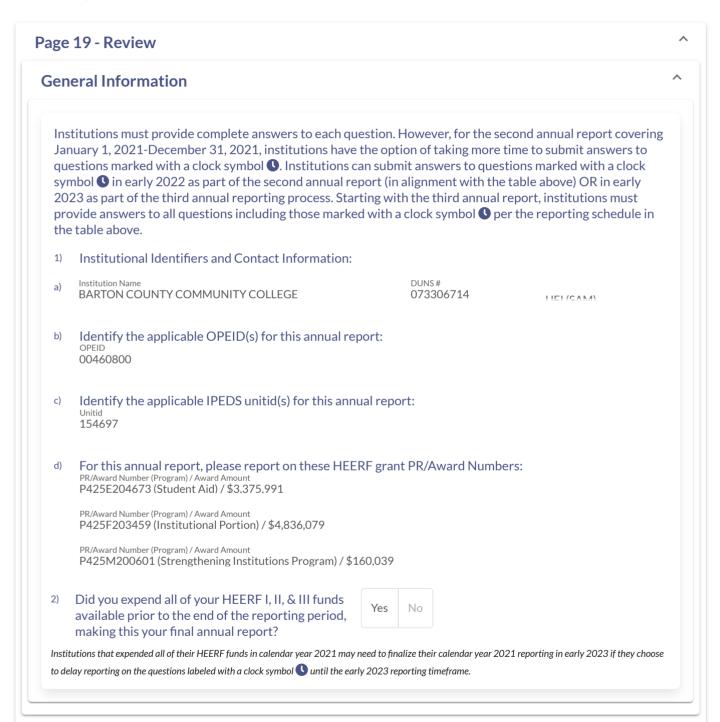
HEER

Recipient Reporting Data Collection - Year Two

Submitted: deanm@bartonccc.edu - 5/4/2022, 10:14:53 AM

Websites

Reporting on institution websites:



- a) HEERF quarterly reporting webpage URL:

 Quarterly Reporting URL

 https://bartonccc.edu/community/boardoftrustees/transparency/heerf
- b) Student Portion Reporting: Provide all active website URLs posted by your campus, or by the institution on behalf of your campus(es), as required by the public posting requirement from the May 13, 2021 notice in the Federal Register for the student portion including any active URLs that provide archived information.

Student Portion URL

https://bartonccc.edu/community/boardoftrustees/transparency/heerf

See https://www.federalregister.gov/d/2021-10196.

c) Institutional Portion, (a)(1), (a)(2), and (a)(3) reporting: Provide all active website URLs posted by your campus, or by the institution on behalf of your campus(es), as required by the Quarterly Public Reporting Form for (HEERF I, II, III) (a)(1), (a)(2), and (a)(3) Institutional Portion including any active URLs that provide archived information.

Institutional Portion URL

https://bartonccc.edu/community/boardoftrustees/transparency/heerf

See https://www2.ed.gov/about/offices/list/ope/heerfreporting.html.

How Aid Helped

^

- How has HEERF helped your institution and your students?
- a) HEERF enabled my institution to continue offering planned programs (i.e., programs of study listed in our course catalog) that were at risk of discontinuation due to pandemic-related factors

| Strongly disagree | Disagree | Neutral | Agree | Strongly agree | N/A | Unable to Determine |
|-------------------|----------|---------|-------|----------------|-----|---------------------|
|-------------------|----------|---------|-------|----------------|-----|---------------------|

b) HEERF enabled my institution to keep student net prices similar to pre-pandemic levels

| Strongly disagree | Disagree | Neutral | Agree | Strongly agree | N/A | Unable to Determine |
|-------------------|----------|---------|-------|----------------|-----|---------------------|
|-------------------|----------|---------|-------|----------------|-----|---------------------|

Net price refers to costs covered by students and their families and is calculated by adding tuition, fees, books, supplies, and living costs and subtracting grant and/or scholarship aid (e.g., Pell grants, school-based grants, merit scholarships)

c) HEERF enabled my institution to keep students enrolled by providing them with electronic devices and Internet access

| Strongly disagree | Disagree Neutral | Agree | Strongly agree | N/A | Unable to Determine |
|-------------------|------------------|-------|----------------|-----|---------------------|
|-------------------|------------------|-------|----------------|-----|---------------------|

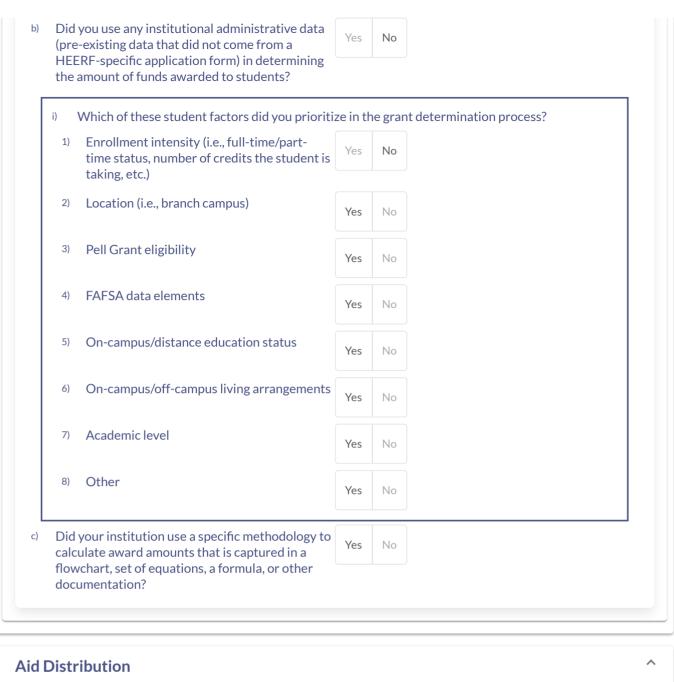
d) HEERF enabled my institution to keep students enrolled who were at risk of dropping out due to pandemic-related factors by providing direct financial support to students

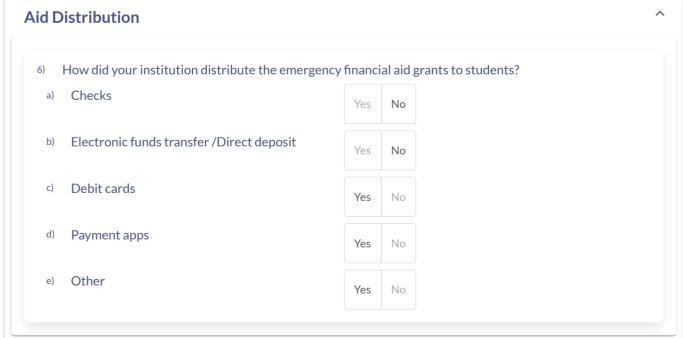
| Strongly disagree | Disagree | Neutral | Agree | Strongly agree | N/A | Unable to Determine |
|-------------------|----------|---------|-------|----------------|-----|---------------------|
|-------------------|----------|---------|-------|----------------|-----|---------------------|

e) HEERF enabled my institution to keep faculty, staff, employees, and contractors at full salary levels who were at risk of unemployment due to pandemic-related factors

HEERF enabled my institution to purchase COVID tests, health screening, and the healthcare needed to help students and faculty Neutral N/A Unable to Determine Strongly disagree Disagree Agree Strongly agree **Aid Determination** How did your institution determine which students received emergency financial aid grants to students and how much each student would receive? Please indicate if any of the following strategies were used at least once during the reporting period

Did you ask students to apply for funds? Yes No Did you use that application to determine the No Yes amount of a student's emergency financial aid grant? What needs did you prioritize to determine the amount of the student's award? a) Food Yes No b) Housing Yes No Course materials (non-technology) Yes No **Technology** Yes No Health care Yes No Child care Yes No Transportation g) Yes No Lost income (e.g., Loss of Yes No Employment/Reduced Income) i) Other Yes No If yes, please specify Enrollment level Did your application require students to Yes No submit supporting documentation of their needs or difficulty meeting expenses?





Emergency Grants - Guidance

7) Did your institution provide any instructions, directions, or guidance to students (e.g., FAQs) about the emergency financial aid grants upon disbursement?

Upload PDF/MS Word document instructions, directions, or guidance. Include screenshots of relevant websites

The grantee has uploaded 1 file(s) in response to this question.

| File Name | Size | Last Modified |
|------------------------|----------|----------------------|
| heerf instructions.pdf | 212.7 KB | 5/3/2022, 3:39:01 PM |

Emergency Grants - Counts, Student, and Institution Funds

- What percentage of students received emergency grants and how much did students receive in emergency grants by fund type and student type?
 - Note: In early 2022, for the second annual report covering January 1, 2021-December 31, 2021, institutions have the option of taking more time to submit answers to questions marked with a clock symbol ①. Institutions can submit answers to questions marked with a clock symbol ① in early 2022 as part of the second annual report (in alignment with the reporting schedule at the beginning of this data collection form) OR in early 2023 along with reporting the third annual report
- a) Complete the following table:

When IPEDS definitions apply (categories labeled with "(IPEDS categories)" in the form), use the same category for each student that is used to report to IPEDS. For the second and third annual HEERF reports (reporting on calendar years 2021 and 2022 in early 2022 and early 2023 respectively), if a student is not reported to IPEDS, for example because they are not enrolled for credit in courses that could lead to an award, then report that student under "Students not categorized in IPEDS." In the fourth, and fifth annual HEERF reports "Students not categorized in IPEDS" will no longer be an option in the form and institutions will need to track all of their students (regardless of if they would be included in IPEDS enrollment counts) and categorize them using the IPEDS classification methodology

Emergency Financial Aid Grants Awarded to Students: Report only disbursements related to Emergency Financial Aid Grants including using those grants to satisfy outstanding accounts. Any disbursements unrelated to Emergency Financial Aid Grants should not be included in the reported expenditures

| | Undergraduate ₆ full-time ₇ Pell grant recipients ₈ | Undergraduate ₆ full-time ₇ Non- Pell grant recipients ₉ | Undergraduate ₆ part-time Pell grant recipients | Undergraduate ₆ part-time Non- Pell grant recipients | Graduate full-time recipients | Graduate part-time recipients |
|---------------------------------------------------------------------------------------------------|--------------------------------------------------------------------------------------|-------------------------------------------------------------------------------------------|------------------------------------------------------------|-----------------------------------------------------------------|-------------------------------------|-------------------------------------|
| Number of Students How many students were enrolled? (unduplicated count for the reporting period) | Number | Number | Number | Number | Number | Number |
| | 241 | 435 | 949 | 7.317 | O | O |

| | Undergraduate ₆ full-time ₇ Pell grant recipients ₈ | Undergraduate ₆ full-time ₇ Non- Pell grant recipients ₉ | Undergraduate ₆ part-time Pell grant recipients | Undergraduate ₆ part-time Non- Pell grant recipients | Graduate full-time recipients | Graduate part-time recipients |
|--------------------------------------------------------------------------------------------------------------------------------------------------------------------------------------------|--------------------------------------------------------------------------------------|-------------------------------------------------------------------------------------------|------------------------------------------------------------|-----------------------------------------------------------------|-------------------------------------|-------------------------------------|
| Number of HEERF Student Recipients - Emergency Grants to Students (unduplicated) How many students received HEERF emergency financial aid grants? (unduplicated across all HEERF sections) | Number | Number | Number | Number | Number | Number |
| | 176 | 82 | 539 | 219 | O | O |
| HEERF (a)(1) Student Aid Portion Amount Disbursed What was the amount disbursed directly to students as Emergency Financial Aid Grants? | Amount | Amount | Amount | Amount | Amount | Amount |
| | \$ 126,204 | \$ 38,500 | \$ 331,745 | \$ 91,840 | \$ 0 | \$ 0 |

| | Undergraduate ₆ full-time ₇ Pell grant recipients ₈ | Undergraduate ₆ full-time ₇ Non- Pell grant recipients ₉ | Undergraduate ₆ part-time Pell grant recipients | Undergraduate ₆ part-time Non- Pell grant recipients | Graduate full-time recipients | Graduate part-time recipients |
|---------------------------------------------------------------------------------------------------------------------------------------------------------------------------------------------------------------------------------------------------------------------------------------------------------------------------------------------------------------------------------------------|--------------------------------------------------------------------------------------|-------------------------------------------------------------------------------------------|------------------------------------------------------------|-----------------------------------------------------------------|-------------------------------------|-------------------------------------|
| HEERF (a)(1) Student Aid Portion Amount Disbursed What was the amount of Emergency Financial Aid Grants applied to satisfy student's outstanding account balance upon receiving affirmative written consent from students to do so? If funds were not used for this purpose, report \$0. Include only amounts that benefited students who directly received Emergency Financial Aid Grants. | Amount | Amount | Amount | Amount | Amount | Amount |
| | \$ 25,763 | \$ 109,130 | \$ 62,014 | \$ 149,088 | \$ 0 | \$ 0 |
| HEERF (a)(1) Institutional Portion Amount Disbursed What was the amount disbursed directly to students as Emergency Financial Aid Grants? | Amount | Amount | Amount | Amount | Amount | Amount |
| | \$ 0 | \$ 0 | \$ 0 | \$ 0 | \$ 0 | \$ 0 |

| | Undergraduate ₆ full-time ₇ Pell grant recipients ₈ | Undergraduate ₆ full-time ₇ Non- Pell grant recipients ₉ | Undergraduate ₆ part-time Pell grant recipients | Undergraduate ₆ part-time Non- Pell grant recipients | Graduate full-time recipients | Graduate part-time recipients |
|------------------------------------------------------------------------------------------------------------------------------------------------------------------------------------------------------------------------------------------------------------------------------------------------------------------------------|--------------------------------------------------------------------------------------|-------------------------------------------------------------------------------------------|------------------------------------------------------------------|-----------------------------------------------------------------|-------------------------------------|-------------------------------------|
| HEERF (a)(1) Institutional Portion Amount Disbursed What was the amount of Emergency Financial Aid Grants applied to satisfy student's outstanding account balances? If funds were not used for this purpose, report \$0. Include only amounts that benefited students who directly received Emergency Financial Aid Grants. | Amount | Amount | Amount | Amount | Amount | Amount |
| | \$ 0 | \$ 0 | \$ 0 | \$ 0 | \$ 0 | \$ 0 |

⁶For students in both undergraduate and graduate categories, classify as a graduate student.

Emergency Grants - (a)(2), (a)(3), and (a)(4) Funds

What percentage of students received emergency grants and how much did students receive in emergency grants by fund type and student type?

Note: In early 2022, for the second annual report covering January 1, 2021-December 31, 2021, institutions have the option of taking more time to submit answers to questions marked with a clock symbol . Institutions can submit answers to questions marked with a clock symbol in early 2022 as part of the second annual report (in alignment with the reporting schedule at the beginning of this data collection form) OR in early 2023 along with reporting the third annual report

a) Complete the following table:

When IPEDS definitions apply (categories labeled with "(IPEDS categories)" in the form), use the same category for each student that is used to report to IPEDS. For the second and third annual HEERF reports (reporting on calendar years 2021 and 2022 in early 2022 and early 2023 respectively), if a student is not reported to IPEDS, for example because they are not enrolled for credit in courses that could lead to an award, then report that student under "Students not categorized in IPEDS." In the fourth, and fifth annual HEERF reports "Students not categorized in IPEDS" will no longer be an option in the form and institutions will need to track all of their students (regardless of if they would be included in IPEDS enrollment counts) and categorize them using the IPEDS classification methodology

Emergency Financial Aid Grants Awarded to Students: Report only disbursements related to Emergency Financial Aid Grants including using those grants to satisfy outstanding accounts. Any disbursements unrelated to Emergency Financial

⁷For students who had multiple enrollment intensities, classify as full-time.

⁸Designate the student as a Pell grant recipient if the student was a Pell grant recipient at any time within the applicable reporting period.

⁹Includes non-FAFSA filers.

| | Undergraduate ₆ full-time ₇ Pell grant recipients ₈ | Undergraduate ₆ full-time ₇ Non- Pell grant recipients ₉ | Undergraduate ₆ part-time Pell grant recipients | Undergraduate ₆ part-time Non- Pell grant recipients | Graduate full-time recipients | Graduate part-time recipients | 1 |
|--------------------------------------------------------------------------------------------------------------------------------------------------------------------------------------------------------------------------------------------------------------------------------------------------------------------------------------|-----------------------------------------------------------------------------------------------|-------------------------------------------------------------------------------------------|------------------------------------------------------------|-----------------------------------------------------------------|-------------------------------------|-------------------------------------|---|
| HEERF (a)(2) Amount Disbursed (HBCUs, TCCUs, MSIs, and SIP) What was the amount disbursed directly to students as Emergency Financial Aid Grants? If funds were not used for this purpose, report \$0. | Amount \$ O | Amount \$ O | Amount \$ 0 | Amount \$ 0 | Amount \$ 0 | Amount \$ 0 | |
| HEERF (a)(2) Amount Disbursed (HBCUs, TCCUs, MSIs, and SIP) What was the amount of Emergency Financial Aid Grants applied to satisfy student's outstanding account balances? If funds were not used for this purpose, report \$0. Include only amounts that benefited students who directly received Emergency Financial Aid Grants. | Amount \$ 0 | Amount \$ O | Amount \$ 0 | Amount \$ 0 | Amount \$ 0 | Amount \$ 0 | |

 $^{^6 \}text{For students in both undergraduate}$ and graduate categories, classify as a graduate student.

 $^{^{7}\}mbox{For students}$ who had multiple enrollment intensities, classify as full-time.

⁸Designate the student as a Pell grant recipient if the student was a Pell grant recipient at any time within the applicable reporting period.

⁹Includes non-FAFSA filers.

Emergency Grants - Min/Max, Calculated Totals, and Averages

What percentage of students received emergency grants and how much did students receive in emergency grants by fund type and student type?

Note: In early 2022, for the second annual report covering January 1, 2021-December 31, 2021, institutions have the option of taking more time to submit answers to questions marked with a clock symbol **①**. Institutions can submit answers to questions marked with a clock symbol **①** in early 2022 as part of the second annual report (in alignment with the reporting schedule at the beginning of this data collection form) OR in early 2023 along with reporting the third annual report

a) Complete the following table:

When IPEDS definitions apply (categories labeled with "(IPEDS categories)" in the form), use the same category for each student that is used to report to IPEDS. For the second and third annual HEERF reports (reporting on calendar years 2021 and 2022 in early 2022 and early 2023 respectively), if a student is not reported to IPEDS, for example because they are not enrolled for credit in courses that could lead to an award, then report that student under "Students not categorized in IPEDS." In the third, fourth, and fifth annual HEERF reports "Students not categorized in IPEDS" will no longer be an option in the form and institutions will need to track all of their students (regardless of if they would be included in IPEDS enrollment counts) and categorize them using the IPEDS classification methodology

Emergency Financial Aid Grants Awarded to Students: Report only disbursements related to Emergency Financial Aid Grants including using those grants to satisfy outstanding accounts. Any disbursements unrelated to Emergency Financial Aid Grants should not be included in the reported expenditures

| | Undergraduate ₆ full-time ₇ Pell grant recipients ₈ | Undergraduate ₆ full-time ₇ Non- Pell grant recipients ₉ | Undergraduate ₆ part-time Pell grant recipients | Undergraduate ₆ part-time Non- Pell grant recipients | Graduate full-time recipients | Graduate part-time recipients | Тс |
|------------------------------------------------------------------------------------------------------------------------------------------------------------|--------------------------------------------------------------------------------------|-------------------------------------------------------------------------------------------|------------------------------------------------------------|--------------------------------------------------------------------------|-------------------------------------|-------------------------------------|----|
| Minimum and maximum award Minimum (non-zero amount) combined (combined across HEERF funds) amount awarded to any one student who received any HEERF funds. | Amount \$ 118 | Amount \$ 46 | Amount \$ 93 | Amount \$ 15 | Amount \$ 0 | Amount \$ 0 | :4 |

| | Undergraduate ₆ full-time ₇ Pell grant recipients ₈ | Undergraduate ₆ full-time ₇ Non- Pell grant recipients ₉ | Undergraduate ₆ part-time Pell grant recipients | Undergraduate ₆ part-time Non- Pell grant recipients | Graduate full-time recipients | Graduate part-time recipients | Tc |
|------------------------------------------------------------------------------------------------------------------------------------------|--------------------------------------------------------------------------------------|-------------------------------------------------------------------------------------------|------------------------------------------------------------------|-----------------------------------------------------------------|-------------------------------------|-------------------------------------|------|
| Minimum and maximum award Maximum combined (combined across HEERF funds) amount awarded to any one student who received any HEERF funds. | Amount \$ 6,105 | Amount \$ 8,528 | Amount \$ 4,937 | Amount \$ 15,127 | Amount \$ 0 | Amount \$ 0 | : 97 |
| HEERF Amount of Grants Disbursed What was the amount of grants disbursed to students through all HEERF funds? | Amount \$151,967.00 | Amount \$147.630.00 | Amount \$393,759.00 | Amount \$240,928.00 | Amount \$0.00 | Amount \$0.00 | 1 |

| | Undergraduate ₆ full-time ₇ Pell grant recipients ₈ | Undergraduate ₆ full-time ₇ Non- Pell grant recipients ₉ | Undergraduate ₆ part-time Pell grant recipients | Undergraduate ₆ part-time Non- Pell grant recipients | Graduate full-time recipients | Graduate part-time recipients | Тс |
|-----------------------------------------------------------------------------------------------------------------------------------------------|--------------------------------------------------------------------------------------|-------------------------------------------------------------------------------------------|------------------------------------------------------------|-----------------------------------------------------------------|-------------------------------------|-------------------------------------|----|
| Average HEERF Amount Awarded Among students who received HEERF emergency financial aid grants, what was the average award amount per student? | | Amount \$1,800.37 | Amount \$730.54 | Amount \$1,100.13 | A | A | 7 |

 $^{^6 \}text{For students in both undergraduate}$ and graduate categories, classify as a graduate student.

Emergency Grants - Title IV

- What percentage of students received emergency grants and how much did students receive in emergency grants by fund type and student type?
 - **Note:** In early 2022, for the second annual report covering January 1, 2021-December 31, 2021, institutions have the option of taking more time to submit answers to questions marked with a clock symbol **①**. Institutions can submit answers to questions marked with a clock symbol **①** in early 2022 as part of the second annual report (in alignment with the reporting schedule at the beginning of this data collection form) OR in early 2023 along with reporting the third annual report
- b) Among the students enrolled in your institution, how many were NOT Title IV eligible throughout their enrollment during the reporting period?

 Enrolled Students Not Eligible
 7,240

Based on the Department's Final Regulations issued on May 14, 2021 (86 FR 26608, available at https://www.federalregister.gov/d/2021-10190), students are not required to be eligible for Title IV student financial aid in order to receive HEERF emergency financial aid grants. Title IV eligibility for this question is based on the number of students for whom the institution has received an Institutional Student Information Record (ISIR) plus the number of students who completed any alternative form developed by the institution. In reporting these data, students should be classified as Title IV eligible if they were determined to be Title IV eligible at any point during the reporting period.

• The percentage of students enrolled in your institution who were NOT Title IV eligible throughout their enrollment during the reporting period is

 $^{^{7}}$ For students who had multiple enrollment intensities, classify as full-time.

⁸Designate the student as a Pell grant recipient if the student was a Pell grant recipient at any time within the applicable reporting period.

⁹Includes non-FAFSA filers.

- c) Among students who received emergency financial aid grants, how many were NOT Title IV eligible throughout their enrollment during the reporting period?

 Students Not Eligible Who Received Grants
 266
 - The percentage of students who received emergency financial aid grants who were not Title IV eligible throughout their enrollment during the reporting period is Percentage of Students Not Eligible Who Received Grants 26.18%

Emergency Grants - Race/Ethnicity

- What percentage of students received emergency grants and how much did students receive in emergency grants by fund type and student type?
 - Note: In early 2022, for the second annual report covering January 1, 2021-December 31, 2021, institutions have the option of taking more time to submit answers to questions marked with a clock symbol . Institutions can submit answers to questions marked with a clock symbol in early 2022 as part of the second annual report (in alignment with the reporting schedule at the beginning of this data collection form) OR in early 2023 along with reporting the third annual report
- d) What number of students were enrolled, what number received emergency grants, and how much grant aid did the students receive by IPEDS race/ethnicity categories?

| Race/Ethnicity (IPEDS categories) | Enrolled student count (unduplicated) | Number of students who received at least one Emergency Financial Aid Grant (unduplicated) | What was the total amount of Emergency Financial Aid Grants disbursed to students through all HEERF funds? | Average HEERF Amount Awarded |
|-----------------------------------|---------------------------------------------|-------------------------------------------------------------------------------------------------------------|------------------------------------------------------------------------------------------------------------|------------------------------------|
| American Indian or Alaska | Count | Number | Amount | Amount |
| Native | 107 | 16 | \$ 13,600 | \$850.00 |
| Asian | Count | Number | Amount | Amount |
| | 510 | 21 | \$ 19.002 | \$904.86 |
| Black or African American | Count | Number | Amount | Amount |
| | 1,111 | 185 | \$ 217.819 | \$1,177.40 |
| Hispanic/Latino | Count | Number | Amount | Amount |
| | 910 | 148 | \$ 156,639 | \$1,058.37 |
| Native Hawaiian or Other | Count 61 | Number | Amount | Amount |
| Pacific Islander | | 8 | \$ 6.500 | \$812.50 |

d) What number of students were enrolled, what number received emergency grants, and how much grant aid did the students receive by IPEDS race/ethnicity categories?

| Race/Ethnicity (IPEDS categories) | Enrolled student count (unduplicated) | Number of students who received at least one Emergency Financial Aid Grant (unduplicated) | What was the total amount of Emergency Financial Aid Grants disbursed to students through all HEERF funds? | Average HEERF Amount Awarded |
|-----------------------------------|---------------------------------------------|-------------------------------------------------------------------------------------------------------------|------------------------------------------------------------------------------------------------------------|------------------------------------|
| White | Count 5,654 | Number 530 | Amount \$ 459,328 | Amount \$866.66 |
| Two or more races | Count | Number | Amount | Amount |
| | 419 | 68 | \$ 54,847 | \$806.57 |
| Race/ethnicity unknown | Count | Number | Amount | Amount |
| | 144 | 7 | \$ 6.099 | \$871.29 |
| Nonresident alien | Count | Number | Amount | Amount |
| | 26 | 1 | \$ 450 | \$450.00 |
| Students not categorized in IPEDS | Count O | Number O | Amount \$ 0 | Amaint |

Emergency Grants - Gender and Age

What percentage of students received emergency grants and how much did students receive in emergency grants by fund type and student type?

Note: In early 2022, for the second annual report covering January 1, 2021-December 31, 2021, institutions have the option of taking more time to submit answers to questions marked with a clock symbol . Institutions can submit answers to questions marked with a clock symbol in early 2022 as part of the second annual report (in alignment with the reporting schedule at the beginning of this data collection form) OR in early 2023 along with reporting the third annual report

e) • What number of students were enrolled, what number received emergency grants, and how much grant aid did the students receive by IPEDS gender categories?

| Gender/Age (IPEDS categories) | Enrolled student count (unduplicated) | Number of students who received at least one Emergency Financial Aid Grant (unduplicated) | What was the total amount of grants disbursed to students through all HEERF funds? | Average HEERF Amount Awarded |
|-------------------------------|---------------------------------------------|-------------------------------------------------------------------------------------------------------------|------------------------------------------------------------------------------------|------------------------------------|
| Men | Count | Number | Amount | Amount |
| | 3,768 | 344 | \$ 352,319 | \$1,024.18 |

e) What number of students were enrolled, what number received emergency grants, and how much grant aid did the students receive by IPEDS gender categories?

| Gender/Age (IPEDS categories) | Enrolled student count (unduplicated) | Number of students who received at least one Emergency Financial Aid Grant (unduplicated) | What was the total amount of grants disbursed to students through all HEERF funds? | Average HEERF Amount Awarded |
|-----------------------------------|---------------------------------------------|-------------------------------------------------------------------------------------------------------------|------------------------------------------------------------------------------------|------------------------------------|
| Women | Count 5,174 | Number 652 | Amount \$ 581,965 | Amount \$892.58 |
| Students not categorized in IPEDS | Count 0 | Number O | Amount \$ 0 | A |

f) What number of students were enrolled, what number received emergency grants and how much grant aid did the students receive by IPEDS age categories?

Institutions should follow IPEDS Fall enrollment guidelines (https://nces.ed.gov/ipeds/use-the-data/survey-components/8/fall-enrollment) for when to capture a student's age. For example, institutions operating on a traditional academic year calendar (semester, trimester, quarter, or 4-1-4) report Fall enrollment as of the institution's official fall reporting date or October 15. Institutions operating on a calendar that differs by program or that enrolls students on a continuous basis (referred to as program reporters) report Fall enrollment as students enrolled any time during the period August 1 and October 31.

| Ages 25 and older | Count 3,577 | Number 434 | Amount \$ 342,449 | Amount \$789.05 |
|------------------------------------------------------------------------|--------------------|---------------|----------------------|----------------------|
| Ages 24 and younger | Count 5,364 | Number 562 | Amount \$ 591,835 | Amount \$1.053.09 |
| Age not available in administrative records (e.g., IPEDS, FAFSA, etc.) | Count 1 | Number O | Amount \$ 0 | Amaint |

Institutional Expenditures

- 9) Institutional expenditures
- a) Has your institution designated HEERF program funds for a specific purpose or budget objective in future calendar years (for example, operation and maintenance of plant, academic programs, residential programs, future institutional aid)?

Yes No

1) If no, are HEERF program funds being reserved for use as needed?

Yes No

i) If no HEERF program funds are being reserved, please explain your institution's approach:

| All institutional HEERF funds h | lave been expended | |
|---------------------------------------------------------------|---------------------------------------------------------------------------------|--------------------------------------------------|
| ovide the total amount of Hi llowing categories: | EERF funds expended during the | reporting period on each of the |
| Providing additional Emerger | ncy Financial Aid Grants to stude | ents. |
| Amount in (a)(1) institutional dollars \$0.00 | Amount in (a)(2) dollars, if applicable $\$0.00$ | Amount in (a)(3) dollars, if applicable $\$0.00$ |
| Explanatory Notes | | |
| Using Emergency Financial A such as debt forgiveness, roo | id Grants to cover student outsta m, board, tuition, or fees. | anding account balances for cost |
| Amount in (a)(1) institutional dollars \$0.00 | Amount in (a)(2) dollars, if applicable $\$0.00$ | Amount in (a)(3) dollars, if applicable $\$0.00$ |
| Explanatory Notes | | |
| Indirect cost recovery/faciliti | es and administrative costs charg | ged on the grants. |
| Amount in (a)(1) institutional dollars \$ O | Amount in (a)(2) dollars, if applicable $\$$ 0 | Amount in (a)(3) dollars, if applicable $\$$ 0 |
| Explanatory Notes | | |
| Covering the cost of providing tablets, or covering the addec | g additional technology hardwar I cost of technology fees. | re to students, such as laptops or |
| Amount in (a)(1) institutional dollars \$ O | Amount in (a)(2) dollars, if applicable $\ \ \ \ \ \ \ \ \ \ \ \ \ \ \ \ \ \ \$ | Amount in (a)(3) dollars, if applicable $\$ 0 |
| Explanatory Notes | | |
| Providing or subsidizing the conline environment. | osts of high-speed internet to st | udents or faculty to transition to |
| Amount in (a)(1) institutional dollars | Amount in (a)(2) dollars, if applicable $\$ 0 | Amount in (a)(3) dollars, if applicable $\$ 0 |
| | | |

b)

Subsidizing off-campus housing costs due to dormitory closures or decisions to limit housing to one student per room; subsidizing housing costs to reduce housing density; paying for hotels or

| students who need to leave | or students who need to be isolate campus early due to coronavirus i | nfections or campus interruptions |
|-------------------------------------------------------------------------------------------------------------------------------------------------------------------------------------------------------------------------------------------------------------------------------------------------------------------------------------------------------------------------------------------------------------------------------------------------------------------------------------------------------------------------------------------------------------------------------------------------------------------------------------------------------------------------------------------------------------------------------------------------------------------------------------------------------------------------------------------------------------------------------------------------------------------------------------------------------------------------------------------------------------------------------------------------------------------------------------------------------------------------------------------------------------------------------------------------------------------------------------------------------------------------------------------------------------------------------------------------------------------------------------------------------------------------------------------------------------------------------------------------------------------------------------------------------------------------------------------------------------------------------------------------------------------------------------------------------------------------------------------------------------------------------------------------------------------------------------------------------------------------------------------------------------------------------------------------------------------------------------------------------------------------------------------------------------------------------------------------------------------------------|--------------------------------------------------------------------------------------------------------------|-----------------------------------------------------|
| amount in (a)(1) institutional dollars G O | Amount in (a)(2) dollars, if applicable $$12,715.44$ | Amount in (a)(3) dollars, if applicable \$ 0 |
| Explanatory Notes | | |
| _ | reduce density in eating facilities, e operations to accommodate socia | to provide pre-packaged meals, or al distancing. |
| Amount in (a)(1) institutional dollars 5 161.85 | Amount in (a)(2) dollars, if applicable $\$ 0 | Amount in (a)(3) dollars, if applicable $\$ 0 |
| | | |
| Explanatory Notes | | |
| Costs related to operating a | additional class sections to enable increasing campus hours of opera | social distancing, such as those for tions. |
| Costs related to operating a niring more instructors and | | _ |
| Costs related to operating a | increasing campus hours of opera Amount in (a)(2) dollars, if applicable | tions. Amount in (a)(3) dollars, if applicable |
| Costs related to operating a niring more instructors and amount in (a)(1) institutional dollars of the control of the cost of | Amount in (a)(2) dollars, if applicable \$0 Ons. de disinfecting and cleaning of dorms and other contents. | tions. Amount in (a)(3) dollars, if applicable |
| Costs related to operating a siring more instructors and mount in (a)(1) institutional dollars to 0 Explanatory Notes Campus safety and operational dollars of cluding costs or expenses related to the quipment (PPE), purchases of cleaning | Amount in (a)(2) dollars, if applicable \$0 Ons. de disinfecting and cleaning of dorms and other contents. | Amount in (a)(3) dollars, if applicable \$ 0 |

Purchasing, leasing, or renting additional instructional equipment and supplies (such as laboratory equipment or computers) to reduce the number of students sharing equipment or

Amount in (a)(1) institutional dollars \$0

Amount in (a)(2) dollars, if applicable \$ 0

supplies during a single class period and to provide time for disinfection between uses.

Amount in (a)(3) dollars, if applicable \$ 0

Explanatory Notes

Purchasing faculty and staff training in online instruction; or paying additional funds to staff who are providing training in addition to their regular job responsibilities.

| Amount in (a)(1) institutional dollars \$ 3,114,296.74 Amount in (a)(2) dollars, if applicable \$ 0 Amount in (a)(3) dollars, if applicable \$ 0 Explanatory Notes Other Uses of (a)(1) Institutional Portion funds. Amount in (a)(1) institutional dollars | Explanatory Notes | | |
|-----------------------------------------------------------------------------------------------------------------------------------------------------------------------------------------------------------------------------------------------------------------------------------------------------------------------------------------------------------------------------------------------------------------------------------------------------------------------------------------------------------------------------------------------------------------------------------------------------------------------------------------------------------------------------------------------------------------------------------------------------------------------------------------------------------------------------------------------------------------------------------------------------------------------------------------------------------------------------------------------------------------------------------------------------------------------------------------------------------------------------------------------------------------------------------------------------------------------------------------------------------------------------------------------------------------------------------------------------------------------------------------------------------------------------------------------------------------------------------------------------------------------------------------------------------------------------------------------------------------------------------------------------------------------------------------------------------------------------------------------------------------------------------------------------------------------------------------------------------------------------------------------------------------------------------------------------------------------------------------------------------------------------------------------------------------------------------------------------------------------------------------|--------------------------------------------------------------|----------------------------------------------------------------------------------------|-----------------------------------------------------------------|
| Amount in (a)(1) institutional dollars \$ 395,626.89 Amount in (a)(2) dollars, if applicable \$ 100,474.81 Amount in (a)(3) dollars, if applicable \$ 0 Explanatory Notes Amount in (a)(2) dollars, if applicable \$ 0 Amount in (a)(3) dollars, if applicable \$ 0 Amount in (a)(3) dollars, if applicable \$ 0 Amount in (a)(1) institutional dollars \$ 0 Amount in (a)(2) dollars, if applicable \$ 0 Amount in (a)(3) dollars, if applicable \$ 0 Explanatory Notes Conducting direct outreach to financial aid applicants about the opportunity to receive a inancial aid adjustment due to the recent unemployment of a family member or independent of a family me | | | _ |
| Implementing evidence-based practices to monitor and suppress coronavirus in accordance public health guidelines. Including funding to cover the cost of vaccine distribution. Amount in (a)(1) institutional dollars Amount in (a)(2) dollars, if applicable \$ 0 Explanatory Notes Conducting direct outreach to financial aid applicants about the opportunity to receive a financial aid adjustment due to the recent unemployment of a family member or independent student, or other circumstances, described in section 479A of the Higher Education Act of Amount in (a)(1) institutional dollars Amount in (a)(1) institutional dollars Amount in (a)(2) dollars, if applicable Explanatory Notes Replacing lost revenue from all sources. Please see the Department's HEERF Lost Revenue FAQs (March 19, 2021) for more information regarding what may be appropriancluded in an estimate of lost revenue. Amount in (a)(1) institutional dollars \$ 0 Amount in (a)(2) dollars, if applicable \$ 0 Amount in (a)(1) institutional dollars | Amount in (a)(1) institutional dollars | Amount in (a)(2) dollars, if applicable | Amount in (a)(3) dollars, if applicable |
| public health guidelines. Including funding to cover the cost of vaccine distribution. Amount in (a)(1) institutional dollars \$ 0 \$ 0 \$ 0 \$ 0 \$ 0 \$ 0 \$ 0 \$ 0 \$ 0 \$ | Explanatory Notes | | |
| Explanatory Notes Conducting direct outreach to financial aid applicants about the opportunity to receive a financial aid adjustment due to the recent unemployment of a family member or independe student, or other circumstances, described in section 479A of the Higher Education Act of Amount in (a)(1) institutional dollars Amount in (a)(2) dollars, if applicable Explanatory Notes Replacing lost revenue from all sources. Please see the Department's HEERF Lost Revenue FAQs (March 19, 2021) for more information regarding what may be appropriately applicable and an estimate of lost revenue. Amount in (a)(1) institutional dollars Amount in (a)(1) institutional dollars 3,114,296,74 Amount in (a)(1) institutional dollars The policiable and th | oublic health guidelines. | | ess coronavirus in accordance w |
| Conducting direct outreach to financial aid applicants about the opportunity to receive a financial aid adjustment due to the recent unemployment of a family member or independe student, or other circumstances, described in section 479A of the Higher Education Act of Amount in (a)(1) institutional dollars Amount in (a)(2) dollars, if applicable O Explanatory Notes Replacing lost revenue from all sources. Please see the Department's HEERF Lost Revenue FAQs (March 19, 2021) for more information regarding what may be appropriancluded in an estimate of lost revenue. Amount in (a)(1) institutional dollars Amount in (a)(2) dollars, if applicable \$ 0 Explanatory Notes Other Uses of (a)(1) Institutional Portion funds. Amount in (a)(1) institutional dollars \$ 0 | | | |
| Amount in (a)(1) institutional dollars Amount in (a)(2) dollars, if applicable \$0 Explanatory Notes Replacing lost revenue from all sources. Please see the Department's HEERF Lost Revenue FAQs (March 19, 2021) for more information regarding what may be appropriate included in an estimate of lost revenue. Amount in (a)(1) institutional dollars \$0 Amount in (a)(2) dollars, if applicable \$0 Explanatory Notes Amount in (a)(1) institutional dollars \$0 Amount in (a)(2) dollars, if applicable \$0 Amount in (a)(3) dollars, if applicable \$0 Check the department's HEERF Lost Revenue FAQs (March 19, 2021) for more information regarding what may be appropriate included in an estimate of lost revenue. Amount in (a)(1) institutional dollars \$0 Amount in (a)(2) dollars, if applicable \$0 \$0 Check the Higher Education Act of the Highe | Explanatory Notes | | |
| Explanatory Notes Replacing lost revenue from all sources. Please see the Department's HEERF Lost Revenue FAQs (March 19, 2021) for more information regarding what may be appropriate included in an estimate of lost revenue. Amount in (a)(1) institutional dollars \$ 3,114,296.74 Amount in (a)(2) dollars, if applicable \$ 0 Explanatory Notes Other Uses of (a)(1) Institutional Portion funds. Amount in (a)(1) institutional dollars \$ 0 | financial aid adjustment due student, or other circumstan | to the recent unemployment of a ces, described in section 479A of | family member or independent the Higher Education Act of 196 |
| Replacing lost revenue from all sources. Please see the Department's HEERF Lost Revenue FAQs (March 19, 2021) for more information regarding what may be appropriate included in an estimate of lost revenue. Amount in (a)(1) institutional dollars Amount in (a)(2) dollars, if applicable Amount in (a)(3) dollars, if applicable \$ 3,114,296.74 \$ 0 Explanatory Notes Other Uses of (a)(1) Institutional Portion funds. Amount in (a)(1) institutional dollars \$ 0 | | | |
| Please see the Department's HEERF Lost Revenue FAQs (March 19, 2021) for more information regarding what may be appropriate included in an estimate of lost revenue. Amount in (a)(1) institutional dollars Amount in (a)(2) dollars, if applicable Amount in (a)(3) dollars, if applicable \$ 0 Explanatory Notes Other Uses of (a)(1) Institutional Portion funds. Amount in (a)(1) institutional dollars Other Uses of (a)(1) Institutional Portion funds. | Explanatory Notes | | |
| Other Uses of (a)(1) Institutional Portion funds. Amount in (a)(1) institutional dollars \$ 0 | _ | Revenue FAQs (March 19, 2021) for more info Amount in (a)(2) dollars, if applicable | Amount in (a)(3) dollars, if applicable |
| Other Uses of (a)(1) Institutional Portion funds. Amount in (a)(1) institutional dollars \$ 0 Explanatory Notes | Explanatory Notes | | |
| Explanatory Notes | Amount in (a)(1) institutional dollars | onal Portion funds. | |
| | Explanatory Notes | | |

Other uses of (a)(2) or (a)(3) funds, if applicable.

Explanatory Notes

Annual Institutional Expenditures for each Program

Amount in (a)(1) institutional dollars \$4,387,989.00

Amount in (a)(2) dollars, if applicable \$113,670.00

\$0.00

Amount in (a)(3) dollars, if applicable

Total of Institutional Annual Expenditures

Amount in all institutional dollars \$4,501,659.00

Lost Revenue

Estimate how much of the lost revenue reported above came from revenue lost from each of the following sources:

These categories are the categories described in Question 3 of the HEERF Lost Revenue FAQs (March 19, 2021, available at https://www2.ed.gov/about/offices/list/ope/heerflostrevenuefaqs.pdf).

Academic Resources

Estimated Amount \$0

Unpaid student accounts receivable or other student account debts (including tuition, fees, and institutional charges)

Room and board Estimated Amount \$84,930.17

Enrollment declines, including reduced tuition, fees, and institutional charges Estimated Amount

\$ 2,631,429.66

Supported research Estimated Amount \$0

Summer terms and

camps

Estimated Amount \$0

Auxiliary services

sources Estimated Amount

\$0

Estimated Amount

\$0

Cancelled ancillary

events Estimated Amount \$ 273,157.74

Estimated Amount

\$0

Disruption of food

service Estimated Amount \$0

Dormitory services Estimated Amount

\$0

Childcare services Estimated Amount

\$0

Use of facilities or venues, including external events such as weddings, receptions, or conferences (other than facilities associated with sectarian instruction or religious worship)

Bookstore revenue Estimated Amount \$ 124,779.17

Parking revenue Estimated Amount \$ 0 Lease revenue
Estimated Amount
\$ 0

Royalties Estimated Amount \$ 0 Other operating revenue
Estimated Amount \$ 0

Total (a)(1) lost revenue funds

Total (a)(2) lost revenue funds

Total (a)(3) lost revenue funds

TOTAL LOST REVENUE HEERF

\$3,114,296.74

\$0

\$0

\$3,114,296.74

Estimated amounts need to sum to amounts reported in 9b

Enrollment - Academic

10) Provide the unduplicated count of students who were enrolled at least once as a degree/certificate seeking student within the reporting period and their enrollment status at the end reporting period. The three statuses (completed, withdrawn, and still enrolled) need to add up to the total number of students enrolled.

Calendar year 2021: Enrollment status for all degree/certificate seeking students

a) Complete the following table for the applicable reporting period

| | Number of degree/certificate seeking students | Number of degree/certificate seeking students who completed a program at your institution during the reporting period | Number of degree/certificate seeking students who did not complete during the reporting period but were still enrolled at your institution (i.e., last enrollment record at the end of the reporting | Number of degree/certificate seeking students who did not complete and withdrew from your institution (i.e., no completion record during the reporting period and the last enrollment record at the end |
|----------------------------------------------------------------------------------------------------------------------------------|-----------------------------------------------------|--------------------------------------------------------------------------------------------------------------------------------------------|------------------------------------------------------------------------------------------------------------------------------------------------------------------------------------------------------|---------------------------------------------------------------------------------------------------------------------------------------------------------------------------------------------------------|
| Academic level UNDERGRADUATE STUDENTS For students in both undergraduate and graduate categories, classify as a graduate student | Number 3.714 | Number 277 | Number 2.295 | Number 1.142 |

| Academic level GRADUATE STUDENTS For students in both undergraduate and graduate categories, classify as a graduate student | Number | Number | Number | Number |
|------------------------------------------------------------------------------------------------------------------------------------------------------------------------------------------------------------------|--------|--------|--------|--------|
| | O | O | O | O |
| Pell grant status (undergraduates only) PELL GRANT RECIPIENTS Designate the student as a Pell grant recipient if the student was a Pell grant recipient at any time within the applicable reporting period | Number | Number | Number | Number |
| | 999 | 85 | 702 | 212 |
| Pell grant status (undergraduates only) NON-PELL GRANT RECIPIENTS Designate the student as a Pell grant recipient if the student was a Pell grant recipient at any time within the applicable reporting period | Number | Number | Number | Number |
| | 2,715 | 192 | 1,593 | 930 |
| Enrollment intensity PART-TIME For students who had multiple enrollment intensities, classify as full-time | Number | Number | Number | Number |
| | 3,191 | 239 | 1,835 | 1.117 |
| Enrollment intensity FULL-TIME For students who had multiple enrollment intensities, classify as full-time | Number | Number | Number | Number |
| | 523 | 38 | 460 | 25 |

Calendar year 2020: Enrollment status for all degree/certificate seeking students •

.

b) Complete the following table

| | Number of degree/certificate seeking students enrolled during the calendar year | Number of degree/certificate seeking students who completed a program at your institution during the calendar year | Number of degree/certificate seeking students who did not complete calendar year but were still enrolled at your institution (i.e., last enrollment record at the end of the calendar year is not a withdraw record) | Number of degree/certificate seeking students who did not complete calendar year and withdrew from your institution (i.e., no completion record and the last enrollment record at the end of the calendar year is a withdraw record) |
|------------------------------------------------------------------------------------------------------------------------------------------------------------------------------------------------------------------|---------------------------------------------------------------------------------------------|--------------------------------------------------------------------------------------------------------------------------------------|----------------------------------------------------------------------------------------------------------------------------------------------------------------------------------------------------------------------|--------------------------------------------------------------------------------------------------------------------------------------------------------------------------------------------------------------------------------------|
| Academic level UNDERGRADUATE STUDENTS For students in both undergraduate and graduate categories, classify as a graduate student | Number | Number | Number | Number |
| | 3,489 | 253 | 2,089 | 1.147 |
| Academic level GRADUATE STUDENTS For students in both undergraduate and graduate categories, classify as a graduate student | Number | Number | Number | Number |
| | O | O | O | O |
| Pell grant status (undergraduates only) PELL GRANT RECIPIENTS Designate the student as a Pell grant recipient if the student was a Pell grant recipient at any time within the applicable reporting period | Number | Number | Number | Number |
| | 786 | 49 | 517 | 220 |
| Pell grant status (undergraduates only) NON-PELL GRANT RECIPIENTS Designate the student as a Pell grant recipient if the student was a Pell grant recipient at any time within the applicable reporting period | Number | Number | Number | Number |
| | 2.703 | 204 | 1,572 | 927 |
| Enrollment intensity PART-TIME For students who had multiple enrollment intensities, classify as full-time | Number | Number | Number | Number |
| | 3,168 | 234 | 1,809 | 1,125 |

Enrollment intensity
FULL-TIME

For students who had multiple enrollment intensities, classify as full-time Number 321

Number

Number 280 Number 22

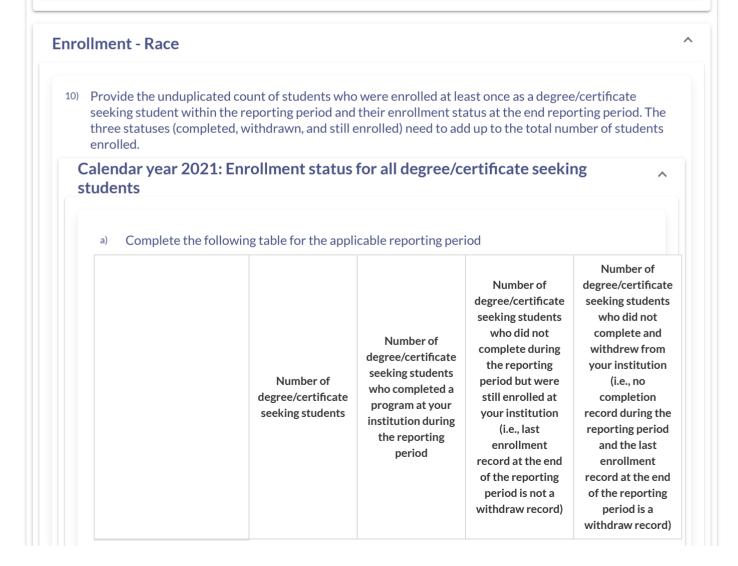
Calendar year 2019: Enrollment status for all degree/certificate seeking students •

^

c) Complete the following table

| | Number of degree/certificate seeking students enrolled during the calendar year | Number of degree/certificate seeking students who completed a program at your institution during the calendar year | Number of degree/certificate seeking students who did not complete calendar year but were still enrolled at your institution (i.e., last enrollment record at the end of the calendar year is not a withdraw record) | Number of degree/certificate seeking students who did not complete calendar year and withdrew from your institution (i.e., no completion record and the last enrollment record at the end of the calendar year is a withdraw record) |
|--------------------------------------------------------------------------------------------------------------------------------------------------------------------------------------------------------------|---------------------------------------------------------------------------------------------|--------------------------------------------------------------------------------------------------------------------------------------|----------------------------------------------------------------------------------------------------------------------------------------------------------------------------------------------------------------------|--------------------------------------------------------------------------------------------------------------------------------------------------------------------------------------------------------------------------------------|
| Academic level UNDERGRADUATE STUDENTS For students in both undergraduate and graduate categories, classify as a graduate student | Number | Number | Number | Number |
| | 3,045 | 192 | 1,884 | 969 |
| Academic level GRADUATE STUDENTS For students in both undergraduate and graduate categories, classify as a graduate student | Number | Number | Number | Number |
| | O | O | O | O |
| Pell grant status (undergraduates only) PELL GRANT RECIPIENTS Designate the student as a Pell grant recipient if the student was a Pell grant recipient at any time within the applicable reporting period | Number | Number | Number | Number |
| | 719 | 50 | 502 | 167 |

| Pell grant status (undergraduates only) NON-PELL GRANT RECIPIENTS Designate the student as a Pell grant recipient if the student was a Pell grant recipient at any time within the applicable reporting period | Number | Number | Number | Number |
|------------------------------------------------------------------------------------------------------------------------------------------------------------------------------------------------------------------|--------|--------|--------|--------|
| | 2,326 | 142 | 1,382 | 802 |
| Enrollment intensity PART-TIME For students who had multiple enrollment intensities, classify as full-time | Number | Number | Number | Number |
| | 2,769 | 176 | 1.641 | 952 |
| Enrollment intensity FULL-TIME For students who had multiple enrollment intensities, classify as full-time | Number | Number | Number | Number |
| | 276 | 16 | 243 | 17 |



| Race/ethnicity (IPEDS categories) AMERICAN INDIAN OR ALASKA NATIVE | Number | Number | Number | Number |
|------------------------------------------------------------------------------|--------|--------|--------|--------|
| | 62 | 7 | 32 | 23 |
| Race/ethnicity (IPEDS categories) ASIAN | Number | Number | Number | Number |
| | 122 | 5 | 73 | 44 |
| Race/ethnicity (IPEDS categories) BLACK OR AFRICAN AMERICAN | Number | Number | Number | Number |
| | 605 | 43 | 334 | 228 |
| Race/ethnicity (IPEDS categories) HISPANIC/LATINO | Number | Number | Number | Number |
| | 494 | 37 | 308 | 149 |
| Race/ethnicity (IPEDS categories) NATIVE HAWAIIAN OR OTHER PACIFIC ISLANDER | Number | Number | Number | Number |
| | 30 | 2 | 21 | 7 |
| Race/ethnicity (IPEDS categories) WHITE | Number | Number | Number | Number |
| | 2,143 | 175 | 1,359 | 609 |
| Race/ethnicity (IPEDS categories) TWO OR MORE RACES | Number | Number | Number | Number |
| | 216 | 3 | 148 | 65 |
| Race/ethnicity (IPEDS categories) RACE/ETHNICITY UNKNOWN | Number | Number | Number | Number |
| | 39 | 5 | 18 | 16 |
| Race/ethnicity (IPEDS categories) NONRESIDENT ALIEN | Number | Number | Number | Number |
| | 3 | O | 2 | 1 |

Calendar year 2020: Enrollment status for all degree/certificate seeking students •

b) Complete the following table

| | Number of degree/certificate seeking students enrolled during the calendar year | Number of degree/certificate seeking students who completed a program at your institution during the calendar year | Number of degree/certificate seeking students who did not complete calendar year but were still enrolled at your institution (i.e., last enrollment record at the end of the calendar year is not a withdraw record) | Number of degree/certificate seeking students who did not complete calendar year and withdrew from your institution (i.e., no completion record and the last enrollment record at the end of the calendar year is a withdraw record) |
|------------------------------------------------------------------------------|---------------------------------------------------------------------------------------------|--------------------------------------------------------------------------------------------------------------------------------------|----------------------------------------------------------------------------------------------------------------------------------------------------------------------------------------------------------------------|--------------------------------------------------------------------------------------------------------------------------------------------------------------------------------------------------------------------------------------|
| Race/ethnicity (IPEDS categories) AMERICAN INDIAN OR ALASKA NATIVE | Number | Number | Number | Number |
| | 53 | 5 | 32 | 16 |
| Race/ethnicity (IPEDS categories) ASIAN | Number | Number | Number | Number |
| | 115 | 6 | 65 | 44 |
| Race/ethnicity (IPEDS categories) BLACK OR AFRICAN AMERICAN | Number | Number | Number | Number |
| | 574 | 42 | 332 | 200 |
| Race/ethnicity (IPEDS categories) HISPANIC/LATINO | Number | Number | Number | Number |
| | 423 | 30 | 268 | 125 |
| Race/ethnicity (IPEDS categories) NATIVE HAWAIIAN OR OTHER PACIFIC ISLANDER | Number | Number | Number | Number |
| | 24 | 3 | 14 | 7 |
| Race/ethnicity (IPEDS categories) WHITE | Number | Number | Number | Number |
| | 2,066 | 153 | 1,225 | 688 |
| Race/ethnicity (IPEDS categories) TWO OR MORE RACES | Number | Number | Number | Number |
| | 206 | 11 | 140 | 55 |
| Race/ethnicity (IPEDS categories) RACE/ETHNICITY UNKNOWN | Number | Number | Number | Number |
| | 26 | 3 | 12 | 11 |

| Race/ethnicity (IPEDS categories) NONRESIDENT ALIEN | Number | Number | Number | Number |
|------------------------------------------------------|--------|--------|--------|--------|
| | 2 | O | 1 | 1 |

Calendar year 2019: Enrollment status for all degree/certificate seeking students •

^

c) Complete the following table

| | Number of degree/certificate seeking students enrolled during the calendar year | Number of degree/certificate seeking students who completed a program at your institution during the calendar year | Number of degree/certificate seeking students who did not complete calendar year but were still enrolled at your institution (i.e., last enrollment record at the end of the calendar year is not a withdraw record) | Number of degree/certificate seeking students who did not complete calendar year and withdrew from your institution (i.e., no completion record and the last enrollment record at the end of the calendar year is a withdraw record) |
|---------------------------------------------------------------------|---------------------------------------------------------------------------------------------|--------------------------------------------------------------------------------------------------------------------------------------|----------------------------------------------------------------------------------------------------------------------------------------------------------------------------------------------------------------------|--------------------------------------------------------------------------------------------------------------------------------------------------------------------------------------------------------------------------------------|
| Race/ethnicity (IPEDS categories) AMERICAN INDIAN OR ALASKA NATIVE | Number | Number | Number | Number |
| | 42 | 2 | 27 | 13 |
| Race/ethnicity (IPEDS categories) ASIAN | Number | Number | Number | Number |
| | 95 | 2 | 59 | 34 |
| Race/ethnicity (IPEDS categories) BLACK OR AFRICAN AMERICAN | Number | Number | Number | Number |
| | 520 | 35 | 300 | 185 |
| Race/ethnicity (IPEDS categories) HISPANIC/LATINO | Number | Number | Number | Number |
| | 339 | 21 | 209 | 109 |

| Race/ethnicity (IPEDS categories) NATIVE HAWAIIAN OR OTHER PACIFIC ISLANDER | Number | Number | Number | Number |
|------------------------------------------------------------------------------|--------|--------|--------|--------|
| | 25 | 2 | 13 | 10 |
| Race/ethnicity (IPEDS categories) WHITE | Number | Number | Number | Number |
| | 1,826 | 125 | 1.157 | 544 |
| Race/ethnicity (IPEDS categories) TWO OR MORE RACES | Number | Number | Number | Number |
| | 161 | 4 | 97 | 60 |
| Race/ethnicity (IPEDS categories) RACE/ETHNICITY UNKNOWN | Number | Number | Number | Number |
| | 37 | 1 | 22 | 14 |
| Race/ethnicity (IPEDS categories) NONRESIDENT ALIEN | Number | Number | Number | Number |
| | O | O | O | O |

Enrollment - Gender/Age

10) Provide the unduplicated count of students who were enrolled at least once as a degree/certificate seeking student within the reporting period and their enrollment status at the end reporting period. The three statuses (completed, withdrawn, and still enrolled) need to add up to the total number of students enrolled.

Calendar year 2021: Enrollment status for all degree/certificate seeking students

a) Complete the following table for the applicable reporting period

| | Number of degree/certificate seeking students | Number of degree/certificate seeking students who completed a program at your institution during the reporting period | Number of degree/certificate seeking students who did not complete during the reporting period but were still enrolled at your institution (i.e., last enrollment record at the end of the reporting period is not a withdraw record) | Number of degree/certificate seeking students who did not complete and withdrew from your institution (i.e., no completion record during the reporting period and the last enrollment record at the end of the reporting period is a withdraw record) |
|------------------------------------------------------------------------------------------------|-----------------------------------------------------|--------------------------------------------------------------------------------------------------------------------------------------------|---------------------------------------------------------------------------------------------------------------------------------------------------------------------------------------------------------------------------------------|-------------------------------------------------------------------------------------------------------------------------------------------------------------------------------------------------------------------------------------------------------|
| Gender (IPEDS categories) WOMEN | Number | Number | Number | Number |
| | 2,121 | 132 | 1,368 | 621 |
| Gender (IPEDS categories) MEN | Number | Number | Number | Number |
| | 1,593 | 145 | 927 | 521 |
| Age (IPEDS categories) AGES 25 AND OLDER | Number | Number | Number | Number |
| | 1,693 | 183 | 881 | 629 |
| Age (IPEDS categories) AGES 24 AND YOUNGER | Number | Number | Number | Number |
| | 2,021 | 94 | 1,414 | 513 |
| Age (IPEDS categories) AGE NOT AVAILABLE IN ADMINISTRATIVE RECORDS (E.G., IPEDS, FAFSA, ETC.) | Number | Number | Number | Number |
| | O | O | O | O |

Calendar year 2020: Enrollment status for all degree/certificate seeking students •

b) Complete the following table

| | Number of degree/certificate seeking students enrolled during the calendar year | Number of degree/certificate seeking students who completed a program at your institution during the calendar year | Number of degree/certificate seeking students who did not complete calendar year but were still enrolled at your institution (i.e., last enrollment record at the end of the calendar year is not a withdraw record) | Number of degree/certificate seeking students who did not complete calendar year and withdrew from your institution (i.e., no completion record and the last enrollment record at the end of the calendar year is a withdraw record) |
|------------------------------------------------------------------------------------------------|---------------------------------------------------------------------------------------------|--------------------------------------------------------------------------------------------------------------------------------------|----------------------------------------------------------------------------------------------------------------------------------------------------------------------------------------------------------------------|--------------------------------------------------------------------------------------------------------------------------------------------------------------------------------------------------------------------------------------|
| Gender (IPEDS categories) WOMEN | Number | Number | Number | Number |
| | 1,930 | 123 | 1,206 | 601 |
| Gender (IPEDS categories) MEN | Number | Number | Number | Number |
| | 1,559 | 130 | 883 | 546 |
| Age (IPEDS categories) AGES 25 AND OLDER | Number | Number | Number | Number |
| | 1,746 | 162 | 962 | 622 |
| Age (IPEDS categories) AGES 24 AND YOUNGER | Number | Number | Number | Number |
| | 1,743 | 91 | 1,127 | 525 |
| Age (IPEDS categories) AGE NOT AVAILABLE IN ADMINISTRATIVE RECORDS (E.G., IPEDS, FAFSA, ETC.) | Number | Number | Number | Number |
| | O | O | O | O |

Calendar year 2019: Enrollment status for all degree/certificate seeking students •

c) Complete the following table

| | Number of degree/certificate seeking students enrolled during the calendar year | Number of degree/certificate seeking students who completed a program at your institution during the calendar year | Number of degree/certificate seeking students who did not complete calendar year but were still enrolled at your institution (i.e., last enrollment record at the end of the calendar year is not a withdraw record) | Number of degree/certificate seeking students who did not complete calendar year and withdrew from your institution (i.e., no completion record and the last enrollment record at the end of the calendar year is a withdraw record) |
|------------------------------------------------------------------------------------------------|---------------------------------------------------------------------------------------------|--------------------------------------------------------------------------------------------------------------------------------------|----------------------------------------------------------------------------------------------------------------------------------------------------------------------------------------------------------------------|--------------------------------------------------------------------------------------------------------------------------------------------------------------------------------------------------------------------------------------|
| Gender (IPEDS categories) WOMEN | Number 1,800 | Number 96 | Number 1,117 | Number 587 |
| Gender (IPEDS categories) MEN | Number | Number | Number | Number |
| | 1,245 | 96 | 767 | 382 |
| Age (IPEDS categories) AGES 25 AND OLDER | Number | Number | Number | Number |
| | 1,647 | 147 | 917 | 583 |
| Age (IPEDS categories) AGES 24 AND YOUNGER | Number | Number | Number | Number |
| | 1,398 | 45 | 967 | 386 |
| Age (IPEDS categories) AGE NOT AVAILABLE IN ADMINISTRATIVE RECORDS (E.G., IPEDS, FAFSA, ETC.) | Number | Number | Number | Number |
| | O | O | O | O |

FTE Positions ^

Provide the number of full-time equivalent (FTE) positions as of the listed reporting dates by IPEDS categories. (The number of FTE positions includes all staff regardless of whether the position is funded by Federal, State, local, or other funds—including instructional and non-instructional staff and contractors—and equals the sum of the number of full-time positions plus the full-time equivalent of the number of part-time positions).

Instructional Staff

An occupational category that is comprised of staff who are either: 1) Primarily Instruction or 2) Instruction combined with research and/or public service. The intent of the Instructional Staff category is to include all individuals whose primary occupation includes instruction at the institution.

