

# Cougar Basketball 2013-2014

Barton Community College Great Bend, KS



## **TABLE OF CONTENTS**

#### **GENERAL INFORMATION**

- 3 Media Coverage
- **4 Athletic Department**
- **5 Sports Medicine**
- 6-7 Facilities

### **13-14 MEN'S BASKETBALL**

- 8 Snapshots
- 9 Roster
- 10 Head Coach Craig Fletchall
- 11 Asst. Coach Matt Hundley
- 12-23 Players

### **MEN'S HISTORY & RECORDS**

- 24 Beyond Barton
- 25 All-Americans
- 26-27 Individual Records
- 28-29 Team Records
  - **30 Coaching Records**

### **COUGAR NATION**

- 31 The College
- 32 Cheer & Dance
- 33 Booster Club

### **13-14 WOMEN'S BASKETBALL**

- 34 Snapshots
- 35 Roster
- 36 Head Coach Carter Kruger Asst. Coach Alan Clark
- 37-49 Players

#### **WOMEN'S HISTORY & RECORDS**

- 50-51 Individual Records
- 52-53 Team Records
  - **54 Coaching Records**

### **AFFILIATIONS & OPPONENTS**

**55 KJCCC & NJCAA** 

56-59 Conference Opponents & Predictions

### **TEAM PHOTOS & SCHEDULES**

60 2012-13 in Review

61 2013-14 Team Photos

62-63 2013-14 Schedules

### **ATHLETIC OFFICE:**

Main Office / Ticket Information: (620) 792-9377 or 800-574-8153

Athletic Department Fax: (620) 786-1161

Website:

http://www.BartonSports.com

#### **OTHER CONTACTS:**

Dr. Carl Heilman, College President (620) 792-9302

Trevor Rolfs, Athletic Director (620) 792-9378

Todd Moore, Asst A.D. & Sports Info Dir. (620) 792-9310

Stefanie Herter, Administrative Asst. (620) 792-9377

Ken Henderson, Head Athletic Trainer (620) 792-9371

Joe Pettitt, Assistant Athletic Trainer (620) 786-1149

## **ABOUT BARTON:**

Founded: 1965 Opened: 1969

Enrollment: 6,252

**Location:** Great Bend, Kansas **City Population:** 15,923

Home Gym: Barton Gymnasium

Seating: 2200 Mascot:: Cougars

Colors: Royal Blue and Light Gold

Conference: www.kjccc.org KJCCC - West Division

Kansas Jayhawk Community College Conference

National: www.njcaa.org NJCAA - Division I

National Junior College Athletic Association

The 2013-14 Barton Basketball Media Guide was produced, researched, and designed by Todd Moore, Sports Information Director, and Brooke Thompson, Fitness Facilities & Recruiting Coordinator. Printing done by Rod Knoblich and the Barton Print Shop.

Photos provided by and courtesy of Barton Sports Information and Public Relations Departments, Everett Royer of KSportImages.com, University of Alabama, and St. Bonaventure University.

### Notice of Non-discrimination

To provide equal employment, advancement and learning opportunities to all individuals, employment and student admission decisions at Barton will be based on merit, qualifications, and abilities. Barton County Community College does not discriminate on the basis of race, color, national origin, sex, disability, age or any characteristic protected by law in all aspects of employment and admission in its education programs or activities. Any person having inquiries concerning Barton County Community College's non-discrimination compliance policy, including the application of Equal Opportunity Employment, Titles IV, VI, VII, IX, Section 504 and the implementing regulations, is directed to contact the College's Compliance Officer, Barton County Community College, Room A-123, Great Bend, Kansas 67530 (620) 792-9234. Any person may also contact the Director, Office of Civil Rights, U.S. Department of Education, Washington, DC 20201.

www.BartonSports.com

## **Cougar Athletics Coverage**

## **Social Media Sites:**



**Facebook:** (Notifications, news, and photos)

www.facebook.com/bartonsports



Twitter: (Notifications, news, and photos)

www.twitter.com/bartonsports



YouTube: (Videos)



www.youtube.com/bartonsports



Flickr: (Photos)

www.flickr.com/bartonsports



NJCAA TV: (Live and archived internet broadcasts)

www.njcaatv.com/bartonsports

Follow the Cougars year-round

www.BartonSports.com





Play-by-Play action with Steve Webster & Cole Reif

Local Radio: 104.3 FM

Internet:

www.greatbendpost.com or www.njcaatv.com/bartonsports









**Cole Reif** 

GREAT BEND POST

## **MEDIA INFORMATION:**

## Newspaper:

Local / Area:

Great Bend Tribune: (620) 792-1211 Ellinwood Leader: (620) 564-3116 Hoisington Dispatch: (620) 653-4154 Larned Tiller & Toiler: (620) 285-3111

Statewide:

The Hutchinson News: (620) 694-5700 The Wichita Eagle: (316) 268-6000

### Radio:

Eagle Radio: (620) 792-3647 Post Rock Radio: (785) 222-3400 Rocking M Radio: (620) 792-7108

### Other Media Sites:

Great Bend Post: www.greatbendpost.com Great Bend Tribune: www.gbtribune.com

## **Athletic Department**



**Trevor Rolfs** Athletic Director



**Todd Moore** Asst. Athletic Director Sports Info Director

**MEN'S SOCCER** 



**Brooke Thompson** Fitness Facilities **Recruiting Coordinator** 

**WOMEN'S SOCCER** 

**BASEBALL** 



**Brent Biggs** Head Baseball Assistant Baseball



(not pictured)



Stephanie Joiner Head Cheer

GOLF (M & W)



**Doug Kaiser** Head Coach

**Kevin Kewley** Head Men's Soccer



**Aaron Avila** Head Women's Soccer

**SOFTBALL** 



**Marc Benjamin** Head Softball



**Katie Olinger** Assistant Softball

## TENNIS (M & W)



Lyle Stickney **Head Tennis** 



**David Schenek** Head Track & Field

STUDENT WORKERS

## TRACK and FIELD / CROSS COUNTRY



**Dior Lowry** Assistant Track & Field



**Parker Cowles** Asst T&F / Cross Country

### **VOLLEYBALL**



**Phil Shoemaker** Head Volleyball



**Kelsey Boyles** Assistant Volleyball



**Brandon Smith** Game Mamt / Stats



Sara Schmitt Photographer



**Brett Roberts** Videographer



**Jeff Corpening** Videographer

## **Sports Medicine / Training Room**



The Barton Sports
Medicine department
has two Kansas licensed
and nationally certified
Athletic Trainers aided by
a team of over 20 student
athletic trainers.

Head Athletic Trainer
Ken Henderson
MS, LAT, ATC
(32nd Season)



Asst. Athletic Trainer

Joe Pettitt

LAT, ATC

(2nd Season)





Barton Sports Medicine's Training Room features certified Athletic Training staff and the latest in Injury prevention, care, and rehabilitation equipment and knowledge.



Women's Basketball Student Athletic Trainer

**Danielle Stewart** 



Men's Basketball Student Athletic Trainers

**Maris Delgadillo** 







## Cougar Facilities

## Kirkman Activity Center

The Kirkman Activity
Center is a multi-purpose
facility with eight basketball
goals, three court options,
and offers strength and
conditioning training with
newly renovated weight

room and wellness centers equipped with the latest fitness machines.

\*Facility renovation will be completed in Spring 2014


in wellness center

## Weight Room



View looking north in weight room





View looking south in wellness center







View looking south in wellness center





# Cougar Basketball





#3 Trey Unrau





#15 Darius Gibson



#22 Tyler Corley



#23 Deriece Parks



#24 Isaac Williams



#31 Raheem Johnson



#33 Travell Reobinson



#34 Tyler Chambers



#35 Montrell McKenzie



#42 Rashawn Walker

Managers: Billy Day **Daniel Gunder Dylan Peter** 



Redshirt **Ethan Henderson** 



**Craig Fletchall Head Coach** 



**Matt Hundley Assistant Coach** 



Find us on Facebook!

www.facebook.com/BartonMensBasketball



## 2013-14 Men's Roster

## Numerical Roster

NO	PLAYER	YR	HT	WT	POSITION	HIGH SCHOOL	HOMETOWN
_1	Darryln "DJ" Johnson	SO	6'6"	201	Forward	Topeka	Topeka, KS
3	Trey Unrau	SO	5'11"	180	Guard	Moundridge	McPherson, KS
11	Christian Smith	FR	6'2"	170	Guard	Bishop Carroll	Derby, KS
15	Darius Gibson	SO	6'0"	172	Guard	Tates Creek	Lexington, KY
22	Tyler Corley	SO	5'11"	168	Guard	Central	Indianapolis, IN
23	Deriece Parks	FR	6'3"	148	Guard	Olympic	Charlotte, NC
24	Isaac Williams	FR	6'4"	184	Guard	Hiram	Powder Springs, GA
31	Raheem Johnson	SO	6'9"	250	Forward	Romulus	Romulus, MI
33	Travell Robinson	SO	6'2"	180	Guard	McPherson	McPherson, KS
34	Tyler Chambers	FR	6'4"	170	Guard	Derby	Derby, KS
35	Montrell McKenzie	FR	6'5"	213	Forward	Johnson	Gainesville, GA
42	Rashawn Walker	FR	6'7"	235	Forward	Osborn	Detroit, MI
RS	Ethan Henderson	FR	5'11"	185	Guard	Great Bend	Great Bend, KS

## Alphabetical Roster

NO	PLAYER	YR	HT	WT	POSITION	HIGH SCHOOL	HOMETOWN
34	Tyler Chambers	FR	6'4"	170	Guard	Derby	Derby, KS
22	Tyler Corley	SO	5'11"	168	Guard	Central	Indianapolis, IN
15	Darius Gibson	SO	6'0"	172	Guard	Tates Creek	Lexington, KY
RS	Ethan Henderson	FR	5'11"	185	Guard	Great Bend	Great Bend, KS
1	Darryln "DJ" Johnson	SO	6'6"	201	Forward	Topeka	Topeka, KS
31	Raheem Johnson	SO	6'9"	250	Forward	Romulus	Romulus, MI
35	Montrell McKenzie	FR	6'5"	213	Forward	Johnson	Gainesville, GA
23	Deriece Parks	FR	6'3"	148	Guard	Olympic	Charlotte, NC
33	Travell Robinson	SO	6'2"	180	Guard	McPherson	McPherson, KS
11	Christian Smith	FR	6'2"	170	Guard	Bishop Carroll	Derby, KS
3	Trey Unrau	so	5'11"	180	Guard	Moundridge	McPherson, KS
42	Rashawn Walker	FR	6'7"	235	Forward	Osborn	Detroit, MI
24	Isaac Williams	FR	6'4"	184	Guard	Hiram	Powder Springs, GA

## Pronunciation Guide

NO	<u>PLAYER</u>	PRONOUNCIATION	NO PLAY	<u>YER</u>	PRONOUNCIATION	
1	Darryln Johnson	Dair-ah-lin Johnson	31 Rahe	em Johnson	Rah-heem John-son	k
3	Trey Unrau	Tray Un-rauh "as in cow"	33 Trave	ell Robinson	Trah-vell Rob-in-son	
11	Christian Smith	Chris-chun Smith	34 Tyler	Chambers	Ty-ler Chame-bers	١
15	Darius Gibson	Dair-e-us Gib-sun	35 Mont	rell McKenzie	Mon-trell Mih-ken-zee	١
22	Tyler Corley	Ty-ler Cor-lee	42 Rash	awn Walker	Rah-shawn Wall-ker	
23	Deriece Parks	Dah-reese Parks	RS Ethar	n Henderson	E-then Hen-der-son	
24	Isaac Williams	I-zeck Will-vums				_

## **Head Coach Craig Fletchall**

Craig "Fletch" Fletchall is in his 9th season leading the Cougars. On November 8, 2013, Fletch picked up win #189 earning the top spot for wins in Barton men's basketball history surpassing Dan McGovern's 188 mark set during the 1986-1994 seasons.

Entering the 2013-14 campaign, Fletch's record at Barton was 185-72 - an average of almost 23 wins a season and a .720 winning percentage. Throughout Fletch's collegiate career coaching, his record entering the season is 286-130, good for a .689 win percentage.

Last season Fletch guided the Cougars to a 28-6 season, 12-4 in the rugged Jayhawk West division, ending the season one victory away from the NJCAA Division I Tournament and finishing at #24 in the nation. The Cougars captured a road quarterfinal victory then knocked off the Jayhawk West regular season champion before falling in the Region VI Championship game to the nation's number nine ranked team.

Prior to last season, Fletch guided the Cougars to a 26-7 season and ten consecutive weeks in the NJCAA Division I

Top 20. After knocking off the #5 ranked team in the country in the Region VI quarterfinals, the Cougars season came to an end in the semifinals.

Under Fletch the Cougars have spent a lot of time ranked in the NJCAA Top 25 with the highest ranking coming in the 2011-12 season as Barton climbed all the way to 7th in the polls. This matched the feat of his 2009 team that captured the Jayhawk West title but lost in the Region VI semifinals.

Prior to coming to Barton, Fletch was the head coach at Neosho County Community College, where he spent 5 seasons with the Panthers going 101-58. In his final season at Neosho, Fletch guided Neosho to the Region VI finals for the 1st time in school history. The Tigers were ranked as high as 12th that year - the highest in Neosho history.

(Photo: In a brief recognition ceremony prior to the Dec 9 basketball game, Fletchall was presented with a game ball by Athletic Director Trevor Rolfs commemorating Fletchall's 189th win at the Barton helm. The win came on Nov 8th as the Cougars defeated Allen Community College 100-76 at the Coffeyville

Classic in Coffeyville, KS.)

Fletch has spent most of his career in the Jayhawk Conference and its surrounding communities, growing up in Hutchinson and attending college at Wichita State University and Fort Hays State University. He spent 11 seasons in the high school ranks, winning a state title at Hutch Trinity in 1987. Trinity was where Fletch started his coaching career, going 40-9 in his 2 seasons with the state title in 1987. After winning the state title, Fletch moved on to Wichita Kapaun Mount Carmel where he guided the Crusaders for three seasons before taking the job at Shawnee Mission East. In his 6 years at East, his clubs went 86-47 and posted the school record for number of wins at



19 in his final season in 1996. His teams won back-to-back Sub State titles (the only time in school history). He earned league Coach of the Year honors at Trinity (1987) and East (1993). Fletch was 146-99 in his 11 seasons at the high school level.

Fletch began his service in the Jayhawk Conference as an assistant at Cowley County Community College for three seasons. The Tigers set the school record for wins in 2 of those 3 seasons. In 1998 – Fletch's initial season at Cowley – the Tigers won 25 games only to better that mark in 2000 at 26. From there he moved on to Neosho where he took the Panthers to within a game of the NJCAA National Tournament.


Fletch and his wife Patty have three children Morgan, Mara, and Melyne.

## **Assistant Coach Matt Hundley**

Matt Hundley begins his fourth season as an assistant for Barton. During his previous three seasons, Hundley has helped guide the Cougars to a 73-25 record including two trips to the Region VI Final Four, most recently falling in the Region VI Championship game.

Prior to Barton, Hundley spent 4 seasons at Topeka West High School, with the best of the seasons coming in his final year falling in the Class 5A State Championship game. For his team's efforts, Hundley was tabbed City Co-Coach of the Year by the Topeka Capital-Journal.

Prior to his 4 years in Topeka, Hundley was the coach at Lyndon High School for two seasons and started his coaching career fresh out of college as a student assistant and graduate assistant for Bob Chipman at Washburn Universi-



ty for two seasons. He played collegiately at Washburn helping the Topeka school to a runner-up finish at the 2001 NCAA Division II National Championships.

The Ichabods won the MIAA that year as well.

Hundley was part of a state champion in basketball at Bern High School in 1997 as well as a member of the 1998 state champion track team at Bern.

Hundley is married to Amber Cuevas Hundley, who teaches Social Studies at Great Bend Middle School.



## Fletchall - Hundley era

7 - All-Conference Selections

7 - All-Region VI Selections

5 - All-Region VI Tournament Selections

5 - Conference Player of the Week Selections

1 - National Player of the Week Selection

1 - Freshman Player of the Year Award

2 - NJCAA All-American Selections

**Overall Record** 

73-25

75% win percentage

**Conference Record** 

29-19

60% win percentage

## #1 Darryin "DJ" Johnson



Height: 6'7"
Year: SO

High School: Topeka

Position: Forward

High School:

1st Team All-City

3rd Team All-State Class 6A

Freshman Season:
Transfer from Coppin State
University....Played in 19 of 32
games...Had season high 4
points and 4 rebounds Feb. 2,
2013, against Norfolk State.

"DJ brings an athletic big body and Division I post position experience to the table. His focus and work ethic will be a tremendous asset for our young team."







## #3 Trey Unrau





Height: 5'11"
Year: SO

Hometown: Moundridge, KS
High School: Moundridge

**Position:** Guard

Freshman Season: Played in 30 of 31 games...Averaged 5.3

games...Averaged 5.3 points, FG 43.8%, FT 60.0%, 3-pt 42.1%... Scored career high 21 points on 7-of-11 shooting behind the arc Mar. 5, 2013, in Barton's road Region VI quarterfinal game at Cowley College School...Scored in double figures five times... Committed to play next year at Newman University.





## #11 Christian Smith



Height: 6'2"
Year: FR

Hometown: Derby, KS
High School: Bishop Carroll

**Position:** Guard

High School: 1st Team All-City

Honorable Mention All-State Class 5A

"Christian is a combo guard with length. He has a solid feel for the game in the backcourt and led his team throughout the tough Wichita city league."







## #15 Darius Gibson



Height: 6'1"
Year: SO


**Hometown:** Lexington, KY **High School:** Tates Creek

**Position:** Guard

High School:

Honorable Mention Region 11

"Darius is a strong combo guard that brings collegiate level experience to our program. He looks to bring immediate scoring punch to our new backcourt"





Freshman Season:

Transfer from Eastern Arizona college.

Started all 30 games...Scored in double figures 21 of the 30 games...

Averaged 14.6 points, FG 43.3%, FT 67.5%, 3-pt 28.6%, 3.1 assists,

4.0 rebounds, and 1.4 steals...Scored career high 26 points in back-to-back games Jan. 30, 2013 vs Tohono O'odham CC and Feb. 2, 2013 vs

Cochise College.



## **#22 Tyler Corley**





Height: 5'11" Year: SO

Hometown: Indianapolis, IN **High School:** Lawrence Central

**Position:** Guard

High School:

Honorable Mention All-State

### Freshman Season:

Transfer from Trinity Valley Community College...Started 23 of 32 games...Scored in double figures 21 of the 30 games...Averaged 4.3 points, FG 37.6%, FT 61.3%, 3-pt 35.0%, 4.1 assists, 1.5 rebounds, and 1.1 steals... Scored career high 17 points on 5-of-7 threepoint shooting on Feb. 9, 2013 vs Tyler Junior College.

"Tyler is an experienced floor general who excels in his ability to make his teammates better. His leadership skills will be important as will his ability to score from the point."





22

## #23 Deriece Parks



Height: 6'5"
Year: FR

Hometown: Charlotte, NC

**High School:** Olympic **Position:** Guard

High School:

MVP of state championship game 1st Team All-State Class 4A

"Deriece led his team to a state title, an undefeated 30-0 record, and a #11 national ranking in USA Today. He has great length on the perimeter and is an assassin from the three-point line."







## #24 Isaac Williams



Height: 6'5"
Year: FR

Hometown: Powder Springs, GA

**High School:** Hiram **Position:** Guard

High School:

1st Team All-State Class 5A,
Paulding County Player of the Year

"Isaac is a flat out scorer. He was his high school's all-time leading scorer and has a knack for scoring at various spots on the floor. He will provide great length on the perimeter as well."







## #31 Raheem Johnson





Height: 6'9"
Year: SO

Hometown: Romulus, MI
High School: Romulus
Position: Forward

Freshman Season:

Started 32 of 34 games... Averaged 8.8 points, 7.5 rebounds, and 2.1 blocks... FG 55.0%, FT 63.3%... Scored career high 22 points on Feb. 23, 2013, vs Pratt Community College... Had career high seven blocked shots Nov. 24, 2012 vs Hill College...Grabbed career high 14 rebounds three times....Scored in double figures eleven times and grabbed double figure rebounds eight times... Recorded four doubledouble performances...

Committed to play next year at the University

of Buffalo.





## #33 Travell Robinson





Height: 6'2" Year: SO

**Hometown:** McPherson, KS **High School:** McPherson

**Position:** Guard

Freshman Season:

Played 23 of 34

games...Averaged 1.3 points and 1.1 rebounds...FG 34.4%, FT 75.0%...Scored career high six points and four rebounds twice, the first occurrence coming in his third collegiate game on Nov. 5, 2012 against Friends University JV and three games later on Nov. 16, 2012 against K-State Salina.







## #34 Tyler Chambers



Height: 6'4"
Year: FR

Hometown: Derby, KSHigh School: DerbyPosition: Guard

High School:

2nd Team All-League (AVCTL)


"Tyler was the glue guy for a Derby squad that finished third in the state tournament which was the highest in school history. He has the ability to guard all positions on the floor."







## #35 Montrell McKenzie



Height: 6'6"
Year: FR


Hometown: Gainesville, GA

**High School:** Johnson **Position:** Forward

High School:

1st Team All-State Class 4A, Region Player of the Year, Atlanta Journal-Constitution 2nd Team All-State

"Montrell is a workhorse on the boards. His improving face-up game and ability to guard opposing size will cause a tough match up for opponents."







## #42 Rashawn Walker



Height: 6'8"
Year: FR

**Hometown:** Detroit, MI **High School:** Osborn

**Position:** Forward

High School:

Honorable Mention All-

State Class B

"Rashawn has an explosive motor on the glass and has a huge upside. His familiarity playing alongside Raheem Johnson on the AAU circuit will be an added plus."







## **Beyond Barton**

Taking it to the next level

ndell Cumberbatch

\*List only includes former players going on to NCAA Division I level since 1998. Many other players continue playing at all levels of competition.

YEAR / PLAYER	TRANSFER SCHOOL	CONFERENCE	Al Al	iden Cumbera	laten
2013 Andell Cumberbatch	St. Bonaventure Univ	Atlantic 10	Fro	om the east coast to mo BIG in Kansas!	aking it
Algie Key	University of Alabama			Next stop	
2011			St.	<b>Bonaventure Univ</b>	ersity!
Colin Beatty	Pacific University	Big West			9
Adam Young	Cal State-Bakersfield	Independent	Pord		
2010			di di		18 Con
Bernard Webb Mike White	Robert Morris UT-San Antonio	MAAC Southland			
	OT-Sall Alitollio	Southland	Alexi	o Kow	
2009 Nykia Williams	Pacific University	Big West		e Key	
2008	a dome of metallic,	2.8 11 601		de it BIG in Kansas!	
Qa'rraan Calhoun	University of Houston	Conference USA		CAA All-American	BAATO
Sandy Perry	Georgia Southern	Sun Belt	Next stop <b>Univ</b>	ersity of Alabama!	1 54
Javon Parris	Marist	MAAC	YEAR / PLAYER	TRANSFER SCHOOL	CONFERENCE
2007			2001	MANSI EN SCHOOL	COMPERENCE
Omar Johnson	UT-San Antonio	Southland Atlantic 10	Carlton Baker	San Jose State	WAC
Thiago Cordeiro Ivan Evans	University of Dayton  Murray State	Ohio Valley	Ebi Ere	Oklahoma	Big 12
2006	Marray State	Office Tuney	Eric Bush	UAB	Conference USA
Shaun James	Canisius	Metro-Atlantic	Joe Macklin Travis Robinson	Colorado State Jacksonville State	Mountain West
Brennan Bechard	University of Kansas	Big 12	Eric Washington	San Jose State	Atlantic Sun WAC
Dominique White	Texas Southern	Southland	2000	San rose state	
2005			Jamaal Davis	Cincinnati	Big East
Antanas Kavaliauskas	Texas A & M	Big 12	Fred Primus	East Carolina	Conference USA
Diogo Salazar	Georgia Southern	Sun Belt	Jackie Rogers	UMASS	A-10
2004	C	NA to NA t	1999		
JP Bautista Justin Rose	Gonzaga Central Florida	Mountain West Sun Belt	John Carson	Akron	Mid-American
	Central Florida	Jan Beit	Joe Fermino DeMarcus Minor	lowa Baylor	Big 10
<b>2003</b> Nouho Diakite	Louisville	Big East	Alek Radojevic	Toronto Raptors	Big 12 NBA
Jesse McLung	Ball State	Mid American	Lamont Roland	LSU	SEC
Randy Pulley	Missouri	Big 12	1998		
Robert Whaley	Cincinnati	Big East	Mike Jackson	Idaho	Big West
2002			Alton Mason	Arizona State	Pac-10
Jason Carter	Hawaii	WAC	Justin Mott	Florida State	ACC
Gabe Martin	Liberty	Big South	Brian Nagle	Western Illinois	Summit
Raphael Posey	UT-San Antonio	Southland	Tarrance Price	Valparaiso	Horizon

'13-14 Barton Basketball - Pg. 24

Idaho

Big West

**Gordon Scott** 

## TO S **Omar Johnson** Hon Mention - 2007 Texas-San Antonio





## Cougar **All-Americans**



Cougars the NBA


































Jackie Jones 2nd Team - 1989 Oklahoma




LaKeith Humphrey 3rd Team - 1988 Kansas State



### **SCORING**

	SCOR	ING		
	Most Point	s Scored - Game		
	52	Ebi Ere	v SW Tenn	03/23/01
	47	Tony Hobson	v Butler	01/30/79
	43	Juan Gay	v NJC	11/04/94
	42	Darius Gibson	at Brown Mackie	01/04/14
	42	Lamont Roland	v Midland	11/14/98
	42	Lamont Roland	v Rose State	11/13/98
	42	Gordon Scott	v Garden	01/28/98
	42	Brandun Hughes	v Coffeyville	11/02/95
	42	Mark Hutton	v Allen	12/06/91
	Most Point	ts Scored - Seaso	n	
	942	Ebi Ere	24.8 per game	2000-01
	921	Lamont Roland	24.2	1998-99
	752	Mark Bell	20.9	1995-96
	732	Brandun Hughes	28.2	1995-96
	738	Mark Hutton	24.6	1991-92
	718	Mark Bell	22.4	1989-90
	703	Gordon Scott	21.3	1997-98
	672	Shawn Copes	18.2	1990-91
	658	Brandun Hughes	21.2	1994-95
	650	Jackie Jones	19.7	1988-89
1	Most Point	ts Scored - Career		
	1470	Mark Bell	21.6 per game	1989-91
	1390	Brandun Hughes	24.4	1994-96
	1384	Mark Hutton	20.0	1990-92
	1214	Algie Key	19.0	2011-13
	1189	Jackie Jones	18.0	1987-89
	1148	Ebi Ere	16.7	1999-01
	1135	Shawn Copes	16.4	1989-91
	1103	Eric Bush	16.9	1999-01
	1034	Carlton Baker	19.6	1999-01
	1029	Robert Whaley	16.9	2001-03
	REBO	UNDING		
		unds - Game		
	25	Clair Oleen	v Dodge	02/23/74
	24	Alek Redojevic	v NM Military	11/21/98
	23	Carlton Baker		11/25/00
	OFFENSIVE		v brown wackle	11/25/00
	13	: Carlton Baker	v Brown Mackie	11/25/00
	12	Andre Harris		02/23/85
	DEFENSIVE		v Dullei	02123103
	DEFENSIVE 17	: Terry Bemore	v St Johns	12/11/76
	17	Adam Young		01/29/11
	15	Thiago Cordeiro		01/23/11
		ago coracilo		0 00, 01

	In	divid	ual R	ecords
--	----	-------	-------	--------



Most Assists - Game 18 Gene Butler

Hig	hest Scor	ing Average - Seas	on	
	28.2	Brandun Hughes	26 games	1995-96
	24.8	Ebi Ere	38 games	2000-01
	24.6	Mark Hutton	31 games	1991-92
	24.2	Lamont Roland	38 games	1998-99
	22.4	Mark Bell	36 games	1990-91
	21,3	Gordon Scott	33 games	1997-98
Hig	hest Scor	ing Average - Care	er	
	22.4	Brandun Hughes	57 games	1994-96
	21.6	Mark Bell	68 games	1989-91
	20.0	Mark Hutton	69 games	1990-92
	19.6	Carlton Baker	53 games	1999-01

v Highland

11/12/99

## **Brandun Hughes**

Barton's All-Time Highest Season and Career Scoring Average

Most Steals - Game

11 Eric Bush

## **MISCELLANEOUS STATISTICS**

11/23/91

Wost Poin	its Scored - Career			10	Gene Buller	v Seminole	11/23/91	- 11	LIIC BUSII	Viligilialiu	11/12/99
1470	Mark Bell	21.6 per game	1989-91	16	Randy Pulley	V Neosho	11/30/02	10	Eric Bush	v Cowely	12/04/99
1390	Brandun Hughes	24.4	1994-96	16	Eric Bush	v Cloud	01/29/00	10	Eric Bush	at Brown Mackie	
1384	Mark Hutton	20.0	1990-92	16	Alton Mason	v Central Chr.	11/01/97	10	Juan Gay	v Trinidad State	11/10/94
1214	Algie Key	19.0	2011-13	16	Cliff Moss	v Johnson	01/05/82	Most St	eals - Season		
1189	Jackie Jones	18.0	1987-89	14	Eric Bush	v Pratt	01/26/00	205	Eric Bush	6.4 per game	1999-00
1148	Ebi Ere	16.7	1999-01	14	DeMarcus Minor	v NEO	11/07/98	118	Lamont Roland	3.1	1998-99
1135	Shawn Copes	16.4	1989-91	14	Alton Mason	v Colby	02/14/98	114	Eric Bush	3.3	2000-01
1103	Eric Bush	16.9	1999-01	14	Alton Mason	v Garden	01/28/98	112	Greg Williams	3.5	1980-81
1034	Carlton Baker	19.6	1999-01	14	Dylan Fielder	v Colby	01/20/97	109	Alton Mason	3.3	1997-98
1029	Robert Whaley	16.9	2001-03	Most As	sists - Season			103	Mark Bell	2.9	1990-91
555	LINDING			311	Eric Bush	9.7 per game	1999-00				
KEBO	UNDING			275	Alton Mason	8.3	1997-98		eals - Career	<b>5</b> 0	1000 01
Most Rebo	ounds - Game			253	Gene Butler	8.1	1991-92	319	Eric Bush	5.8 per game	1999-01
25	Clair Oleen	v Dodge	02/23/74	222	Eric Bush	6.3	2000-01	151	LaKeith Humphrey		1986-88
24	Alek Redojevic	v NM Military	11/21/98	217	DeMarcus Minor	5.7	1998-99	147	Jason Carter	2.2	2000-02
23	Carlton Baker	v Brown Mackie		215	Omar Johnson	6.3	2006-07	134	Romy Anderson	2.4	1984-86
OFFENSIV		· Brown Mackie	11/20/00	200	Gene Butler	5.3	1990-91	Most Fo	ouls - Game		
13	Carlton Baker	v Brown Mackie	11/25/00	189	Alan Clark	6.8	1977-78	5	Numerous Times		
12	Andre Harris	v Butler	02/23/85	Most As	sists - Career			Most Fo	uls - Season		
DEFENSIV		Dation	02/20/00	533	Eric Bush	7.9 per game	1999-01	136	Damon Ashley	3.6 per game	1990-91
17	Terry Bemore	v St Johns	12/11/76	453	Gene Butler	6.5	1990-92	132	Alek Radojevic	3.5	1998-99
15	Adam Young	v Pratt	01/29/11	349	Brandun Hughes	6.1	1994-96	125	Eric Washington	3.4	2000-01
15	Thiago Cordeiro	v Pratt	01/03/07	315	Algie Key	4.7	2011-12	125	Damon Ashley	3.9	1989-90
15	Robert Robinson		02/22/97	304	Cliff Moss	4.9	1980-82				
		VIIatt	OZIZZIOI	Most Bl	ocks - Game				ouls - Career	0.7	1000 01
	ounds - Season	40.0	1070 77	12	Alek Radojevic	v Seward	02/03/99	261	Damon Ashley	3.7 per game	1989-91 1997-99
395	Terry Bemore	13.2 per game	1976-77	11	Alek Radojevic	at Dodge	02/06/99	236	Alek Radojevic	3.3	
370	Mark Hutton	12.3	1991-92	10	Thiago Cordeiro	at Seward	02/01/06	203	Chris George	3.3	1981-83
OFFENSIV		- 4	1001.00	10	Thiago Cordeiro	v Johnson	12/01/06	Most Tu	rnovers - Game		
169	Mark Hutton	5.4	1991-92	10	Brett Coffey	v Cowley	11/08/85	13	Eric Bush	at Brown Mackie	11/23/99
157	Alek Radojevic	4.1	1998-99	Most Bl	ocks - Season			12	Randy Feltis	v St Johns	12/12/75
144	David Harris	4.3	1987-88	153	Alek Radojevic	4.0 per game	1998-99	12	Eric Bush	at Garden	02/07/00
DEFENSIV		0.0	1070 77	145	Thiago Cordeiro	4.3	2006-07	Most Tu	ırnovers - Season		
275	Terry Bemore	9.2	1976-77	140	Thiago Cordeiro	4.7	2005-06	185	Eric Bush	5.8 per game	1999-00
Most Rebo	ounds - Career			117	David Harris	3.5	1987-88	158	DeMarcus Minor	4.2	1998-99
737	Mark Hutton	10.6 per game	1990-92	100	Robert Whaley	3.0	2001-02	140	Eric Bush	4.0	2000-01
680	Jackie Jones	10.3	1987-89	Most BI	ocks - Career			137	Mike Trotter	4.6	1979-80
OFFENSIV				285	Thiago Cordeiro	4.5 per game	2005-07				
328	Mark Hutton	4.8	1990-92	241	Alek Radojevic	3.4	1997-99		rnovers - Career	4.0	4000 01
223	Carlton Baker	4.2	1999-01	198	Robet Whaley	3.0	2001-03	326	Eric Bush	4.9 per game	1999-01
207	Alek Radojevic	2.9	1997-99	132	Andre Harris	2.3	1983-85	256	Gene Butler	3.7	1990-92
203	Andre Harris	3.6	1983-85					201	Romy Anderson	3.5	1984-86
DEFENSIV	E										
					/						

'13-14 Barton Basketball - Pg. 26

458 Jackie Jones

1987-89

## gar History

## **Individual Records**

SHOOTING - Field Goals			SHOC	TING - Free	Throw:	S	SHOO	TING - 3-pt F	ield Go	als		
	Most FG At	tempts - Game			Most FT A	Attempts - Game			Most 3-FG	Attempts - Game		
	31	Mark Hutton	v Allen	12/06/91	22	Tony Hobson	v Butler	01/30/79	16	Eric Bush	at Colby	01/31/02
	30	Lamont Roland	at Butler	02/10/99	21	Tyler Corley	v Indy	11/30/13	16	Fred Primus	v Neosho	03/06/00
	29	Lamont Roland	v Butler	01/16/99	20	Darius Gibson	at Br. Mack.	01/04/14	15	Dennan Morrow	v Colby	02/24/10
	28	Lamont Roland	v Pratt	01/27/99	20	Ebi Ere	v SW Tenn	03/23/01	15	Raphael Posey	v Cloud	02/24/02
	27	Karon Burton	v Colo Kings	11/07/09	19	Ebi Ere	v Hutch	01/24/01	15	Michael Allen	v Seward	02/16/94
	27	Lamont Roland	v Aquinas	03/15/99	18	Algie Key	v Hill Coll	11/24/12	15	Mark Bell	v Cloud	02/11/90
	27	Lamont Roland	v Midland	11/14/98	18	Algie Key	at Pratt	02/29/12	15	Todd Robins	v Garden	02/03/88
	Mant FC At	tomute Cooper			18	Algie Key	at Hesston	11/25/11	Most 3-FG	Attempts - Season		
	770	tempts - Season Lamont Roland	20.3 per game	1998-99	Most FT A	Attempts - Season			278	Lamont Roland	7.3 per game	1998-99
	670	Ebi Ere	17.6	2000-01	280	Algie Key	8.5 per game	2011-12	244	Eric Bush	6.7	2000-01
	628	Mark Hutton	20.2	1991-92	256	Algie Key	7.5	2012-13	244	Mark Bell	6.8	1990-91
	572	Brandun Hughes	22.0	1991-92	252	Shawn Copes	6.8	1990-91	239	Fred Primus	7.7	1999-00
	503	Gordon Scott	15.2	1997-98	247	Ebi Ere	6.5	2000-01	233	Chip Steven	7.1	2008-09
	497		16.0	1994-95	245	Tommy Johnson	7.2	1983-84	225	Gordon Scott	6.8	1997-98
	497 476	Brandun Hughes	17.0		243	Lamont Roland	6.4	1998-99	222	Mark Bell	6.9	1989-90
	470	Tony Hobson	17.0	1978-79	Most FT A	Attempts - Career			Most 3-FG	Attempts - Career		
	Most FG At	tempts - Career			536	Algie Key	8.0 per game	2011-13	466	Mark Bell	6.8 per game	1989-91
	1138	Mark Hutton	16.4 per game	1990-92	359	Eric Bush	5.5	1999-01	424	Eric Bush	6.1	1999-01
	1100	Mark Bell	16.2	1988-90	351	Jim Graham	6.0	1976-78	355	Ebi Ere	5.0	1999-01
	1069	Brandun Hughes	18.8	1994-96		lade - Game	0.0	.0.0.0		Made - Game	0.0	
	915	Ebi Ere	13.4	1999-01			Dudles	04/00/70			v Calby	00/04/40
	907	Algie Key	13.5	2011-13	19	Tony Hobson	v Butler	01/30/79	9	Dennan Morrow	v Colby	02/24/10
	864	Eric Bush	13.3	1999-01	17	JP Batista	v Cowley	03/07/04		Gordon Scott	v Garden	01/28/98
	818	Jackie Jones	12.3	1987-89	17	Ebi Ere	v SW Tenn	03/23/01	8	Eric Bush	at Colby	01/31/01 03/05/97
	Most FG Ma	ade - Game			16	Darius Gibson	at Br. Mack.		8	Lee James	v Johnson	11/494
	17	Mark Hutton	v Allen	12/06/91	16	Ebi Ere	v Hutch	01/24/01		Juan Gay	v NJC	11/494
	16	lke Harper	v Colby	12/01/73	15	Algie Key	at Pratt	02/29/12		Made - Season		
	15	Ebi Ere	v NW Miss	03/24/01	14 14	Tyler Corley	v Indy	11/30/13	100	Gordon Scott	3.0 per game	1997-98
	15	Ebi Ere	v SW Tenn	03/23/01		Algie Key	v Hill Coll.	11/24/12	98	Lamont Roland	2.6	1998-99
	15	Lamont Roland	v Midland	11/14/98		lade - Season			94	Mark Bell	2.6	1990-91
	15	Gordon Scott	v Garden	01/28/98	209	Ebi Ere	5.5 per game	2000-01	93	Chip Steven	2.8	2008-09
			Vouldon	01/20/00	191	DeMarcus Minor	5.0	1998-99	89	Fred Primus	2.9	1999-00
		ade - Season			189	Algie Key	5.7	2011-12	89	Mark Bell	2.7	1989-90
	330	Lamont Roland	8.7 per game	1998-99	182	Algie Key	5.4	2012-13	Most 3-FG	Made - Career		
	327	Ebi Ere	8.6	2000-01	179	Tommy Johnson	5.3	1983-84	183	Mark Bell	2.7 per game	1989-91
	305	Mark Hutton	9.8	1991-92	Most FT N	Made - Career			168	Chip Steven	2.6	2007-09
	274	Kenny Williams	8.8	1988-89	371	Algie Key	5.5 per game	2011-13	143	Eric Bush	2.0	1999-01
	271	Brandun Hughes	10.4	1995-96	259	Jim Graham	4.5	1976-78	128	Ebi Ere	1.8	1999-01
	Most FG Ma	ade - Career			254	Ebi Ere	3.7	1999-01	Highest 3-	FG % - Game		
	567	Mark Hutton	8.2 per game	1990-92	Highest F	T % - Game			(Min 10 att	)		
	522	Brandun Hughes	9.2	1994-95	(Min 10 a	att)			.800	Lee James (8-10)	v Johnson	03/05/97
	443	Jackie Jones	6.7	1987-89	17-17	JP Batista	v Cowley	03/07/04	.800	Juan Gay (8-10)	v NJC	11/04/94
	433	Ebi Ere	6.1	1999-01	15-15	Dominique White	v Hutch	01/21/06	(Min 6 att	)		
	Highest FG	% - Season			12-12	Jay Heidrick	v Neosho	12/01/95	1.000	Chris Jackson (7-7)	v Hutch	02/23/08
	(Min 150 att		Made-Att		11-11	DeMarcus Minor	at Cloud	02/27/99	1.000	Dennan Morrow (6-6)	v Cloud	12/02/09
	.696	Nykia Williams	202-292	2008-09	11-11	DeMarcus Minor	at Cowley	11/09/98	.875	Derwin Good (7-8)	v Garden	01/15/92
	.642	Gentry Sparks	213-232	1994-95	Highest F	T % - Season			Highest 3-	FG % - Season		
	.627	Kenny Williams	274-437	1994-95	(Min 75 a		Made-Att		(Min 100 att		Made-Att	
	.621	JP Batista	266-428	2003-04	.893	Marvin Stoll	108-121	1978-79	.491	Lee James	55-112	1996-97
			200 420	2000-04	.846	Ebi Ere	209-247	2000-01	.471	Omar Johnson	65-138	2006-07
	Highest FG				.833	Storm Sanders	80-96	2010-11		FG % - Career		
	(Min 300 att	•	Made-Att			T % - Career			(Min 200 att		Made-Att	
	.661	Nykia Williams	277-419	2007-09	(Min 150 a		Made-Att		.417	Chris Jackson	129-309	2006-08
	.596	Alek Radojevic	371-622	1997-99		Ebi Ere	254-305	1999-01	.409	Chip Steven	168-411	2007-09
	501	∆ntanas	285-482	2003-05	.000		_0.000	1000 01		F		

.818

Alan Clark

139-170

1976-78

285-482

2003-05

.591

Antanas

Kavaliauskas

## **Team Records - Game**

### SHOOTING - Field Goals

v Claremore

#### Most FG Attempts - Game 105 v Colby 11/26/91 105 v Kansas Wesleyan JV 11/07/87

### 105 Most FG Made - Game

11/27/81 62 v Lamar 11/17/06 49 v Sterling JV

### Highest FG % - Game

v Central Christian (52-77) .672 11/02/07 01/24/83 .667 v Pratt (50-75)

12/03/79

### Ebi Ere

Barton's All-Time Leading single game and season points scorer

### **SCORING**

### Most Points Scored - Game

v Bacone College JV 11/23/01 149 11/22/89 v York 01/29/00 134 at Cloud 130 v Wisconsin Fox Valley 11/02/01

### Fewest Points Allowed - Game

v Bethany JV 01/04/88 41 v Dodge City 03/02/05 ON ROAD

#### 39 at Colby **Fewest Points Scored - Game**

at Colby 11/13/74 40 41 at Dodge City 01/25/06 43 at Dodge City 03/02/05

### Most Points Allowed - Game

129 Spirit Express 01/04/92 119 Howard 12/02/82

### SHOOTING - Free Throws

### Most FT Attempts - Game

v Garden City 02/09/94 12/15/84 56 v Connors State v New Mexico Military 11/23/00

#### Most FT Made - Game

41 v Neosho 11/18/89



## SHOOTING - 3-pt Field Goals

### Most 3-FG Attempts - Game

38	v Cowley County	11/04/00
38	v Garden City	02/26/97
36	v Arizona Western	03/22/91
35	v Garden City	02/17/07
35	v South Plains	11/24/95
34	v Central Nebraska	11/24/07
34	at Colby	01/31/01
34	v Marshalltown	11/18/00

#### Most 3-FG Made - Game

20	v Central Christian JV	11/01/06
18	v Garden City	02/26/97
17	v Cloud	01/29/00
16	v Colby	02/24/10
16	v Coffeyville	12/07/07

## Highest 3-FG % - Game

iest 3-rG	% - Game	
lin 20 att)		
.650	v Garden (13-20)	02/26/08
.588	v Central Christian (20-34)	11/01/06
.571	v Colby (16-28)	02/24/10
.556	v Sterling Coll. JV (15-27)	11/05/08
.478	v Hutchinson (11-23)	03/ 07/09
.476	V Friends Univ. JV (10-21)	11/29/08
(lin 10 att)		

.722 v Hutchinson (13-18) 02/23/08 v Cloud County (11-19) 12/02/09

## REBOUNDS

### Most Rebounds - Game

78 v Kansas Weslevan JV 11/07/87 OFFENSIVE v St. John's 01/21/78 40 DEFENSIVE

v Bethel College JV

### **MISCELLANEOUS STATISTICS**

#### Most Assists - Game 38 v Colby 37

01/23/99 v Central Christian JV 11/02/07 37 v Central Christian JV 11/01/97 v Sterling JV 36 11/09/07 11/22/89 34

#### Мо

34	v Garden City	01/12/00
ost S	teals - Game	
38	v Cowley	11/04/00
32	v Highland	11/12/99
27	v Oklahoma Baptist JV	11/06/95
26	v Garden City	01/12/80
26	v Southest (Neb)	01/07/89
26	v Pratt	01/27/99

### Most Fouls - Game

11/13/74

45 v North Platte 12/28/74 Most Turnovers - Game 45 v Penn Valley 12/15/79 v North Platte 12/28/74 **Fewest Turnovers - Game** 

v Labette 12/01/00 v Northeastern JC 11/21/97 v Seward County 03/13/01 v Northeast Mississippi 11/09/89

**Mark Hutton** 

12/03/86

Barton's All-Time Leading Rebounder

## Team Records - Season

## **SCORING**

Most Points So	ored - Season	
3697	104.4 per game	1990-91
3452	90.8	1998-99
3450	90.8	2000-01
3423	100.7	1999-00
Fewest Points	Allowed - Seas	son
2091	65.3 per game	1996-97
2175	70.2	2010-11
2178	66.0	1997-98
2198	70.9	2007-08

68.9 Most Points Allowed - Season

2212 67.0

2345

3401 89.5 per game 1990-91

## **REBOUNDS**

Most Rebound	s - Season	
1798	47.3 per game	1990-91
1591	46.8	1999-00
1550	40.7	1998-99
OFFENSIVE		
710	18.7	1990-91
656	19.3	1999-00
646	20.8	1991-92
DEFENSIVE		
1088	28.6	1990-91
980	29.7	1988-89
968	28.4	2006-07
935	27.5	1999-00

MISCELLANEOUS STATISTICS				
Most Assists - Se	eason			
	823	21.7 per game	1990-91	
	668	19.6	2006-07	
			2000 0.	
Most Fouls - Sea		00.0	1000.01	
	873	23.0 per game	1990-91	
<b>Most Turnovers</b>	- Season			
	782	20.6 per game	1990-91	
	731	24.4	1979-80	
Fewest Turnover	s - Seasor			
	446	14.9 per game	2010-11	
	475	16.4	1978-79	
	486	14.7	1997-98	
Most Wins in a S		25.2.004	4000.00	
	35	35-3 .921	1998-99	
	33	33-5 .868	1990-91	
	32	32-2 .941	1999-00	
	29	29-9 .763	2000-01	
	29	29-4 .879	1997-98	
	29	29-4 .879	1988-89	
Highest Winning	% Season			
	.941	32-2	1999-00	
	.921	35-3	1998-99	
	.900	27-3	1976-77	
	.879	29-4	1997-98	
	.879	29-4	1987-88	
Fewest Wins in a	Season			
T CWCSt WillS III C	8	8-20 .286	1975-76	
	9	9-19 .321	1969-70	
	13	13-17 .433	2004-05	
	13	13-16 .448	1978-79	
	13	13-16 .448	1974-75	
		10 10 1110	107 1 10	
Lowest Winning		0.00	1075 70	
	.286	8-20	1975-76	
	.321	9-19	1969-70	
	.433	13-17	2004-05	
	.448	13-16	1978-79	
	.448	13-16	1974-75	
Longest Winning	Streak			
2	28 games	11/04/88 - 02/18	/89	
2	25 games	11/06/98 - 02/08	/99	
2	23 games	11/13/97 - 02/11/98		
2	22 games	11/01/99 - 01/29	/00	
Longest Losing	Streak			

## **SHOOTING - Field Goals**

Most FG Attempts	- Season		
	3106	81.8 per game	1990-91
	2685	70.7	2000-01
	2652	69.8	1998-99
	2606	76.6	1999-00
	2564	82.7	1991-92
Most FG Made - Se	eason		
	1492	39.3 per game	1990-91
	1256	36.9	1999-00
	1254	33.0	1998-99
Highest FG % - Sea	ason	Made-Att	
	.507	1140-2248	1988-89
	.487	1025-2105	2008-09

1987-88 2006-07

### **SHOOTING - Free Throws**

Most FT Attempts - Season		
1099	28.9 per game	1998-99
1072	28.2	2000-01
1030	27.1	1990-91
996	29.2	1999-00
956	29.0	2008-09
899	27.2	2011-12
Most FT Made - Season		
754	19.8 per game	1998-99
734	19.3	2000-01
677	17.8	1990-91
662	20.6	1997-98
657	19.3	1990-00
639	19.4	2008-09
Highest FT % - Season	Made-Att	
.725	501-691	1977-78
.692	504-728	2006-07

## SHOOTING - 3-pt Field Goals

Most 3-FG Made - Season				
310	8.2 per game	1990-91		
272	8.8	2007-08		
Most 3-FG % - Season	Made-Att			
.400	243-607	1996-97		
.398	262-658	1997-98		
.388	233-601	1989-90		



## Mark Bell

Barton's All-Time Leading Scorer

	17-
	16-
	15-
	14-
Best Road Record	
	16-
	20-

Perfect Home Seasons

Best Conference (Jayhawk West) Record

15-3

10 games

10-0 1980-81 15-1 1999-00

01/06/70 - 02/07/70

1997-98 1999-00 1998-99 1976-77 1999-00 1998-99

1988-89

## **Coaching Records**

### YEAR-BY-YEAR RECORDS

VEAD	RECORD	004011	JAYHAWK
YEAR		COACH	WEST
2012-13	28-6	Craig Fletchall	12-6
2011-12	26-7	Craig Fletchall	10-6
2010-11 2009-10	19-12 16-15	Craig Fletchall	7-9 6-10
2009-10	28-5	Craig Fletchall Craig Fletchall	13-3
2006-09	23-8	Craig Fletchall	10-6
2007-08	27-7	Craig Fletchall	10-6
2005-06	18-12	Craig Fletchall	6-10
Totals	185-72	Craig Fletchall	.720
2004-05	13-17	Soupy Campbell	8-8
2003-04	23-9	Soupy Campbell	10-6
Totals	36-28	Soupy Campbell	.563
2002-03	28-4	Ryan Wolf	14-2
2001-02	22-10	Ryan Wolf	10-6
2000-01 1999-00	29-9	Ryan Wolf	10-6
Totals	32-2 <b>111-25</b>	Ryan Wolf Ryan Wolf	15-1 . <b>816</b>
1000 00	05.0	D O	110
1998-99 <b>Totals</b>	35-3 <b>35-3</b>	Ryan Cross Ryan Cross	14-2 . <b>921</b>
1997-98	29-4	Steve Forbes	14-2
1996-97	24-8	Steve Forbes	11-5
1995-96	15-16	Steve Forbes	5-7
Totals	68-28	Steve Forbes	.708
1994-95	21-10	Pat Smith	4-8
Totals	21-10	Pat Smith	.677
1993-94	22-10	Dan McGovern	6-6
1992-93	23-9	Dan McGovern	7-5
1991-92	21-10	Dan McGovern	6-6
1990-91	33-5	Dan McGovern	9-3
1989-90	23-9	Dan McGovern	8-4
1988-89	29-4	Dan McGovern	10-2
1987-88	24-9	Dan McGovern	7.5
1986-87 <b>Totals</b>	13-6 <b>188-62</b>	Dan McGovern  Dan McGovern	7-5 . <b>752</b>
1986-87	8-4	Dan Wall	
1985-86	18-13	Dan Wall	
Totals	26-17	Dan Wall	.604
1984-85	19-8	Jerry Mullen	
1983-84	23-11	Jerry Mullen	9-3
1982-83	14-18	Jerry Mullen	6-6
1981-82 1980-81	20-12 24-8	Jerry Mullen	7-5 10-0
1979-80	2 <del>4</del> -6 21-9	Jerry Mullen Jerry Mullen	10-0
Totals	121-66	Jerry Mullen	.647
1978-79	13-16	Lorin Miller	
1977-78	18-10	Lorin Miller	
1976-77	27-3	Lorin Miller	11-1
Totals	58-26	Lorin Miller	.690
1975-76	8-20	Dick Nagy	
1974-75	13-16	Dick Nagy	
1973-74	16-12 10-11	Dick Nagy	
1972-73 1971-72	19-11 20-8	Dick Nagy Dick Nagy	
1971-72	20-6 14-11	Dick Nagy	
1969-70	9-19	Dick Nagy	
Totals	99-97	Dick Nagy	.505

## Craig Fletchall

**Barton's All-Time Coaching Wins** 



Craig Fletchall took over the top spot in Barton career wins by getting his 189th win on Nov 8th as the Cougars defeated Allen Community College 100-76 at the Coffeyville Classic in Coffeyville, KS.

### **COACHING LEADERS**

Dan McGovern

\*Going into the 2013-14 Season

**Most Wins** 

	185	Craig Fletchall	2005-present
	121	Jerry Mullen	1979-85
	111	Ryan Wolf	1999-03
	99	Dick Nagy	1969-76
High	est Win	ning Percentage	
	.921	Ryan Cross (35-3)	1998-99
	.816	Ryan Wolf (111-25)	1999-03
	.752	Dan McGovern (188-62)	1986-94
	.720	Craig Fletchall (185-72)	2005-present
	.708	Steve Forbes (68-28)	1995-96
	.690	Lorin Miller (58-26)	1976-77

1986-94

### Number of years

8	Craig Fletchall	2005-present
8	Dan McGovern	1986-94
7	Dick Nagy	1969-76
6	Jerry Mullen	1979-85

## Most Region VI Championships

- Ryan Wolf
   Ryan Cross
- 1 Dan McGovern

### Most Jayhawk West Championships

- 2 Jerry Mullen
- 2 Ryan Wolf
- 1 Craig Fletchall
- 1 Ryan Cross
- 1 Steve Forbes
- 1 Dan McGovern
- 1 Lorin Miller



### Dan McGovern

Barton's 2nd All-Time Coaching Wins 2003 Hall of Fame Member



www.BartonSports.com

## Cougar Nation



www.BartonSports.com

## Join Our Team!

You + Booster Club + Cougar Athletics = Winning Combination!

**How your support helps Cougar Athletics** 



All sport programs at Barton will benefit. All of our sports have items they need and/or would like to have but must do without because we do not have the funds available to provide them. These needs include facility improvements, equipment purchases, and other needs required for successful athletic programs.

- Sponsorships
- Trade-Outs
- Donations
- Ticket Purchase
- Host Family
- Reserved Parking Purchase
- Booster Club Membership (From \$25-40)
- Attendance at Events

Contact: Stefanie Herter (620) 792-9377





# Lady Cougar Basketball



#1 Sharyce Warren



#3 Brandy Winbush



#10 Alexis Ryan



#12 Kailai Brantner



#14 Victoria Davis



#15 Raven Walker



#20 Ashton Bruner



#21 Cheyenne Hedrington



#22 Mariana Lambert



#23 Phikala Anthony



#24 Bethany Bowman



#25 Taylor Mayes



#34 Ciera Lampe



**Student Manager - Taylor Tibbitts** 



Carter Kruger
Head Coach

Alan Clark
Assistant Coach



Find us on Facebook! www.facebook.com/BartonWomensBasketball



## 2013-14 Women's Roster

## Numerical Roster

NO	PLAYER	YR	HT	POSITION	HIGH SCHOOL	HOMETOWN
1	Sharyce Warren	FR	5'3"	Guard	Frederick Douglas	Upper Marlboro, MD
3	Brandy Winbush	so	5'4"	Guard	Germantown	Memphis, TN
10	Alexis Ryan	FR	5'4"	Guard	Smith Center	Smith Center, KS
12	Kailai Brantner	SO	5'7"	Guard	Basic	Henderson, NV
14	Victoria "Tori" Davis	FR	5'10"	Forward	Olentangy Orange	Lewis Center, OH
15	Raven Walker	FR	5'8"	Guard	Manassas	Memphis, TN
20	Ashton Bruner	SO	5'10"	Guard	McPherson	McPherson, KS
21	Cheyenne Hedrington	SO	5'10"	Forward	Champaign Central	Champaign, IL
22	Mariana Lambert	FR	5'11	Guard	Divino Salvador	Jundiai, Sao Paolo, Brazil
23	Phikala "KK" Anthony	FR	5'8"	Guard	Manassas	Memphis, TN
24	Bethany Bowman	FR	6'0"	Forward	Emporia	Emporia, KS
25	Taylor Mayes	SO	6'1"	Forward	Hutchinson	Hutchinson, KS
34	Ciera Lampe	FR	5'9"	Guard	Dodge City	Dodge City, KS

## Alphabetical Roster

NO	PLAYER	YR	HT	POSITION	HIGH SCHOOL	HOMETOWN
23	Phikala "KK" Anthony	FR	5'8"	Guard	Manassas	Memphis, TN
24	Bethany Bowman	FR	6'0"	Forward	Emporia	Emporia, KS
12	Kailai Brantner	SO	5'7"	Guard	Basic	Henderson, NV
20	Ashton Bruner	SO	5'10"	Guard	McPherson	McPherson, KS
14	Victoria "Tori" Davis	FR	5'10"	Forward	Olentangy Orange	Lewis Center, OH
21	Cheyenne Hedrington	SO	5'10"	Forward	Champaign Central	Champaign, IL
22	Mariana Lambert	FR	5'11	Guard	Divino Salvador	Jundiai, Sao Paolo, Brazil
34	Ciera Lampe	FR	5'9"	Guard	Dodge City	Dodge City, KS
25	Taylor Mayes	SO	6'1"	Forward	Hutchinson	Hutchinson, KS
10	Alexis Ryan	FR	5'4"	Guard	Smith Center	Smith Center, KS
15	Raven Walker	FR	5'8"	Guard	Manassas	Memphis, TN
1	Sharyce Warren	FR	5'3"	Guard	Frederick Douglas	Upper Marlboro, MD
3	Brandy Winbush	so	5'4"	Guard	Germantown	Memphis, TN

## Pronunciation Guide

NO	PLAYER	PRONOUNCIATION	NO	PLAYER	PRONOUNCIATION	
1	Sharyce Warren	Sha-reece War-ren	21	Cheyenne Hedrington	Shy-ann Hed-ring-ton	
3	Brandy Winbush	Bran-dee Win-bush	22	Mariana Lambert	Mar-e-ah-nah Lam-bert	
10	Alexis Ryan	Ah-lexus Ry-un	23	Phikala "KK" Anthony	Fha-kay-lah An-thah-nee	
12	Kailai Brantner	Kay-lah Brant-ner	24	Bethany Bowman	Beth-ah-nee Bo-man	
14	Victoria "Tori" Davis	Vic-tor-e-ah Day-vis	25	Taylor Mayes	Tay-ler Mayze	
15	Raven Walker	Ray-ven Wall-ker	34	Ciera Lampe	C-air-ah Lam-pee	
20	Ashton Bruner	Ash-ton Brew-ner				

## Head Coach Carter Kruger

Carter Kruger enters his second season as head coach at Barton and his third year with the Lady Cougars. Kruger served his first season at Barton as assistant coach after spending two seasons as the assistant coach at Garden City Community College.

Spending two years at Garden City, Kruger was responsible for working with the post players, game development, and recruiting duties. Kruger had two players sign NCAA Division I scholarships and three players sign Division II. Additionally, Kruger coached one first-team, one second-team, and two Honorable Mention All Jayhawk West performers while at Garden City.

Prior to Garden City, Kruger was an assistant men's basketball coach at Minnesota State University – Mankato for two seasons. While there, the Mayericks won 51 games. made two NCAA tournament appearances, and had two All-American post players.

"Carter Kruger is a good one, an up and coming bright star in this business." said former Barton Women's Head Basketball Coach Darin Spence. "Coaching is in his blood, following in his father's footsteps. Carter has a high basketball IQ, teaches the game well and relates to players well as he works on their behalf to assist them on their journey. Carter has a tremendous work ethic and understands that it is the "little things"

each day. Carter will represent Barton in a first class manner."

that make up solid programs. Our student-athletes are fortunate to have him on staff and to be able to learn from him Kruger graduated with a bachelor's degree from Minnesota State and a master's degree from Adams State College in Alamosa, Colorado. His father, Kelly Kruger, is currently the winningest coach in the Rocky Mountain Athletic Conference at Adams State.



Alan Clark enters his second season as an assistant coach for the Lady Cougar basketball team. A Barton alumna, Clark joins the coaching staff after leading the Otis-Bison High School boys team his past three seasons.

While at Otis-Bison, Clark led the team to two state tournaments, finishing as the state runner-up last season after finishing third in 2011. Last season's runner-up finish was the highest ever finish for Otis-Bison basketball.


Coaching at various levels of basketball, Clark has coached teams throughout the central Kansas region. From AAU basketball to crossing lines to AAU baseball where Clark helped develop nine of his eleven players into college scholarships as well as one Major League draftee. Clark brings years of experience and experiences to Lady Cougar basketball.

A 1978 Barton graduate, Clark played point guard for the Cougar basketball team, leading the Cougars to their first ever Jayhawk West Conference title and Region 6 runner-up finish and a 27-3 overall mark in the 76-77 season. Clark held the Barton assist record for thirteen years and can still be found among the leaders in both assists per game and free throw percentage 35 years later.



After graduating from Barton, Clark went on to Midland College in Fremont, Nebraska, and helped them in an amazing turnaround from a dismal two win season the year before his arrival to a post season playoff team in his first year there. After college he became a well-known local businessman. As a well- respected basketball official he worked numerous high school State Championship and college Region 6 and National tournament games. Clark has also enjoyed seeing his two sons attend Barton as they played on the basketball and baseball teams.

### **#1 Sharyce Warren**





Height: 5'3"
Year: FR

**Hometown:** Upper Marlboro, MD **High School:** Frederick Douglas

**Position:** Guard

High School:

2nd team all-conference as a freshman at Jericho Christian Academy...Transferred to Frederick Douglas...Averaged 12 points, 5 assists, 3 rebounds, 5 steals... Played for coach Rod Hairston.

"Considering her size, Sharyce plays much bigger. She has a strong drive and ability to finish shots around the basket against bigger players. I really like the fact that Sharyce can play in a variety of settings. She can push tempo, and/or slow it down. She can make plays for her teammates while remaining a viable scoring threat from that lead guard position. I'm excited to get her to Kansas!"





## **#3 Brandy Winbush**





Height: 5'4"
Year: SO

**Hometown:** Memphis, TN **High School:** Germantown

**Position:** Guard

#### High School:

Averaged 10 points and over 2 assists per game...North District MVP and best all-around player...Also owns her high school's high jump record of 4'10", shy of her career best leap of 5'0".

#### Freshman Season:

Played in 13 games...Averaged 3.5 points, FG 48.6%, FT - 66.7%, 3-pt 50%...Scored career high 14 points Dec. 9, 2012 at Northwest Kansas Technical School.





## #10 Alexis Ryan



Height: 5'4"
Year: FR

**Hometown:** Smith Center, KS **High School:** Smith Center

**Position:** Guard

High School:

Member of the 2013 Kansas Class 2A State Championship Team at Smith Center High School.

"Alexis is competitive and tough player. She brings a winning pedigree that will help push our team toward our goals."







### **#12 Kailai Brantner**



Height: 5'7"
Year: SO

Hometown: Henderson, NV

**High School:** Basic **Position:** Guard

High School:

2011-12 Southeast League MVP (Las Vegas), Las Vegas Review Journal First Team All-City

Freshman Season:

Started 17 out of the 30 games... Averaged 4.6 points, 3 rebounds, 2.5 assists, and 1.1 steals...

FG 33.1%, FT - 60.0%, 3-pt 22.7%... Scored career high 13 points twice: Jan. 26, 2013 at Pratt CC and Feb. 9, 2013 vs Garden City CC.







### #14 Victoria "Tori" Davis



Height: 5'10" Year: FR

**Hometown:** Lewis Center, OH **High School:** Olentangy Orange

**Position:** Forward

High School:

Played on Olentangy Orange team that made it to the state semi-finals in 2013... Averaged 5 points, 5 rebounds, and 3 steals... Played for coach Mary Ann Grimes.

"The number one thing I like about Tori is that she's a winner. She helped turn around the Olentangy Orange program and helped it become one of the best in all of Ohio. Tori will be counted on to be a shut-down defender and to make open shots. She has great length and the ability to change a game based on her defensive presence – something we need in our system."







### #15 Raven Walker





Height: 5'8"
Year: FR

Hometown: Memphis, TN
High School: Manassas
Position: Guard

High School:

Had season ending knee surgery after 2nd game of her senior season... A part of 31 wins during junior season... Played for Coach Tommy Warren.

"Our second incoming player from Manassas,
Raven is a player who never really got a chance
to shine as a senior. She played a vital role on
the team that went to the Tennessee state
tournament her junior year, and I know Coach
(Tommy) Warren really missed the breakout
year she would've had as a senior.
I don't look at Raven as us taking a chance
on an injured player – I know she's been
well-coached, she's tough, and she will do
whatever it takes to help us win next year."





### **#20 Ashton Bruner**



Height: 5'10"
Year: SO

**Hometown:** McPherson, KS **High School:** McPherson

**Position:** Guard

High School: Averaged 12.3 points and 6.5 rebounds...KBCA Class 4A 2nd team all-state, 1st team all-Ark Valley Chisholm Trail Div. II all-league...Played on three Class 5A State Tournament teams including a 24-1 State Championship season her senior year and a 3rd place finish in 2011... Overall high school record of 65-7... MVP of the Central Kansas All-Star Game scoring 18 points and grabbing 12 rebounds.

Freshman Season: Started in all but one of the 30 games...Averaged 9.9 points, 7.6 rebounds, 1.7 assists, and 2.1 steals... FG 42.8%, FT 48.7%...Scored career high 23 points and 16 rebounds Nov. 24, 2012 vs Neosho County CC...Recorded 4 double-doubles....scored in double figures 5-of-the-last-6 games.





## **#21 Cheyenne Hedrington**





Height: 5'10" Year: SO

Hometown: Champaign, IL
High School: Champaign Central

**Position:** Forward

High School:

Three Time All-Conference... Champaign News-Gazette 1st Team

All-Area

Freshman:

Transfer from John Wood Community College 1st Team All-Region 24...1st Team All-Conference...Region and Conference Freshman of the Year

"Cheyenne brings a lot of versatility on the court. She can defend multiple positions and score inside & outside the lane."





## **#22 Mariana Lambert**





Height: 5'11"
Year: FR

**Hometown:** Jundiai, Sao Paolo **High School:** Divino Salvador

**Position:** Guard

High School:

2012-13 Sao Paolo State Champions at Divino Salvador...Played on Brazil's 2011 Under 19 National Team – Earning a Bronze Medal at World Championships in Chile

"Mariana has played against some of the best international competition throughout her career. That experience will be invaluable as we enter conference play."





## #23 Phikala "KK" Anthony





Height: 5'8"
Year: FR

Hometown: Memphis, TN High School: Manassas

**Position:** Guard

High School: Pepsi's Best of the Preps in Tennessee... 1st Team All-District and Regional MVP...Averaged 17 points, 8 rebounds, 4 assists... A part of 52 wins during junior and senior seasons... Played for Coach Tommy Warren.

"Our staff has been searching for a dynamic scorer at the off-guard position, and in KK (Phikala), we've found someone who was just that at the high school level. I believe that once she transitions to the highly competitive level of our conference and improves in some key areas she will provide a big punch for us on the offensive side of the ball. KK brings a winning pedigree and is someone that has been extremely well coached in high school and AAU."





## **#24 Bethany Bowman**

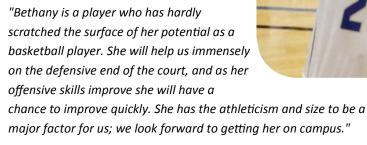


Height: 6'0"
Year: FR

Hometown: Emporia, KS
High School: Emporia
Position: Forward

High School:

Bethany will also compete in track & field at BCC... Top 5 high jumper in state of Kansas... Emporia High School Athlete of the Year... Central Kansas All-Star Selection... Averaged 6 points, 5 rebounds, 4 assists... Played for coach Bill Nienstedt.







BARTON

## **#25 Taylor Mayes**





Height: 6'1"
Year: SO

Hometown: Hutchinson, KSHigh School: HutchinsonPosition: Forward

High School:

Averaged 10 points and 8 rebounds per game...Named All-Ark Valley Division 1 Honorable Mention... selected to Central Kansas All Star Team.

#### Freshman Season:

Played in all 30 games...Averaged 4.9 points, 3.4 rebounds...FG 49.5%, FT 64.2%...Scored career high 13 points Nov. 10, 2012 vs Nebraska College of Agriculture...Scored in double-figures three times...Career high nine rebounds Feb. 6, 2012 at Dodge City CC.





## #34 Ciera Lampe



Height: 5'9" Year: FR

Hometown: Dodge City, KS
High School: Dodge City
Position: Guard

High School:

All Western Athletic Conference... Selected to Central Kansas All-Star Game... Averaged 9 points and 5 rebounds...Played for coach Kelley Snodrass.

"Ciera comes from a very successful program at Dodge City High School. I know that she was very well coached by Coach (Justin) Briggs and now a coach I have a lot of respect for in Kelley Snodgrass. Ciera is a hard-nosed and versatile player who we will count on to stretch the floor from the 3-pt line. The fact that she can play multiple positions will help us quite a bit going forward as she transitions to more of a perimeter-oriented style of play."





#### **Individual Records**

#### **SCORING**

Most Poin	nts Scored - Game		
42	Wendy Okeson	v Cloud	02/26/00
39	Wendy Okeson	at Dodge	02/06/99
38	Kristine Silaraja	v Fort Smith	03/22/08
38	Allison Stucky	v Cowley	03/06/93
37	Kristen Crosby	at Garden	02/25/98
Most Poin	its Scored - Seaso	on	
792	Wendy Okeson	20.8 per game	1999-00
623	Shawna Waters	17.3	1984-85
607	Kristen Crosby	19.6	1997-98
604	Shelia Hubert	19.5	1983-84
Most Poin	nts Scored - Caree	r	
1343	Wendy Okeson	19.5 per game	1998-00
1157	Shawna Waters	16.5	1984-86
1106	Shelia Hubert	17.3	1982-84
1034	Shirlence Archer	15.9	1995-97
1016	Kristen Crosby	15.9	1996-98



#### Wendy Okeson

Barton's All-Time Leading Scorer and 2006 Hall of Fame Member

#### **MISCELLANEOUS STATISTICS**

Most Ass	sists - Game		
15	Emily Stucky	v Colby	02/14/98
14	Katashia Witcher	v Pratt	02/21/96
14	Amy Bullock	v Moberly	11/14/86
13	Katashia Witcher	v Cloud	01/08/97
12	Dena McMullen	v Pratt	01/26/00
Most Ass	sists - Season		
237	Amy Bullock	8.2 per game	1986-87
227	Emily Stucky	7.3	1997-98
226	Valerie Harrison	5.9	1989-90
214	Amy Bullock	6.3	1985-86
210	Katashia Witcher	6.4	1996-97
Most Ass	sists - Career		
451	Amy Bullock	7.2 per game	1985-87
398	Emily Stucky	6.4	1997-99
379	Amy Bullock	5.9	1987-89
324	Katashia Witcher	5.6	1995-97
316	Valerie Harrison	4.5	1988-90
Most Blo	cks - Game		
9	Annie Kassongo	at Butler	01/16/10
8	Netayna Jackson	at Colby	02/23/11
8	Annie Kassongo	v Penn Valley	11/21/09
8	Annie Kassongo	v Pac West	11/12/09
8	Shelia Hubert	v Cloud	03/04/83
8	Beth Lebsack	v Butler	01/19/82
Most Blo	cks - Season		
133	Annie Kassongo	4.4 per game	2009-10
119	Inga Muciniece	3.1	2007-08
94	Shelia Hubert	2.8	1982-83
87	Shelia Hubert	2.8	1983-84
Most Blo	cks - Career		
183	Inga Muciniece	2.7 per game	2006-08
181	Shelia Hubert	2.8	1982-84

Į	US SIA	ATISTICS		
	Most Stea	ls - Game		
	11	Corey Norman	v KCK	12/06/92
	11	Shelia Hubert	v Butler	02/25/83
	11	LaDonna Johnson	v Johnson	12/04/82
	Most Stea	ls - Season		
	161	LaDonna Johnson	4.9 per game	1982-83
	Most Stea	ls - Career		
	250	Shawna Waters	3.6 per game	1984-86
	242	Corey Norman	3.8	1992-94
	Most Foul	s - Game		
	5	Numerous Times		
	Most Foul	s - Season		
	111	Sandy Hoge	3.1 per game	1991-92
	111	Angie Williams	3.6	1989-90
	109	Patty Johnson	3.2	1993-94
	106	Shawna Waters	3.1	1985-86
	103	Dionne Harris	3.2	2010-11
	Most Foul	s - Career		
	211	Shawna Waters	3.0 per game	1984-86
	Most Turn	overs - Game		
	13	Tammy Lund	v Colby	12/07/78
•	12	Katashia Witcher	v Cloud	02/05/97
	12	Stephanie Schaffer	v Cowley	12/02/94
	Most Turn	overs - Season		
	178	Raven Ward	5.9 per game	2009-10
	167	Valerie Harrison	4.4	1989-90
	Most Turn	overs - Career		
	284	Valerie Harrison	4.0 per game	1988-90
	/			

#### REBOUNDING

M	ost Rebour	nds - Game		
	24	Beth Lebsack	v Garden	01/30/82
	24	Chris Garner	v Butler	01/30/79
	22	Inga Muciniece	v Three Rivers	12/08/06
	20	Akia Harmon	v Dodge	02/28/04
	20	Wendy Okeson	v Central Ariz	03/18/00
	OFFENSIVI	E		
	14	Shelia Hubert	v Howard	11/10/83
	DEFENSIVI	E		
	17	Shelia Hubert	v Seward	03/02/84
	16	Shirley Archer	v Butler	01/31/96
М	ost Rebour	nds - Season		
	453	Inga Muciniece	11.9 per game	2007-08
	367	Wendy Okeson	9.7	1999-00
	356	Beth Lebsack	11.5	1981-82
	337	Sheila Hubert	11.2	1983-84
	311	Shirlence Archer	9.7	1995-96
	OFFENSIVI	E		
	172	Inga Muciniece	4.5	2007-08
	163	Wendy Okeson	4.3	1999-00
	DEFENSIV	E		
	281	Inga Muciniece	7.4	2007-08
	239	Beth Lebsack	7.7	1981-82
M	ost Reboui	nds - Career		
	754	Inga Muciniece	11.1 per game	2006-08
	632	Shelia Hubert	9.9	1982-84
	626	Wendy Okeson	9.0	1998-00
	596	Beth Lebsack	9.3	1980-82
	542	Shirlence Archer	8.3	1995-97



#### **Inga Muciniece**

Barton's All-Time Leading Rebounder & Shot Blocker

#### **Individual Records**

			_
CHAAT		Eiald	Caala
SHOOT	IIVG -	rieiu	Guais

Most FG	Attempts - Game			Most FG	Made - Game			Highest FG	% - Game		
32	Shawna Waters	v Moberly	12/13/85	16	Wendy Okeson	v Cloud	02/26/00	12-12	Shawna Stephens	v Pratt	01/27/99
31	Shelia Hubert	v Butler	02/25/83	15	Wendy Okeson	at Dodge	02/06/99	11-12	Sunshine Uli	v Brown Mackie	11/18/05
30	Wendy Okeson	v Cloud	02/26/00	15	Kristen Crosby	at Garden	02/25/98	Highest FG	% - Season		
Most FG	Attempts - Season			15	Kirsten Crosby	v Cloud	02/04/98	(Min 150 att		Made-Att	
581	Wendy Okeson	15.3 per game	1999-00	15	Shawna Waters	v Moberly	12/13/85	.615	<b>,</b>	104-169	1998-99
574	Shawna Waters	15.9	1984-85	15	Shelia Hubert	v Butler	02/25/83	.602	Sandy Hope	153-254	1992-93
543	Kristen Crosby	17.5	1997-98	15	Sharon Steimel	v Pratt	02/21/78	.600	Debbie Johnson	222-370	1988-89
529	Shelia Hubert	17.1	1983-84	Most FG	Made - Season			Highest FG	% - Caroor		
Most FG	Attempts - Career			290	Wendy Okeson	7.6 per game	1999-00	(Min 300 att		Made-Att	
1049	Shawn Waters	14.9 per game	1984-86	278	Shawna Waters	7.7	1984-85	.599	Shawna Stephens		1998-00
1009	Wendy Okeson	14.6	1998-00	256	Kristen Crobsy	8.3	1997-98	.576	Debbie Johnson	348-604	1987-89
				252	Shelia Hubert	8.1	1983-84				
				Most FG	Made - Career						
				524	Shawna Waters	7.5 per game	1984-86				

1999-00

Wendy Okeson 7.3

#### SHOOTING - Free Throws

3		7111 <b>4</b> G - 11E	e intow	3								
Мо	st FT A	ttempts - Game			Most FT N	lade - Game			Highest F	T % - Game (Min 1	0 att)	
	20	Gosia Czarnecka	v Coffeyville	03/12/01	16	Gosia Czarnecka	v Coffeyville	03/12/01	11-11	Wendy Okeson	v Three Rivers	11/14/98
	17	Katashia Witcher	v No Okla	12/08/95	14	Andrea Barber	at Cowley	11/14/06	11-11	Tami Cornelsen	v Hutchinson	02/07/96
$\neg$	16	Ashton Bruner	at Seward	01/05/13	14	Katashia Witcher	v No Okla	12/08/95	10-10	Alisha Fanshier	v Garden	02/10/11
	16	Andrea Barber	at Cowley	11/14/06	13	Gabi Troszka	at Cowley	11/09/98	10-10	LaToya Jackson	v Seward	01/15/07
	16	KG Hellen	v Garden	01/07/06	13	Katashia Witcher	v Seward	02/12/97	10-10	Nicole Eitzmann	v No. Okla	12/09/93
Mo	st FT A	ttempts - Season			Most ET N	lade - Season			10-10	Allison Stucky	v Butler	02/24/93
1110		•	F 4	4000.00			4.0	1000.00	Highest F	T % - Season		
	206	Wendy Okeson	5.4 per game	1999-00	153	Wendy Okeson	4.0 per game	1999-00	•			
	196	Katashia Witcher	5.9	1996-97	147	Nicole Eitzmann	4.5	1994-95	(Min 75 at	it)	Made-Att	
	195	Nicole Etizmann	6.1	1994-95	128	Katashia Witcher	3.8	1996-97	.825	Alisha Fanshier	91-109	2009-10
	174	Netayna Jackson	5.4	2010-11	115	Allison Stucky	3.6	1992-93	.824	Andrea Barber	75-91	2006-07
	168	Kindra Garst	4.6	1991-92	112	Kindra Garst	3.1	1991-92	.808	Kristine Silaraja	84-104	2008-09
Мо	st FT A	ttempts - Career			Most FT N	lade - Career			Highest F	T % - Career		
	354	Katashia Witcher	6.1 per game	1995-97	253	Wendy Okeson	3.7 per game	1998-00	(Min 150 at	tt)	Made-Att	
						,			.807	Alisha Fanshier	176-218	2009-11
	344	Wendy Okeson	5.0	1998-00	221	Katasha Witcher	3.8	1995-97			151-192	2007-09
	274	Nicole Eitzmann	4.2	1993-95	209	Nicole Eitzmann	3.2	1993-95	.786	Kristine Silaraja		
	266	Sandy Hoge	3.9	1991-93	181	Sandy Hoge	2.7	1991-93	.775	Andrea Barber	117-151	2005-07
	260	Shelia Hubert	4.1	1982-84	180	Allison Stucky	2.6	1991-93				

SHOO	TING - 3-pt	Field Go	als								
Most 3-FG	Attempts - Game			Most 3-	FG Made - Game			Highest 3-F	G % - Game		
13	Sonja Swopes	v Indy	03/08/94	8	Kristine Silaraja	v Fort Smith	03/22/08	(Min 5 at			
13	Corey Norman	v Indy	12/04/93	8	lpek Turkyilmaz	v Butler	02/06/08	6-7	Courtney Sturdivant	v Dodge	01/10/09
12	lpek Turkyilmaz	v Highland	12/01/06	7	Alisha Fanshier	v Colby	01/26/11	(Without a		<b>.</b>	
12	Shirlence Archer	J	02/05/97	7	Victoria Carlile	v Lincoln Land	11/25/05	4-4	LaToya Jackson	v Colby	02/28/07
				Most 3-	FG Made - Season			Highest 3-F	G % - Season		
12	Sonja Swopes	v Seward	03/06/94	93	lpek Turkyilmaz	2.4 per game	2007-08	(Min 75 at	t)	Made-Att	
M42 FO	A44			81	Sonja Swopes	2.3	1993-94	.426	Kristine Silaraja	58-136	2008-09
	Attempts - Season			78	lpek Turkvilmaz	2.5	2006-07	.420	Jessica Halsig	60-143	2007-08
237	lpek Turkyilmaz	6.0 per game	2007-08	77	Corey Norman	2.3	1993-94	.419	lpek Turkyilmaz	78-186	2006-07
227	Sonja Swopes	6.7	1993-94	Most 3.	FG Made - Career			.418	LaToya Jackson	64-153	2006-07
202	Corey Norman	6.1	1993-94	171	lpek Turkyilmaz	2.5 per game	2006-08	.413	Kristine Silaraja	69-167	2007-08
186	lpek Turkyilmaz	6.2	2006-07	127	Kristine Silaraja	1.8	2007-09	Highest 3-F	G % - Career		
179	Janique Williams	4.7	1999-00	94	Victoria Carlile	1.4	2004-06	(Min 150 at	t)	Made-Att	
173	Janique Williams	7.7	1333-00	93	Alisha Fanshier	1.7	2009-11	.419	Kristine Silaraja	127-303	2007-09
Most 3-FG	Attempts - Career			90	Jessica Halsig	1.3	2006-08	.404	lpek Turkyilmaz	171-423	2006-08
423	lpek Turkyilmaz	6.2 per game	2006-08		\						
316	Victoria Carlile	4.8	2004-06							T <sub>A</sub>	

'13-14 Barton Basketball - Pg. 51

Kristine Silaraja Alisha Fanshier

Jessica Halsig

303

4.3

4.9

2007-09

2009-11

2006-08

#### **Team Records - Game**

#### SHOOTING - Field Goals

Most FG At	tempts - Game	
107	v Air Force Prep	11/19/99
105	v Dodge	11/28/97
104	v Concordia	11/13/98
102	v Garden	02/07/83
Most FG Ma	ade - Game	
55	v Air Force Prep	11/19/99
53	v Butler	02/25/83
52	v Tabor JV	11/04/06
51	v Southwest Christian	01/01/00
Highest FG	% - Game	
.658	v Redlands (27-49)	12/03/81
.640	v Kansas Wesleyan JV (48-75)	11/18/06
.617	v Colby (37-60)	01/20/97

#### SHOOTING - Free Throws

Most FT Attempts - Game

49 v Three Rivers

	47	v Butler	01/17/11
	46	v Neosho	11/26/00
	46	v Northern Oklahoma	12/08/95
	46	v Hutchinson	01/21/80
lost I	FT Ma	de - Game	
	37	v Three Rivers	11/14/98
- 1	33	v Butler	03/04/90
1	33	v Northern Oklahoma	12/08/95
	32	v Otero	11/20/99
ighe	st FT	% - Game (Min 10 att)	
12-	-12	v Dodge City	01/25/06
11-	-11	v Dodge City	02/06/91

#### SHOOTING - 3-Pt Field Goals

Most 3-FG Attempts - Game

	•		
	37	v Lincoln Land	11/03/07
	34	v Eastern Oklahoma	11/09/07
	34	v Highland	12/01/06
	32	v Cloud	02/26/00
	31	v Pratt	01/03/07
Most 3-I	FG Ma	ide - Game	
	20	v Butler	02/20/08
	16	v Eastern Oklahoma	11/09/07
	16	v Pratt	01/03/07
	15	at Pratt	01/02/08
	15	at Cloud	02/10/07
Highest	3-FG	% - Game	
•	n 20 at		
•	.64	•	02/20/08
	.57	7 at Pratt (15-26)	01/02/08
	.53	8 v Fort Smith (14-26)	03/22/08
	.53	6 at Cloud (15-28)	02/10/07
(Mi	n 10 at	t)	
	.68	4 v Bethel JV (13-19)	11/05/08
	.64	5 v Butler (20-31)	02/20/08
	.64	3 at Pratt (9-14)	02/27/10
	.57	7 at Pratt (15-26)	01/02/08
(With	nout a r	,	
	5-	5 v Colby	02/01/92

11/19/99

02/25/83

#### REBOUNDING

ost Rebo	unds - (	Game	
	83	v Snead State	03/19/92
	76	v Hill	11/12/99
	71	v Brown Mackie	11/18/05
	69	v Fort Scott	01/04/86
	69	v Highland	11/13/00
OFFE	NSIVE		
	40	v Hill	11/12/99
	39	v Snead State	03/19/92
DEFE	NSIVE		
	44	v Snead State	03/19/92

v Butler

#### **Ipek Turkyilmaz**

02/22/86

Barton's All-Time Leading 3-pt Field Goal Shooter



#### **SCORING**

Most Points Scored - Game 130 v Air Force Prep

128 v Butler

11/14/98

	120	v Dullei	02/23/03
	124	v Tabor JV	11/04/06
	123	v Southeast (Neb) at Cloud	01/04/91
	Largest Ma	rgin Victory - Game	
	89	v Seward (108-19)	02/12/83
	89	v Tabor JV (124-35)	11/04/06
	86	v Air Force Prep (130-44)	11/19/99
	82	v Lincoln School Commerce (100-18)	11/02/02
	81	v Neosho (104-23)	03/05/08
	81	v Marathon County (108-27)	11/22/07
	Fewest Poi	nts Allowed - Game	
	18	v Lincoln School Commerce	11/03/02
	18	v Lincoln School Commerce	11/02/02
	19	v Seward	02/12/83
	19	v St. John's	01/21/78
	Fewest Poi	nts Scored - Game	
	25	at Hutchinson	01/22/03
	32	at Butler	01/18/03
	35	at Cowley	11/23/10
	37	v Cloud	12/22/78
	37	v Pratt	01/20/79
7	Most Points	s Allowed - Game	
	113	at Seward	01/12/02
	110	v Northeastern Oklahoma	11/09/01
	99	at Colby	01/12/04
	96	at Garden	01/11/03
	95	at Odessa	11/10/84
			WA .

#### **MISCELLANEOUS STATISTICS**

Most Assists - Game			Most Fouls - Game		
37	v Air Force Prep	11/19/99	35	v Colby	02/02/87
36	v Pratt	01/30/88	34	v Vincennes	12/31/99
Most Blocks - Game			Most Turnovers - Game		
15	v Pac West	11/12/09	45	v Northeastern Okla	11/09/01
14	v Indy	11/19/05	42	at Cowley	11/23/10
14	v Allen	12/06/03	40	v Clarendon	11/06/82
14	v Bethany JV	01/04/99	38	v Cowley	12/02/94
14	v Hutchinson	02/11/87	38	v Cloud	01/04/94
14	v Johnson	12/03/84		\	
Most Stea	ils - Game				

01/15/83

11/19/99

'13-14 Barton Basketball - Pg. 52

45 v Garden City

42 v Air Force Prep

#### Team Records - Season

#### **SCORING**

Most Points Scored - Season					
3312	87.2 per game	1999-00			
2081	81.1	1989-90			
2833	78.7	1991-92			
2654	78.1	1993-94			
2574	80.4	1990-91			
Fewest Poir	its Allowed - Sea	ason			
56.0	1847 Total Pts	1996-97			
56.6	1811	1992-93			
Most Points Allowed - Season					
69.8	2094 Total Pts	2001-02			
68.5	2193	1994-95			
65.7	2365	1991-92			
Most Points Allowed - Season					
69.8	2094 Total Pts	2001-02			
68.5	2193	1994-95			
65.7	2365	1991-92			

#### REBOUNDING

Most Reb	ounds -	Season	
	1733	45.6 per game	2007-08
	1731	48.0	1991-92
	1721	45.3	1999-00
	1607	47.3	1985-86
OFF	ENSIVE		
	769	20.2 per game	1999-00
	711	19.8	1991-92
	667	20.2	1982-83
DEF	ENSIVE		
	1122	29.5 per game	2007-08
	1020	28.3	1991-92
	969	28.5	1985-86
	952	25.1	1999-00

#### MISCELLANEOUS

Most Assists - Seas	son	
760 733 724	3 21.6	1999-00 1985-86 2007-08
Most Blocks - Seas	on	
222 199		1985-86 2009-10
Most Steals - Seaso	on	
799 737		1982-83 1999-00
Most Fouls - Seaso	n	
837	7 23.2 per game	1991-92
Most Wins in a Sea	son	
34	34-4 .895	2007-08
34	34-4 .895	1999-00
	34-4 .895	1989-90
	31-3 .912	1985-86
29	29-2 .935	1998-99
Highest Winning %	Season	
.935	29-2	1998-99
.912	31-3	1985-86
.900	-	2006-07
.895		2007-08
.895		1999-00
.895	34-4	1989-90
Fewest Wins in a S	eason	
	10-21 .323	2001-02
	11-20 .355	2002-03
	11-13 .458	1978-79
14	14-18 .452	2003-04
Lowest Winning %	Season	
	10-21	2001-02
.355	11-20	2002-03
.452	14-18	2003-04
Longest Winning S	treak	

#### Kristine Silaraja

Barton's All-Time Leading 3-pt Field Goal % Shooter



#### SHOOTING - Field Goals

Most FG Attempts - Season					
2930	77.1 per game	1999-00			
2665	80.8	1982-83			
Most FG Made - Season					
1234	37.4 per game	1982-83			
1203	31.7	1999-00			
Highest FG % - Season	Made-Att				
.479	1170-2444	1985-86			
.472	990-2098	1986-87			
.471	1025-2174	1988-89			

SHOOTING - Free Throws

27.9 per game

18.0 per game

26.3

29.4

16.9

19.2

Made-Att

399-570

207-296

581-860

520-772

511-759

1999-00 1991-92

1994-95

1999-00

1991-92

1994-95

2006-07

1993-94

1989-90

1992-93

2000-01

1060

998

940

683

642

617

.700

.699 .676

.674 .673

Most FT Attempts - Season

Most FT Made - Season

Highest FT % - Season

#### SHOOTING - 3-pt Field Goals

•						
Most 3-FG Attempts - Season						
830	21.	8 per game	2007-08	3		
740	) 19.	5	1999-00	)		
667	7 22.	2	2006-07	7		
Most 3-FG Made - Seas	on					
304	8.1	per game	2007-08	3		
242	2 8.1		2006-07	7		
223	5.9		1999-00	)		
180	5.6		2008-09	)		
179	5.3		1993-94	1		
Highest 3-FG % - Seas	on i	Made-Att				
.3	376 ′	180-479	2008-09	9		
.3	366	304-830	2007-0	8		
.3	363 2	242-667	2006-0	7		
\ .3	343 ′	112-327	1989-9	0		
\ .3	340 ′	179-526	1993-94	4		

#### (over 2 seasons) Longest Losing Streak

Perfe

32 games

27 games

6 games	12/12/03 - 01/12/04			
6 games	10/09/02 - 01/23/02			
6 games	12/06/78 - 01/12/79			
ct Home Seasons				
19-0	1985-86			
17-0	1983-84			

11/7/89 - 3/20/90

1/17/07 - 1/05/08

17-0 1983-84 16-0 2007-08 16-0 1988-89 15-0 1998-99 15-0 1993-94 15-0 1988-89 13-0 1980-81 13-0 1996-97

Perfect Road Seasons

10-0 2006-0

#### **Coaching Records**

**Most Wins** 

#### YEAR-BY-YEAR RECORDS

YEAR-BY-YEAR RECORDS				
YEAR	RECORD	COACH		
2012-13	13-17	Carter Kruger	13-17	
Totals	13-17	Carter Kruger	.433	
2011-12	18-13	Darin Spence	18-13	
Totals	18-13	Darin Spence	.581	
2010 11				
2010-11	21-11	Keith Ferguson	35-27	
2009-10 <b>Totals</b>	14-16 <b>35-27</b>	Keith Ferguson  Keith Ferguson	14-16 . <b>565</b>	
iolais	35-27	Keitii Ferguson	.505	
2008-09	25-7	Jill Barclay	25-7	
Totals	25-7	Jill Barclay	.781	
2007-08	34-4	Chance Lindley	34-4	
Totals	34-4	Chance Lindley	.895	
0000.07	07.0		77.04	
2006-07	27-3	Lane Lord	77-21	
2005-06 2004-05	28-6 22-12	Lane Lord Lane Lord	50-18 22-12	
Totals	77-21	Lane Lord	.786	
Totals	11-21	Lane Loru	.700	
2003-04	14-17	Don Kayser	55-70	
2002-03	11-20	Don Kayser	41-53	
2001-02	10-21	Don Kayser	30-33	
2000-01	21-12	Don Kayser	22-12	
Totals	56-70	Don Kayser	.440	
4000.00	24.4	Tanadahaan	70.00	
1999-00 1998-99	34-4 29-2	Tony Hobson Tony Hobson	78-22 44-18	
1996-99	15-16	Tony Hobson	15-16	
Totals	78-22	Tony Hobson	.780	
Totals	10 22	Tony Hobson	.,,,,,	
1996-97	28-5	Charles Mancil	50-15	
1995-96	22-10	Charles Mancil	22-10	
Totals	50-15	<b>Charles Mancil</b>	.769	
		4		
1994-95	22-10	Jerry McCarty	322-76	
1993-94	29-5	Jerry McCarty	300-66	
1992-93 1991-92	26-6 27-9	Jerry McCarty Jerry McCarty	271-61 245-55	
1990-91	26-6	Jerry McCarty	218-46	
1989-90	34-4	Jerry McCarty	192-40	
1988-89	29-4	Jerry McCarty	158-36	
1987-88	22-9	Jerry McCarty	129-32	
1986-87	24-5	Jerry McCarty	107-23	
1985-86	31-3	Jerry McCarty	83-18	
1984-85	27-9	Jerry McCarty	52-15	
1983-84	25-6	Jerry McCarty	25-6	
Totals	322-76	Jerry McCarty	.809	
1982-83	29-4	Don Calvert	102-23	
1981-82	2 <del>3-4</del> 24-7	Don Calvert	73-19	
1980-81	28-6	Don Calvert	49-12	
1979-80	21-6	Don Calvert	21-6	
Totals		Don Calvert	.816	
1978-79	11-13	Ted Gardner	11-13	
Totals	11-13	Ted Gardner	.458	
1977-78	13 E	Gordon Porna	13-6	
Totala	13-6	Gordon Berry	13-0	

#### **COACHING LEADERS**

322	Jerry McCarty	1983-95					
102	Don Calvert	1979-83					
78	Tony Hobson	1997-00					
77	Lane Lord	2004-07					
lighest Wir	lighest Winning Percentage						
.895	Chance Lindley (34-4)	2007-08					
.816	Don Calvert (102-23)	1979-83					
.809	Jerry McCarty (322-76)	1983-96					
.786	Lane Lord (77-21)	2006-07					
.781	Jill Barclay (25-7)	2008-09					
.780	Tony Hobson (78-22)	1997-00					
Number of years							

1983-95

1979-83

2000-04

2004-07

1997-00

#### 3 Lane Lord 3 Tony Hobson

Most Region VI Championships
6 Jerry McCarty

Jerry McCarty

Don Calvert

Don Kayser

Chance Lindley
 Tony Hobson
 Don Calvert

#### Most Jayhawk West Championships

- Jerry McCartyDon Calvert
- 1 Lane Lord
- 1 Chance Lindley
- 1 Jill Barclay
- 1 Tony Hobson



#### **Jerry McCarty**

Barton's All-Time Leading Coach 2000 Hall of Fame member

#### **MISCELLANEOUS**

All-Time Barton Record 821-297 .734

#### JAYHAWK CONFERENCE CHAMPIONSHIPS

2009	2008	1999	1994	1992
1991	1990	1989	1988	1987
1986	1985	1984	1983	1982
1981				

#### **REGION VI CHAMPIONSHIPS**

2008	2000	1992	1990
1988	1986	1985	1984
1981			

### NJCAA NATIONAL TOURNAMENT PLACINGS

2008	34-4	Chance Lindley	4th Place
2000	34-4	Tony Hobson	5th Place
1992	27-9	Jerry McCarty	Top 10
1990	34-4	Jerry McCarty	4th Place
1988	22-9	Jerry McCarty	Did not place
1986	31-3	Jerry McCarty	Did not place
1985	27-9	Jerry McCarty	8th Place
1984	25-6	Jerry McCarty	Did not place
1981	28-6	Don Calvert	4th Place



Tony Hobson and the Lady Cougars after capturing the 2000 Region VI Championship

'13-14 Barton Basketball - Pg. 54

Gordon Berry

.684

**Totals** 

13-6

### AFFILIATIONS

#### KANSAS JAYHAWK COMMUNITY COLLEGE CONFERENCE - www.kjccc.org



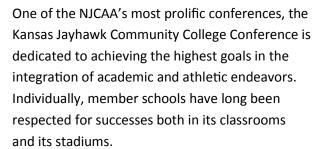






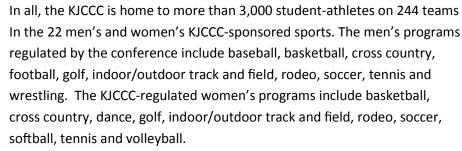








The KJCCC has always been known as a powerhouse in community college athletics and has seen numerous national championship teams and players in its illustrious history.





















#### NATIONAL JUNIOR COLLEGE ATHLETIC ASSOCIATION - www.njcaa.org

The NJCAA serves as the national governing body for two-year college athletics in the United States and is the nation's second-largest national intercollegiate sports organization (second to the NCAA). Each year nearly 60,000 student-athletes from 525 member colleges compete in 28 different sports.



 $^{**}$  Barton competes in Division I of the NJCAA in all sports  $^{**}$ 







#### **Cloud County Community College**

#### 2014 Meetings

**Jan. 18** 5:30/7:30 at Concordia **Feb. 8** 5:30/7:30pm at Barton

Mascot: Thunderbird Colors: Black & Gold Location: Concordia, KS Enrollment: 2,323

Home Arena: Bryant Gymnasium President: Dr. Danette Toone Athletic Director: Matt Bechard Athletic Secretary: Ann Lowell Sports Information: Ann Lowell Athletic Trainer: Steve Schroeder

Phone: (785) 243-9330 Email: alowell@cloud.edu Web Site: www.cloud.edu

Web Streaming: www.ihigh.com/cloudtbirds

Radio: 88.3FM KVCO



#### LADY COUGARS vs CLOUD

Overall Record: 33-27 Average Score: 71-66 Home Record: 19-9 Away Record: 11-15

Neutral: 4-3

**2012-13 Record:** 21-11 Overall 10-6 Conf (T-4th)

Final Ranking: Unranked Returning Players: 3

**Head Coach:** 

Brett Erkenbrack (25th Season 557-220)

**Assistant Coaches:** Brady Jasper

#### **COUGARS vs CLOUD**

Overall Record: 48-18 Average Score: 85-77 Home Record: 26-4 Away Record: 20-13

Neutral: 2-1

**2012-13 Record:** 15-17 Overall 5-11 Conf (T-6th)

Final Ranking: Unranked Returning Players: 4

**Head Coach:** 

Chad Eshbaugh (4th Season 59-37)

**Assistant Coaches:** 

Lance Carter, Garrett Farha,

and Spencer Farha

#### **Colby Community College**

#### 2014 Meetings

**Jan. 26** 2:00/4:00pm at Colby **Feb. 15** 5:30/7:30pm at Barton

Mascot: Trojan Colors: Blue & White Location: Colby, KS Enrollment: 1,311

Home Arena: Colby Community Building

**President:** Dr. Steve Vacik **Athletic Director:** Ryan Sturdy

**Sports Information:** Debbie Schwanke

**Athletic Trainer:** Kipp Nelson **Phone:** (785) 460-4691

Email: ryan.sturdy@colbycc.edu Web Site: www.colbycc.edu

Web Streaming:

http://openspaces.ezstream.com/

Radio: 91.9FM



#### LADY COUGARS vs COLBY

Overall Record: 51-8 Average Score: 77-59 Home Record: 24-4 Away Record: 25-3

Neutral: 2-1

**2012-13 Record:** 7-24 Overall 1-15 Conf (9th)

Final Ranking: Unranked Returning Players: 0

**Head Coach:** 

Antowin Edwards (1st Season)

**Assistant Coaches:** Kenneth Michaud

#### **COUGARS vs COLBY**

Overall Record: 43-8 Average Score: 85-69 Home Record: 26-1 Away Record: 27-7 Neutral: 0-0

**2012-13 Record:** 12-19 Overall 3-13 Conf (T-8th)

5-13 COIII (1-011

Final Ranking: Unranked Returning Players: 5 Head Coach:

Rusty Grafel (2nd Season 12-19)

**Assistant Coaches:** Egan Grafel, Jeff Dolan, and Kevin Jolley

#### **Dodge City Community College**

#### 2014 Meetings

Jan. 15 5:30/7:30 at Barton Feb. 5 5:30/7:30 at Dodge City

Mascot: Conquistador Colors: Purple & Gold Location: Dodge City, KS Enrollment: 1,785

Civic Center and/or United Wireless Arena

President: Dr. Don Woodburn Athletic Director: Casey Malek Asst. Athl. Director: Stephanie Slaven **Sports Information:** Mandy Pankratz

**Athletic Trainers:** 

**Home Arena:** 

Brian Harvey (Head) and Ashley Podschun (Asst)

**Phone:** (620) 227-9258 **Email:** athletics@dc3.edu Web Site: www.dc3.edu

Web Streaming: www.ihigh.com/school26573/

Radio: 1550AM of www.congsports.com



LADY COUGARS vs DODGE

Overall Record: 59-14 Average Score: 75-57 Home Record: 32-3 Away Record: 24-11

Neutral: 3-0

2012-13 Record: 9-22Overall

3-13 Conf (T-7th)

Final Ranking: Unranked **Returning Players:** 5

**Head Coach:** Mark James (1st Season)

**Assistant Coaches:** Crystal Reed

**COUGARS vs DODGE** 

Overall Record: 54-35 **Average Score:** 77-72 Home Record: 31-13 Away Record: 22-21

Neutral: 1-1

2012-13 Record: 14-17 Overall

6-10 Conf (5th)

Final Ranking: Unranked **Returning Players: 2** 

**Head Coach:** 

Kyle Campbell (2nd Season 14-17)

**Assistant Coaches:** 

**Buzzy Caruthers and Tim Sandquist** 

#### Garden City Community College

#### 2014 Meetings

**Feb. 1** 5:30/7:30pm at Garden City Feb. 26 5:30/7:30pm at Barton

Mascot: Broncbuster

Colors: Brown, Gold, & White Location: Garden City, KS

Enrollment: 1,997

Home Arena: Dennis Perryman Athletic Complex

President: Dr. Herbert J. Swender Athletic Director: Ryan Ruda

Asst. Athl. Directors: Colin Lamb and Dan Delgado

Admin. Assistant: Ashley Rutti Sports Information: Dan Delgado

**Athletic Trainers:** 

TJ Horton (Head) and Raechal Wilson (Asst)

Phone: (620) 276-9646

Email: ashley.rutti@gcccks.edu Web Site: www.gcccks.edu

Web Streaming: www.njcaatv.com/gccc

**Audio Streaming:** 

www.westernkansasnews.com/kbuff



LADY COUGARS vs GARDEN

**Overall Record: 54-19 Average Score:** 76-58 Home Record: 27-8 Away Record: 25-10

Neutral: 2-1

2012-13 Record: 29-4 Overall 13-3 Conf (2nd)

Final Ranking: #13 **Returning Players: 1 Head Coach:** 

Nick Salazar (1st Season)

**Assistant Coaches:** Whitney Corley and John Rutherford

COUGARS vs GARDEN

**Overall Record:** 61-31 **Average Score:** 79-75 Home Record: 36-9 Away Record: 23-22

Neutral: 2-0 **2012-13 Record:** 11-20 Overall

3-13 Conf (T-8th)

Final Ranking: Unranked **Returning Players: 2 Head Coach:** 

**Brady Trenkle** 

(1st Season,5th Overall (72-52)

**Assistant Coaches:** 

Duncan Hudson and Cole Dewey

#### **Hutchinson Community College**

Mascot: Dragons Colors: Blue & Red Location: Hutchinson, KS

Enrollment: 6,128

Home Arena: Sports Arena
President: Dr. Ed Berger

Athletic Director: Randy Stange

Asst. Athl. Director: Steven Kappenman
Athletic Secretaries: Carol Pope and Tina Wolak

**Sports Information:** Steve Carpenter

**Athletic Trainers:** 

Terry Winkle (Head) and Ryan Hilty (Asst)

Phone: (620) 665-3593 Email: popec@hutchcc.edu

Web Site: www.bluedragonsports.com

Web Streaming:

www.bluedragonsports.com/broadcast-and-media

Radio Coverage: 102.9FM or

www.hutchinsonscountrystation.com



2014 Meetings

**Jan. 29** 5:30/7:30pm at Barton

**Feb. 22** 5:30/7:30pm at Hutchinson

LADY COUGARS vs HUTCH

Overall Record: 53-26 Average Score: 65-60 Home Record: 27-11 Away Record: 22-14

Neutral: 4-1

**2012-13 Record:** 36-2 Overall 15-1 Conf (1st)

Final Ranking: #3 Returning Players: 4

**Head Coach:** 

John Ontjes (7th Season 186-24)

**Assistant Coaches:** 

Travis Kirk and Siera Michelstetter

**COUGARS vs HUTCH** 

Overall Record: 34-68 Average Score: 74377 Home Record: 22-22 Away Record: 8-37

Neutral: 4-9

**2012-13 Record:** 31-4 Overall 13-3 Conf (2nd)

Final Ranking: #9
Returning Players: 6
Head Coach:

Steve Eck (5th Season 109-24)

**Assistant Coaches:** 

Jay Cyriac and Cortland Carney

#### **Pratt Community College**

#### 2014 Meetings

**Jan. 11** 5:30/7:30pm at Barton **Feb. 12** 6:00/8:00pm at Pratt

Mascot: Beavers

Colors: Royal Blue & White

Location: Pratt, KS Enrollment: 1,541 Home Arena:

Dennis Lesh Sports Arena
President: Dr. Michael Calvert
Athletic Director: Kurt McAfee
Exec. Asst. to A.D.: Kim Cromer

**Athletic Trainers:** 

Jamie Smith (Head) and Phillip Bartlett (Asst)

Phone: (620) 672-2131 Email: kurtm@prattcc.edu Web Site: www.prattcc.edu

Web Streaming:

www.njcaatv.com/prattbeavers **Radio Coverage:** 1290AM or www.themighty1290am.com



**LADY COUGARS vs PRATT** 

Overall Record: 66-5 Average Score: 79-54 Home Record: 33-2 Away Record: 32-3

Neutral: 1-0

**2012-13 Record:** 16-15 Overall 5-11Conf (6th)

Final Ranking: Unranked Returning Players: 5

Head Coach:

Stephanie Thompson (6th Season 58-97)

**Assistant Coaches:** Lejon Wright

**COUGARS vs PRATT** 

Overall Record: 67-26 Average Score: 80-73 Home Record: 36-8 Away Record: 29-15

Neutral: 2-3

**2012-13 Record:** 15-16 Overall 5-11Conf (T-6th)

Final Ranking: Unranked Returning Players: 3

**Head Coach:** 

Jesse Shaw (3rd Season 30-32)

**Assistant Coaches:** 

Mark Mathew and Jeff Cherne

#### **Seward County Community College**

#### 2014 Meetings

**Jan. 22** 5:30/7:30pm at Barton **Feb. 19** 6:00/8:00pm at Liberal

Mascot: Saints

Colors: Green & White Location: Liberal, KS Enrollment: 1,858

**Home Arena:** The Greenhouse **President:** Dr. Duane Dunn

Athletic Director: Galen McSpadden Athletic Secretary: Brandi Jones Asst. A.D./Sports Info: Roy Allen Athletic Trainers: Liz Nosbisch

Phone: (620) 417-1551

Email: brandie.jones@sccc.edu
Web Site: www.sewardsaints.com
Web Streaming: www.sewardsaints.com
Radio Coverage: 107.5FM or 1270AM

www.kscb.net



#### LADY COUGARS vs SEWARD

Overall Record: 45-33 Average Score: 70-66 Home Record: 25-11 Away Record: 16-21

Neutral: 4-1

**2012-13 Record:** 25-8 Overall

14-2 Conf (1st)

Final Ranking: Unranked Returning Players: 3

**Head Coach:** 

Toby Wynn (9th Season 207-57)

**Assistant Coach:** 

Caitlin Demarest and Rachel Barnes

#### **COUGARS vs SEWARD**

Overall Record: 55-36 Average Score: 79-75 Home Record: 30-14 Away Record: 23-21

Neutral: 2-1

**2012-13 Record:** 25-8 Overall 14-2 Conf (1st)

Final Ranking: Unranked Returning Players: 3

**Head Coach:** 

Bryan Zollinger (7th Season (162-46)

17th Overall (326-193)

Assistant Coach: Patrick Nee

#### 2013-2014 KJCCC Basketball Predicted Order of Finish

#### **Women's Division**

Rank	Eastern D-I	'13 Finish	'13 Record
1	Cowley	2nd	16-2, 29-5
2	Butler	3rd West	12-4, 26-7
3	Independence	4th	11-7, 16-15
4	Coffeyville	5th	10-8, 14-18
5	Neosho County	7th	6-12, 10-21
6	Labette	9th	5-13, 12-19
7	Allen	6th	7-11, 14-17
Rank	Western D-I	'13 Finish	'13 Record
1	Hutchinson	1st	15-1, 36-2
2	Seward County	5th	10-6, 20-11
3	Cloud County	4th	10-6, 21-11
4	Barton	7th	3-13, 13-17
5	Pratt	6th	5-11, 16-15
6	Garden City	2nd	13-3, 29-4
7	Colby	9th	1-15, 7-24
8	Dodge City	8th	3-13, 9-22
Rank	Eastern D-II	'13 Finish	'13 Record
1	Johnson County	1st	17-1, 30-2
2	Highland	3rd	13-5, 30-6
3	Kansas City KS	8th	5-13, 10-21
4	Fort Scott	10th	0-18, 4-27



#### **Men's Division**

Rank	Eastern D-I	<b>13</b> Finish	'13 Record
1	Coffeyville	1st	18-0, 32-3
2	Butler	4th West	11-5, 24-8
3	Cowley	2nd	15-3, 21-11
4	Independence	5th	10-8, 17-15
5	Neosho County	8th	5-13, 12-19
6	Labette	4thE	10-8, 16-15
7	Allen	10th	2-16, 6-25
Rank	Western D-I	'13 Finish	'13 Record
1	Hutchinson	2nd	13-3, 31-4
2	Seward County	1st	14-2, 25-8
3	Barton	3rd	12-4, 28-6
4	Cloud County	6th	5-11, 15-17
5	Dodge City	5th	6-10, 14-17
6	Garden City	8th	3-13, 11-20
7	Pratt	7th	5-11, 15-16
8	Colby	9th	3-13, 12-19
Rank	Eastern D-II	'13 Finish	'13 Record
1	Highland	6th	8-10, 16-15
2	Johnson County	9th	5-13, 10-21
3	Fort Scott	7th	7-11, 14-18
4	Kansas City KS	3rd	10-8, 16-16

\*Butler Community College will be competing in the Eastern Division for the 2013-14 basketball season

### '12-13 in Review

### **Season comes to an end for Lady Cougars** in Region VI playoffs

The Barton women's basketball team had its 2012-13 season come to an end in Independence falling 69-59 to Independence Community College in the first round of the Region VI playoffs. With the loss the Jayhawk West's seventh seed Lady Cougars concluded the season at 13-17 while the Jayhawk East's second seed Pirates improved to 16-14 and advanced to the quarterfinals.

Sophomore Blair Bloomfield led Barton in scoring and rebounding with fourteen points and eight rebounds as she concluded her Lady Cougar career scoring in double figures for the tenth time in her last twelve games. Freshman Ashton Bruner scored thirteen points to go along with six rebounds while sophomore Erin Copeland finished her Barton career with twelve points to reach double figures for the fifteenth time in the last eighteen games.

#### **KJCCC All-Conference Team:**

Erin Copeland (SO) - Honorable Mention

#### 2012-13 KJCCC Men's Basketball Academic Standings

/ loudonno otan	umge
College	<u>GPA</u>
BARTON	2.96
Hutchinson	2.94
Garden City	2.93
Butler	2.92
Cloud County	2.89
Allen	2.86
Coffeyville	2.84
Neosho County	2.77
Cowley	2.74
Dodge City	2.73
Kansas City	2.72
Colby	2.60
Pratt	2.58
Independence	2.57
Johnson County	2.51
Fort Scott	2.45
Seward County	2.40
Labette	2.16
Highland	2.02



Not only did the Cougars enjoy a great season on the court, Barton also excelled off the court winning the KJCCC Academic Championship with a 2.96 team GPA.



### Run through the region ends for Cougars in championship game

Some games in sports a team performs in an unbeatable manner while the other team's efforts seem futile in comparison. The Region VI Championship was one of those games as the No. 24 Barton men's basketball team ran across a hot No. 9 Hutchinson Community College team falling 74-57 at Park City's Hartman Arena on March 9, 2013.

The Cougars finished the regular season third in the Jayhawk Conference at 12-4 in the conference and 25-5 overall. The road to the championship game began with an easy 93-61 home first round game over Allen Community College then the Cougars erased a 14-point second half deficit to knock off the Jayhawk East second-seeded Cowley College Tigers 75-68 on the Tigers' home floor. Barton advanced to Wichita's Hartman Arena later in the week and eliminated the Jayhawk West champions Seward County Community College 70-64.

The Cougars got behind early in the championship game against Hutchinson the next evening and never recovered to conclude the '12-13 season at 28-6. The 31-3 Blue Dragons advanced to represent Region VI for the first time since 1997 in the 2013 NJCAA Division I Tournament.

#### **Region VI Playoff Results:**

1st Round: Won 93-61 vs Allen CC Quarterfinal: Won 75-68 at Cowley Semifinal: Won 70-64 vs Seward County Championship: Lost 74-57 vs #9 Hutchinson

#### **All-Conference and All-Region VI Team:**

Algie Key (SO) - 1st Team Andell Cumberbatch (SO) - 1st Team Turon Parker (SO) - Honorable Mention

#### **Final KJCCC Western Division Standings**

	W	L	W	L	Avg	Avg
Seward County	14	2	25	8	72.8	62.8
# 9 Hutchinson	13	3	31	4	80.8	68.7
#24 Barton	12	4	28	6	78.6	64.6
Butler	11	5	24	8	73.1	63.4
Dodge City	6	10	14	17	67.1	68.6
Cloud County	5	11	15	17	68.3	67.7
Pratt	5	11	15	16	65.5	66.6
Garden City	3	13	11	20	64.2	67.7
Colby	3	13	12	19	69.2	70

\*Final NJCAA Division I ranking (3-05-13)





## 2013-14 Women's Schedule

	•		=- =-		
DATE	OPPONENT / EVENT	LOCATION	TIME	Barton	Opponent
Nov 1-2	Highland Hotel / Pizza Hut Classic	Barton			
Nov 1	Arizona Western College		5:30pm		
Nov 2	McCook Community College		5:30pm		
Nov 6	McPherson College JV	Barton	5:30pm		
Nov 8-9	Brown Mackie Classic	Salina, KS			
Nov 8	St. Mary's JV		1:00pm		
Nov 9	Kansas Wesleyan JV		1:00pm		
Nov 13	Hesston College	Hesston, KS	6:00pm		
Nov 15-16	NCCC Hoops Classic	Chanute, KS			
Nov 15	Allen County CC		12:30pm		
Nov 16	Neosho County CC		5:30pm		
Nov 26	Tabor College JV	Barton	5:30pm		
Nov 29-30	Best Western / Booster Club Classic	Barton			
Nov 29	Neosho County CC		5:30pm		
Nov 30	Independence CC		5:30pm		
Dec 4	Butler CC	El Dorado, KS	6:00pm		
Dec 6-7	North Central Missouri College Classic	Trenton, MO			
Dec 6	North Central Missouri College		7:30pm		
Dec 7	Ancilla College		12:00pm		
Dec 9	Hesston College	Barton	5:30pm		
Jan 4	Cowley College	Arkansas City, KS	5:30pm		
Jan 11	Pratt CC	Barton	5:30pm		
Jan 15	Dodge City CC	Barton	5:30pm		=
Jan 18	Cloud County CC	Concordia, KS	5:30pm		
Jan 22	Seward County CC	Barton	5:30pm		
Jan 26	Colby CC	Colby, KS	2:00pm		
Jan 29	Hutchinson CC	Barton	5:30pm		
Feb 1	Garden City CC	Garden City, KS	5:30pm		
Feb 5	Dodge City CC	Dodge City, KS	5:30pm		
Feb 8	Cloud County CC	Barton	5:30pm		
Feb 12	Pratt CC	Pratt, KS	6:00pm		
Feb 15	Colby CC	Barton	5:30pm		
Feb 19	Seward County CC	Liberal, KS	6:00pm		
Feb 22	Hutchinson CC	Hutchinson, KS	5:30pm		
Feb 26	Garden City CC	Barton	5:30pm		
Mar 1	Region VI Playoffs (1st Rd)	TBA	TBA		
Mar 5-8	Region VI Playoffs	Wichita, KS	TBA		V. ——
Mar 17-22	NJCAA Div I National Tournament	Salina, KS	TBA		



### 2013-14 Men's Schedule

DATE	OPPONENT / EVENT	LOCATION	TIME	Barton	Opponent
Nov 1-2	Highland Hotel / Pizza Hut Classic	Barton			
Nov 1	v Fort Scott CC		7:30pm		
Nov 2	v Raleigh's Finest Prep Academy		7:30pm		
Nov 5	Sterling College JV	Barton	7:00pm		
Nov 8-9	Coffeyville Classic	Coffeyville, KS			
Nov 8	v Allen County CC		5:00pm		
Nov 9	v Coffeyville CC		7:00pm		
Nov 13	Hesston College	Hesston, KS	8:00pm		
Nov 15-16	Salina Classic	Salina, KS			
Nov 15	v Northwest Ks Technical College		3:00pm		
Nov 16	v Southeast Nebraska CC		1:00pm		
Nov 22-23	Indian Hills Classic	Ottumwa, IA			
Nov 22	Indian Hills CC		7:00pm		
Nov 23	Marshalltown CC		4:30pm		
Nov 26	McPherson College JV	Barton	7:30pm		
Nov 29-30	Best Western / Booster Club Classic	Barton			
Nov 29	v Neosho County CC		7:30pm		
Nov 30	v Independence CC		7:30pm		
Dec 9	Hesston College	Barton	7:30pm		
Jan 4	Brown Mackie College	Salina, KS	2:00pm		
Jan 11	Pratt CC	Barton	7:30pm		
Jan 15	Dodge City CC	Barton	7:30pm		
Jan 18	Cloud County CC	Concordia, KS	7:30pm		
Jan 22	Seward County CC	Barton	7:30pm		
Jan 26	Colby CC	Colby, KS	4:00pm		
Jan 29	Hutchinson CC	Barton	7:30pm		
Feb 1	Garden City CC	Garden City, KS	7:30pm		
Feb 5	Dodge City CC	Dodge City, KS	7:30pm		
Feb 8	Cloud County CC	Barton	7:30pm		
Feb 12	Pratt CC	Pratt, KS	8:00pm		
Feb 15	Colby CC	Barton	7:30pm		
Feb 19	Seward County CC	Liberal, KS	8:00pm		
Feb 22	Hutchinson CC	Hutchinson, KS	7:30pm		
Feb 26	Garden City CC	Barton	7:30pm		

# 2013-2014 Cougar Basketball

www.BartonSports.com