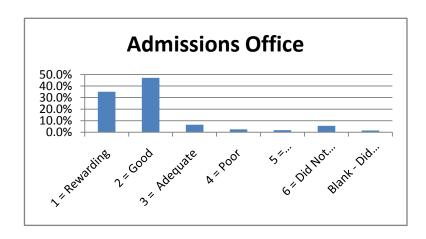
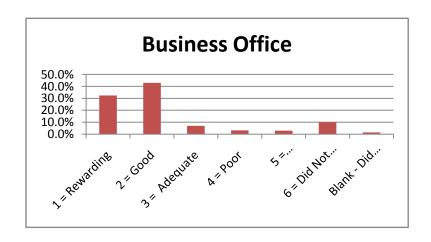
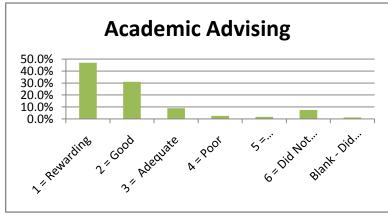
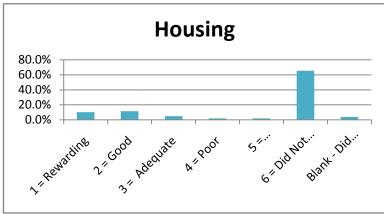
## **SPRING 2009**

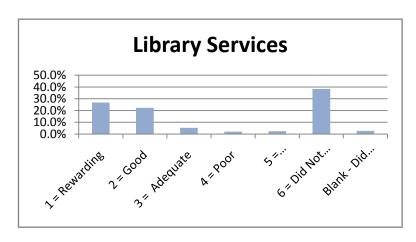
						6 = Did Not	Blank - Did Not	
	1 = Rewarding	2 = Good	3 = Adequate	4 = Poor	5 = Disappo	Use Service	Answer	
Admissions Office	35.1%	47.1%	6.5%	2.5%	1.8%	5.5%	1.5%	100.0%
Business Office	32.3%	42.9%	7.0%	3.3%	3.0%	10.0%	1.5%	100.0%
Academic Advising	46.9%	31.1%	9.0%	2.5%	1.8%	7.5%	1.3%	100.0%
Financial Aid Office	30.1%	25.8%	8.5%	3.8%	3.8%	25.8%	2.3%	100.0%
Housing	10.3%	11.5%	5.0%	2.0%	2.0%	65.4%	3.8%	100.0%
Food Service	6.8%	13.0%	10.3%	5.0%	6.5%	54.4%	4.0%	100.0%
Library Services	26.8%	22.3%	5.3%	2.0%	2.5%	38.3%	2.8%	100.0%
Bookstore	30.3%	28.1%	9.0%	4.8%	2.3%	22.6%	3.0%	100.0%
Tutoring	20.6%	11.3%	5.5%	1.0%	2.5%	55.6%	3.5%	100.0%
Grounds/Maintenance	18.8%	28.1%	8.0%	3.0%	1.5%	37.3%	3.3%	100.0%
Health Services	16.5%	0.0%	6.0%	1.0%	1.8%	56.6%	18.0%	100.0%
Registrar - Enrollment Services	37.8%	39.6%	8.5%	2.8%	1.8%	7.8%	1.8%	100.0%
Career Planning & Placement	20.8%	21.8%	7.3%	1.8%	2.3%	43.4%	2.8%	100.0%
Computer Lab Services	32.3%	22.1%	6.8%	1.3%	1.3%	33.6%	2.8%	100.0%
Testing	28.8%	32.6%	10.8%	1.5%	3.3%	20.6%	2.5%	100.0%
Security & Safety	29.6%	27.3%	10.3%	1.0%	2.3%	27.3%	2.3%	100.0%
Student Activities	25.3%	21.1%	4.8%	1.5%	0.8%	43.4%	3.3%	100.0%

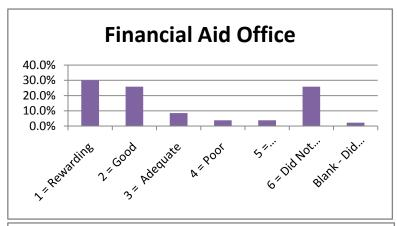


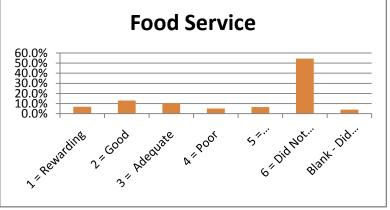


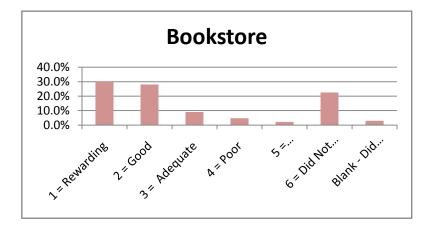


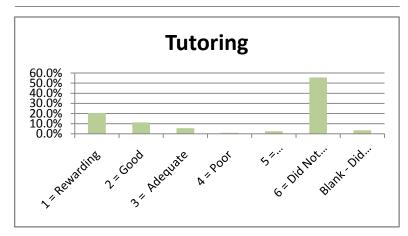


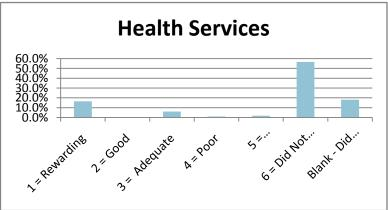


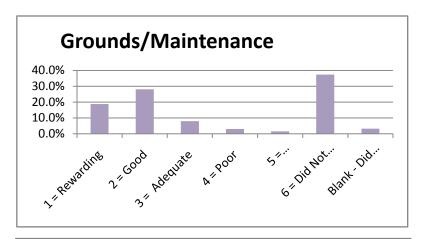


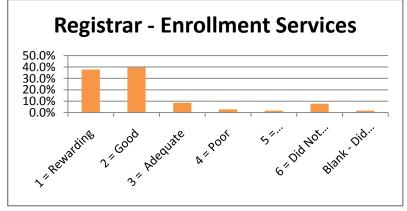












	399 1 = Rewarding	2 = Good	3 = Adequa	4 = Poor	5 = Disappo	5 = Did Not	Blank - Did N	ot Answer
Admissions Office	140	188	26	10	7	22	6	
Business Office	129	171	28	13	12	40	6	
Academic Advising	187	124	36	10	7	30	5	
Financial Aid Office	120	103	34	15	15	103	9	
Housing	41	46	20	8	8	261	15	
Food Service	27	52	41	20	26	217	16	
Library Services	107	89	21	8	10	153	11	
Bookstore	121	112	36	19	9	90	12	
Tutoring	82	45	22	4	10	222	14	
Grounds/Maintenance	75	112	32	12	6	149	13	
Health Services	66	0	24	4	7	226	72	
Registrar - Enrollment Service	s 151	158	34	11	7	31	7	
Career Planning & Placement	83	87	29	7	9	173	11	
Computer Lab Services	129	88	27	5	5	134	11	
Testing	115	130	43	6	13	82	10	
Security & Safety	118	109	41	4	9	109	9	
Student Activities	101	84	19	6	3	173	13	

