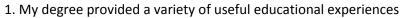
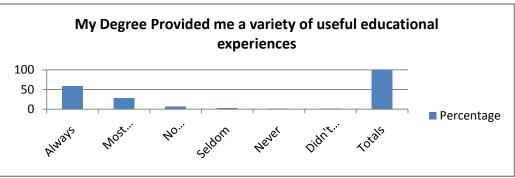
Spring 2010 Graduation Survey Instruction Services

Based on your educational experience at Barton, please rate the veracity of the followin statements based on the following scale:



	Percentage
Always	59
Most of the Time	29
No Opinion/Not Applicable	7
Seldom	3
Never	1
Didn't Answer	1
Totals	100




2. My degree will allow me to fulfill my educational goals.

Always	Percentages 70	My degree will allow me to fulfill my educational goals
Most of the Time	22	100
No Opinion/Not Applicable	3	50
Seldom	2	50
Never	2	0 - Percentages
Didn't Answer	1	No other and
Totals	100	AWAYS NOTON. NO. Seldon Never Didn't. Totals

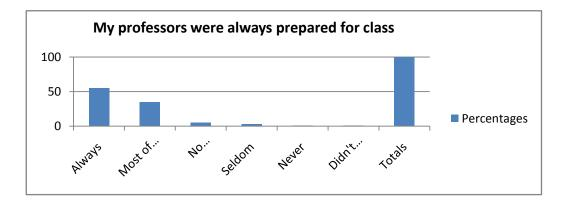
3. I enjoyed the courses I took.

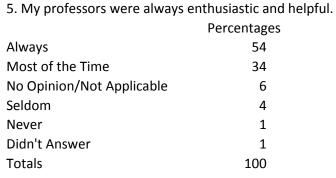
	Percentages
Always	48
Most of the Time	44
No Opinion/Not Applicable	4
Seldom	2
Never	1
Didn't Answer	1
Totals	100

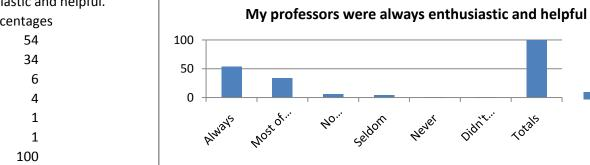


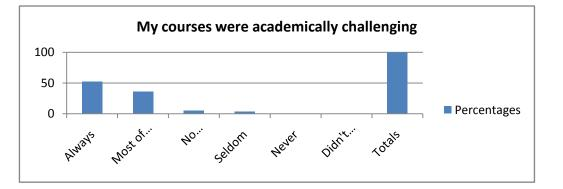
4. My professors were always prepared for class.

	Percentages
Always	55
Most of the Time	35
No Opinion/Not Applicable	5
Seldom	3
Never	1
Didn't Answer	1
Totals	100









Percentages

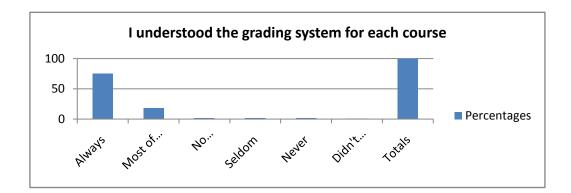
Totals

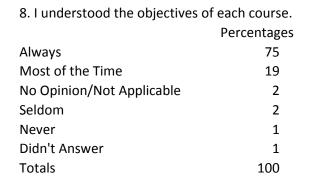
6. My courses were academically challenging.

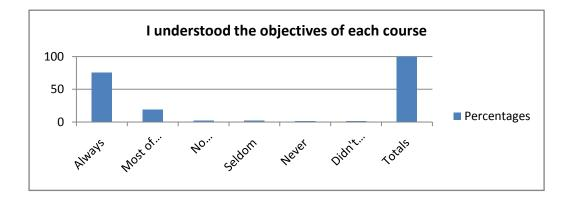
	Percentages
Always	53
Most of the Time	36
No Opinion/Not Applicable	5
Seldom	4
Never	1
Didn't Answer	1
Totals	100

7. I understood the grading system for each course.

	Percentages
Always	75
Most of the Time	18
No Opinion/Not Applicable	2
Seldom	2
Never	2
Didn't Answer	1
Totals	100







9. My courses provided me with learning opportunities that enhanced my critical thinking skills.

	Percentages
Always	66
Most of the Time	26
No Opinion/Not Applicable	3
Seldom	3
Never	1
Didn't Answer	1
Totals	100

