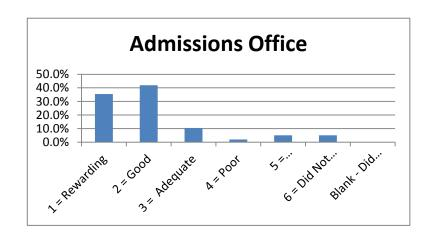
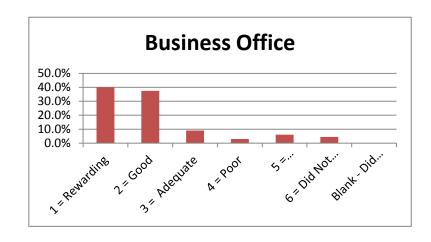
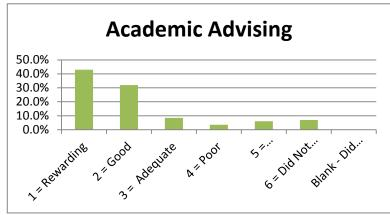
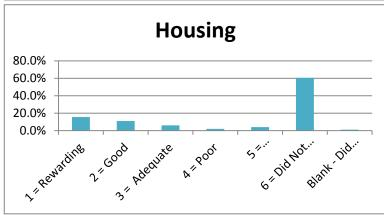
SPRING 2012

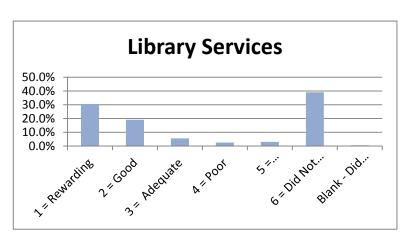
						6 = Did Not	Blank - Did Not	
	1 = Rewarding	2 = Good	3 = Adequate	4 = Poor	5 = Disappo	Use Service	Answer	
Admissions Office	35.5%	42.0%	10.5%	2.0%	5.0%	5.0%	0.0%	100.0%
Business Office	40.0%	37.5%	9.0%	3.0%	6.0%	4.5%	0.0%	100.0%
Academic Advising	43.0%	32.0%	8.5%	3.5%	6.0%	7.0%	0.0%	100.0%
Financial Aid Office	31.5%	26.0%	11.5%	3.5%	5.5%	21.0%	1.0%	100.0%
Housing	15.5%	11.0%	6.0%	2.0%	4.0%	60.5%	1.0%	100.0%
Food Service	13.0%	14.5%	12.5%	3.5%	4.5%	51.5%	0.5%	100.0%
Library Services	30.5%	19.0%	5.5%	2.5%	3.0%	39.0%	0.5%	100.0%
Bookstore	36.5%	27.0%	7.5%	2.5%	5.0%	21.5%	0.0%	100.0%
Tutoring	26.0%	12.0%	5.5%	0.5%	4.5%	50.0%	1.5%	100.0%
Grounds/Maintenance	20.5%	27.0%	9.0%	2.0%	6.0%	35.0%	0.5%	100.0%
Health Services	21.0%	0.0%	4.0%	1.5%	3.5%	55.5%	14.5%	100.0%
Registrar - Enrollment Services	40.5%	35.0%	8.5%	3.5%	5.0%	7.0%	0.5%	100.0%
Career Planning & Placement	21.5%	18.0%	4.0%	1.5%	5.0%	48.5%	1.5%	100.0%
Computer Lab Services	27.5%	22.5%	7.0%	2.0%	5.0%	34.5%	1.5%	100.0%
Testing	29.5%	30.0%	8.0%	2.0%	4.0%	24.5%	2.0%	100.0%
Security & Safety	25.5%	31.0%	7.0%	1.5%	5.0%	29.0%	1.0%	100.0%
Student Activities	22.0%	24.0%	5.5%	2.0%	4.5%	40.5%	1.5%	100.0%

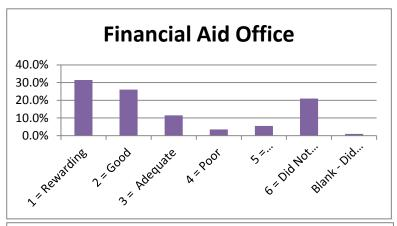


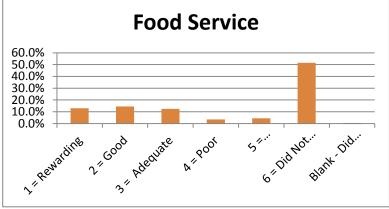


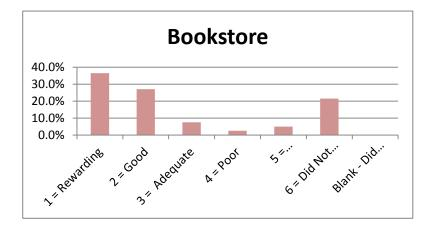


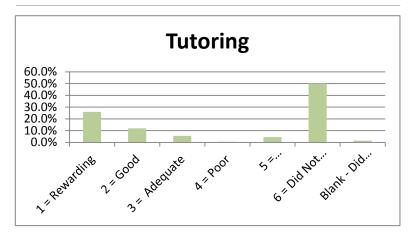


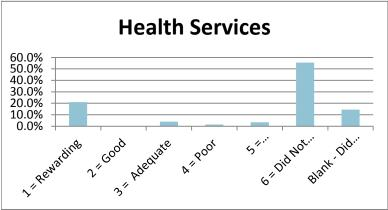


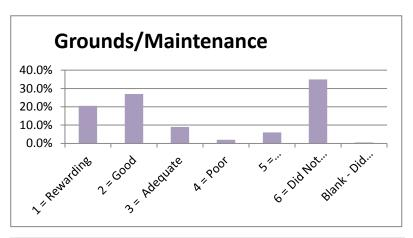


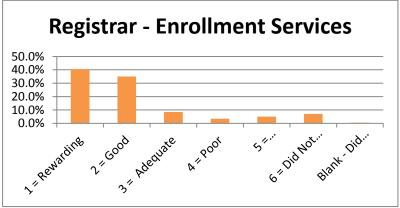












	200 1 = Rewarding 2 =	Good 3 =	Adequate 4 = Po	oor 5 =	Disappc 6 = I	Did Not L Blank	- Did Not Answer
Admissions Office	71	84	21	4	10	10	0
Business Office	80	75	18	6	12	9	0
Academic Advising	86	64	17	7	12	14	0
Financial Aid Office	63	52	23	7	11	42	2
Housing	31	22	12	4	8	121	2
Food Service	26	29	25	7	9	103	1
Library Services	61	38	11	5	6	78	1
Bookstore	73	54	15	5	10	43	0
Tutoring	52	24	11	1	9	100	3
Grounds/Maintenance	41	54	18	4	12	70	1
Health Services	42	0	8	3	7	111	29
Registrar - Enrollment S	ervic 81	70	17	7	10	14	1
Career Planning & Place	emen 43	36	8	3	10	97	3
Computer Lab Services	55	45	14	4	10	69	3
Testing	59	60	16	4	8	49	4
Security & Safety	51	62	14	3	10	58	2
Student Activities	44	48	11	4	9	81	3



