

# Strategic Planning

# February 2024

# **Board of Trustees**











### What Is IPEDS?

The Integrated Postsecondary Education Data System (IPEDS) is a system of survey components that collects data that provide postsecondary education and are eligible to receive Title IV funding across the United States and other U.S. jurisdictions.

> Link to full report: https://nces.ed.gov/ipeds/DFR/2023/ReportHTML.aspx?unitid=154697



### IPEDS DATA FEEDBACK REPORT 2023

### What Is IPEDS?

The Integrated Postsecondary Education Data System (IPEDS) is a system of survey components that collects data from all institutions that provide postsecondary education and are eligible to receive Title IV funding across the United States and other U.S. jurisdictions.

These data are used at the federal and state level for policy analysis and development; at the institutional level for benchmarking and peer analysis; and by students and parents, through the College Navigator (https://nces.ed.gov/collegenavigator/), an online tool to aid in the college search process. Additional information about IPEDS can be found on the website at https://nces.ed.gov/ipeds.

### What Is the Purpose of This Report?

The Data Feedback Report is intended to provide institutions a context for examining the data they submitted to IPEDS. The purpose of this report is to provide institutional executives a useful resource and to help improve the quality and comparability of IPEDS data.

### What Is in This Report?

The figures in this report provide a selection of indicators for your institution to compare with a group of similar institutions. The figures draw from the data collected during the 2022-23 IPEDS collection cycle and are the most recent data available. The inside cover of this report lists your selected comparison group of institutions and the criteria used for their selection. The Methodological Notes at the end of the report describe additional information about these indicators and the pre-selected comparison group.

### Where Can I Do More with IPEDS Data?

Each institution can access previously released Data Feedback Reports from 2005 and customize this 2023 report by using a different comparison group and IPEDS variables of its choosing. To learn how to customize the 2023 report, visit this resource page <u>https://nces.ed.gov/Ipeds/Help/View/2</u>. To download archived reports or customize the current Data Feedback Report, visit the 'Use the Data' portal on the IPEDS website <u>https://nces.ed.gov/ipeds</u> and <u>click on Data Feedback Report</u>.

### Barton County Community College Great Bend, KS



## **OVERVIEW OF IPEDS DATA COLLECTION AND RELEASE CYCLE**

The Integrated Postsecondary Education Data System (IPEDS) consists of 12 interrelated <u>survey components</u> administered annually to all postsecondary institutions that participate in Title IV federal student aid programs. Each collection year is divided into three collection periods: Fall, Winter, and Spring. The table below shows the groupings of survey components for each of the three collection periods.

### **IPEDS SURVEY COMPONENTS BY COLLECTION PERIOD**

| Registration <sup>3</sup>                     | Fall   | Winter   | Spring   |
|---|--|--|--|
|   | (August–October)   | (December–February)  | (December–April)   |
| • Institutional Characteristics Header (IC-H) | <ul> <li>Institutional Characteristics (IC)</li> <li>Completions (C)</li> <li>12-month Enrollment (E12)</li> </ul> | <ul> <li>Student Financial Aid (SFA)</li> <li>Graduation Rates (GR)</li> <li>200% Graduation Rates (GR200)</li> <li>Admissions (ADM)</li> <li>Outcome Measures (OM)</li> </ul> | <ul> <li>Fall Enrollment (EF)</li> <li>Finance (F)</li> <li>Human Resources (HR)</li> <li>Academic Libraries (AL)</li> </ul> |





https://nces.ed.gov/ipeds

### **Survey Components**

Learn more about the individual IPEDS survey components: view training videos, infographics, answers too frequently asked questions, survey forms, and more.

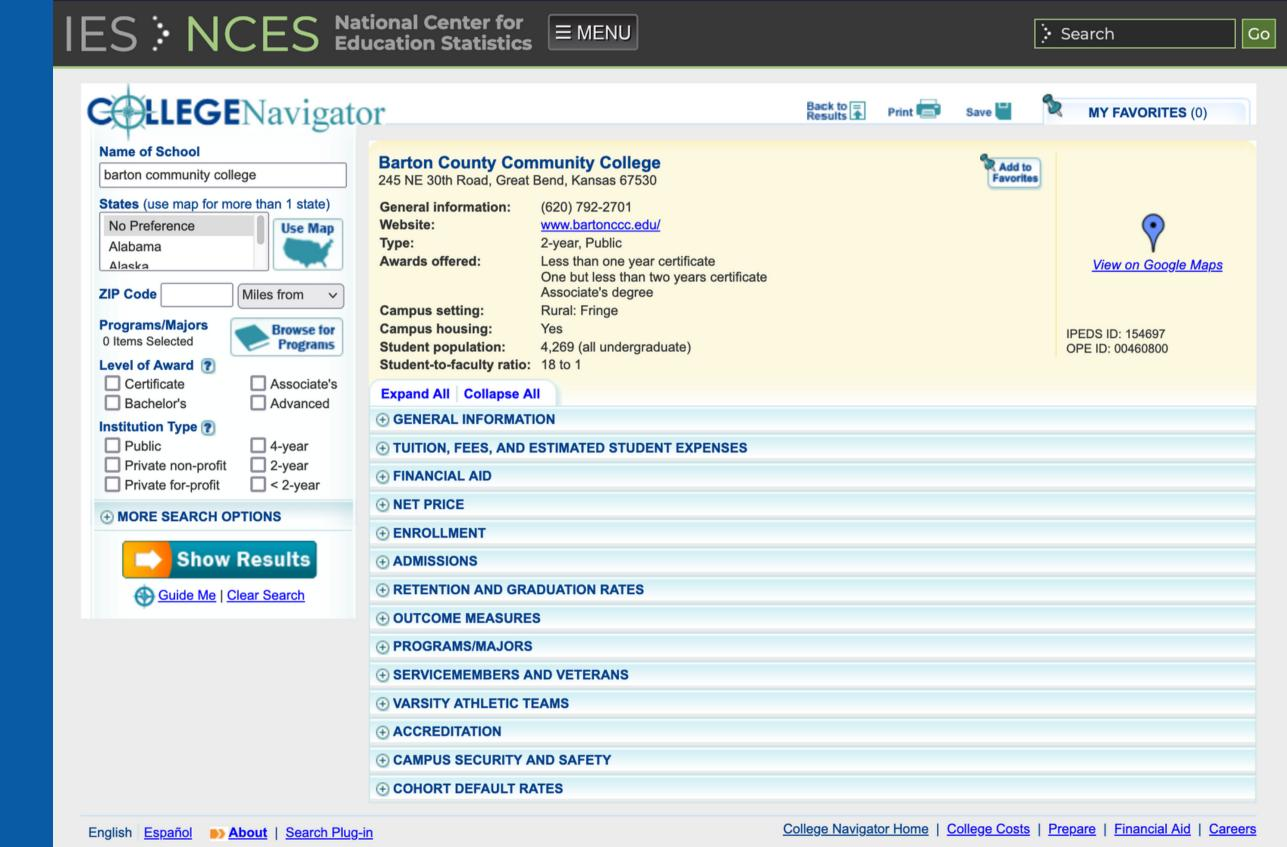
| 12-month Enrollment (E12)     | Academic Libraries (AL)          |                  |
|-------------------------------|----------------------------------|------------------|
| 🔯 Fall                        | Spring                           | 🛞 Wi             |
| Completions (C)               | Fall Enrollment (EF)             | ஸ் Fina          |
| 🔯 Fall                        | Spring                           | 🚺 Sp             |
| Graduation Rates (GR)         | Graduation Rates 200%<br>(GR200) | <u>ඵ/ඉ</u> ූ Hur |
| 🛞 Winter                      | 🛞 Winter                         | Sp               |
| Institutional Characteristics | ്ട്ട് Outcome Measures (OM)      | 🎉 Stu            |
| 😵 Fall                        | 🛞 Winter                         | 🛞 Wi             |

| dmissions (ADM)           |
|---------------------------|
| /inter                    |
| nance (F)                 |
| pring                     |
| uman Resources (HR)       |
| pring                     |
|                           |
| udent Financial Aid (SFA) |
| /inter                    |
|                           |



## **COLLEGE NAVIGATOR**

https://nces.ed.gov/collegenavigator/?g=barton+community+college&s=all&id=154697







# **COMPARISON GROUP**

Comparison group data are included to provide a context for interpreting your institution's indicators. If your institution did not define a custom comparison group for this report by July 15, 2023 NCES selected a comparison group for you. (In this case, the characteristics used to define the comparison group appears below.)

The customized Data Feedback Report function available at <u>https://nces.ed.gov/ipeds/use-the-</u> <u>data/</u> can be used to reproduce the figures in this report using different peer groups.

The custom comparison group chosen by Barton County Community College includes the following 18 institutions:

- Allen County Community College (Iola, KS)
- Butler Community College (El Dorado, KS)
- Cloud County Community College (Concordia, KS)
- Coffeyville Community College (Coffeyville, KS)
- Colby Community College (Colby, KS)
- Cowley County Community College (Arkansas City, KS)
- Dodge City Community College (Dodge City, KS)
- Fort Scott Community College (Fort Scott, KS)
- Garden City Community College (Garden City, KS)

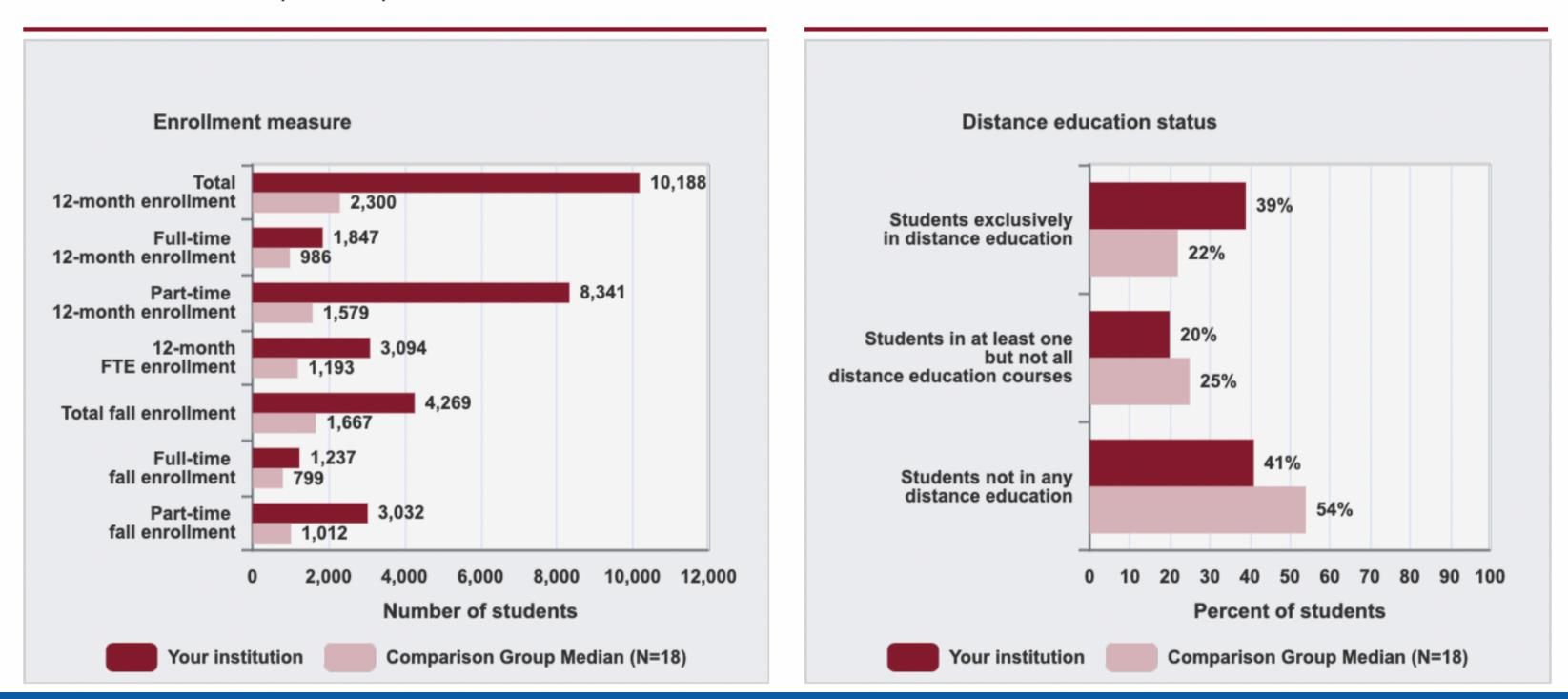
 Highland Community College (Highland, KS) Hutchinson Community College (Hutchinson, KS) • Independence Community College (Independence, KS) • Johnson County Community College (Overland Park, KS) • Kansas City Kansas Community College (Kansas City, KS) • Labette Community College (Parsons, KS) • Neosho County Community College (Chanute, KS) Pratt Community College (Pratt, KS) Seward County Community College (Liberal, KS)



## **EXAMPLE COMPARISONS**

Total 12-month enrollment, full-time and part-time 12-Figure 2. month enrollment, 12-month FTE enrollment (2021-22), and total fall enrollment, full-time and part-time fall enrollment (Fall 2022)

Figure 3.

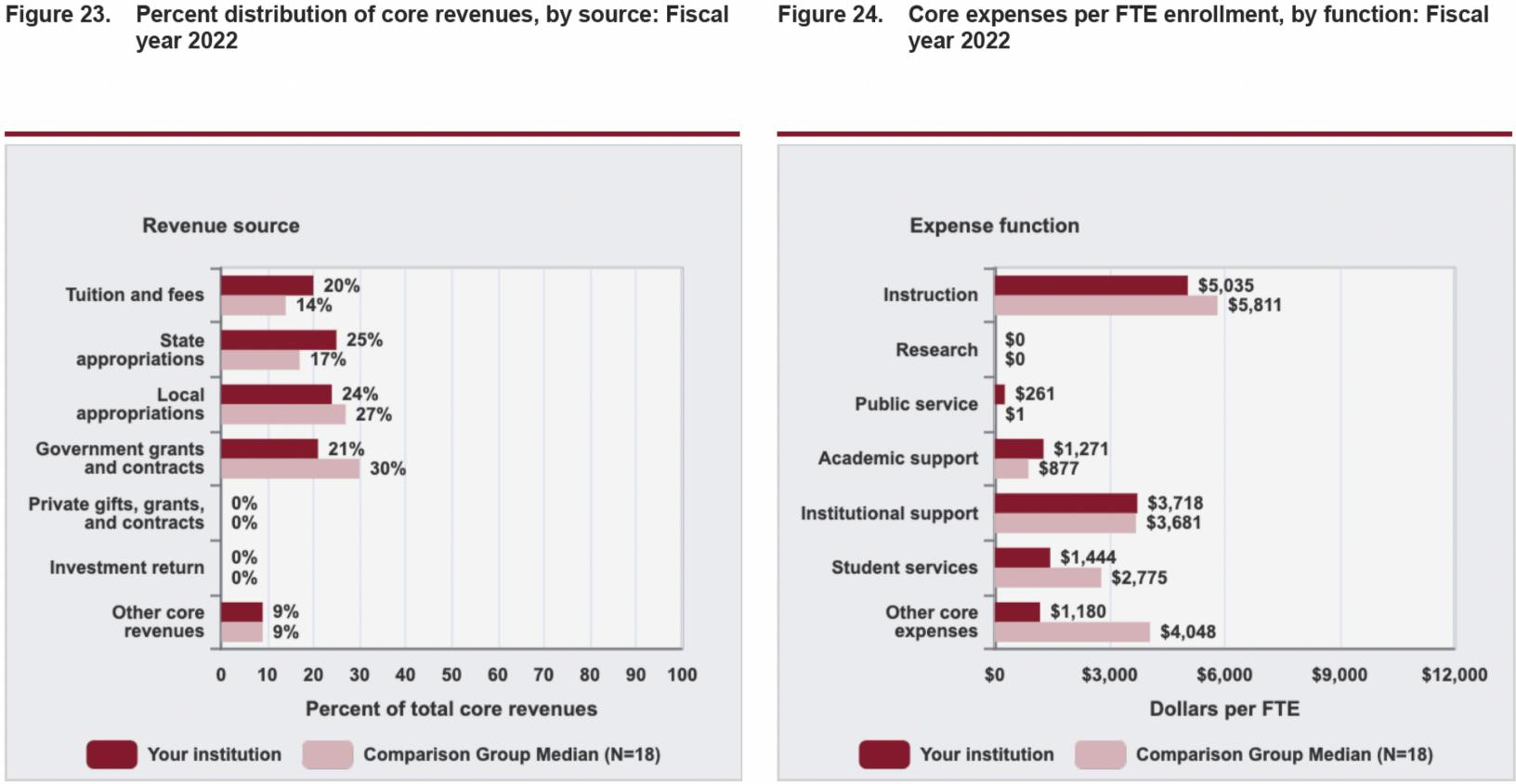


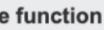


Percent of students enrolled in distance education courses, by distance education status: Fall 2022



### **MORE EXAMPLE COMPARISONS**







# <u>US DEPARTMENT OF</u> EDUCATION AFFORDABILITY

https://collegecost.ed.gov/affordability

| U.S. Department of Education<br>College Affordability and Transparency List   | (LISTS)   |
|---|---|
|   | Choose a Question and Generate Report   |
| Which colleges have   the highest and lowest   tuition and net prices?   Choose Sector   4-year or above, public   Choose Report Type   Highest Tuition     Generate Report | How much do career<br>and vocational<br>programs cost?<br>Select a Program<br>Clear |

| Download archive data from here:                          |
|---|
| Archived College Affordability and Transparency list data |
| 2022 College Affordability and Transparency Data          |
| 2021 College Affordability and Transparency Data          |
| 2020 College Affordability and Transparency Data          |
| 2019 College Affordability and Transparency Data          |
| 2018 College Affordability and Transparency Data          |
| 2017 College Affordability and Transparency Data          |
| 2016 College Affordability and Transparency Data          |
| 2015 College Affordability and Transparency Data          |
| 2014 College Affordability and Transparency Data          |
| 2013 College Affordability and Transparency Data          |
| 2012 College Affordability and Transparency Data          |
| 2011 College Affordability and Transparency Data          |

### **Download Data File**

Download the data file of all Title IV institutions used to generate the 2023 College Affordability and Transparency lists here:

Download 2023 data file



|  | Downloads | Links | Help |
|--|-----------|-------|------|
|  |           |       |      |
|  |           |       |      |
| How fast are co<br>costs going up?       |           |       |      |
|  |           |       |      |
| Choose Sector<br>4-year or above, public | ~         |       |      |
|  |           |       |      |
| Generate Report                          | ñЛ        |       |      |





# Thank You!

# **Questions or Comments?**



